

Annual General Assembly Meetings

For the financial year ended 31st December 2023







Table of Contents

	Annual General Assembly Meetings	
	The Agenda of the Ordinary General Meeting:	5
1	To approve the minutes of the previous meeting held on 26 March, 2023.	6
2	To discuss and approve the Board of Directors' report on the Group's business activities	24
3	To read the Sharia Supervisory Board's report on the Group's business activities	29
4	To read the external auditor's report	32
5	To discuss and approve the consolidated financial statements for the financial year	40
6	To approve the Board of Directors' recommendation to allocate the net profit of 2023	148
7	To approve the Board's remuneration	149
8	To discuss and approve the corporate governance report	150
9	Disclosing and approving any transactions concluded during the ended year	173
10	To release the members of the Board from liability	175
11	To approve the appointment/reappointment of the auditors of the Group	176
12	To approve to buy back group shares (treasury shares)	177
13	Electing the Group's Board of Directors for the next three years	178
14	Any recent issues in accordance with Article (207) of the Commercial Companies Law	199

Annual General Assembly Meetings

To be held on Sunday 17th March, 2024, at 9:30 pm at GFH House, Bahrain Financial Harbour - Sea View to review the following agenda.

If the required legal quorum is not available, a second meeting will be held on Sunday 24th March 2024, or a third meeting, if required, will be held on Sunday 31st March 2024, at the same time.

Agenda of the Ordinary General Meeting:

- 1. To approve the minutes of the previous meeting held on 26 March, 2023.
- 2. To discuss and approve the Board of Directors' report on the Group's business activities for the year ended 31 December 2023.
- 3. To read the Sharia Supervisory Board's report on the Group's business activities for the year ended 31 December 2023.
- 4. To read the external auditor's report on the financial year ended 31 December 2023.
- 5. To discuss and approve the consolidated financial statements for the financial year ended 31 December 2023.
- 6. To approve the Board of Directors' recommendation to allocate the net profit of the year 2023 as follows:
 - To transfer an amount of US\$ 10,522,700 to the statutory reserve.
 - To allocate an amount of US\$ 2,000,000 to charity activities and civil society organizations;
 - To distribute cash dividends of 6.2% of the nominal value of all the ordinary shares, net of treasury shares, of approximately US\$ 61 million, equivalent to US\$ 0.0164, BD 0.0062, UAE dirhams 0.0603 per share;
 - To transfer the remaining amount of approximately \$29,340,300 as retained earnings for next year.

Event	Date
Cum-Dividend Date (Last day of trading with entitlement to dividends)	25 th March 2024
Ex-Dividend Date (First day of trading without entitlement to dividends)	26 th March 2024
Record Date for shares listed on Bahrain Bourse, Dubai Financial Market, and Abu Dhabi Securities Exchange (The day on which all shareholders whose names are on the share register will be entitled to dividends)	27 th March 2024
Record Date for Boursa Kuwait listed shares (The Day on which all shareholders whose names are on the share register will be entitled to dividends)	28 th March 2024
Payment Date (The Day on which the dividends will be paid to the entitled shareholders)	9 th April 2024

- 7. To approve the Board's recommendation to allocate an amount of US\$1.9 million as remuneration for members of the Board of Directors.
- 8. To discuss and approve the corporate governance report for the financial year ended 31 December 2023, and the Group's compliance with all the governance requirements issued by the Central Bank of Bahrain.
- 9. Disclosing and approving any transactions concluded during the ended year with any related parties or major shareholders of the Group, as indicated in Note 24 of the financial statements for the year 2023 and the Board of Directors' Report, pursuant to the provisions of Article (189) of Bahrain's Commercial Companies Law.
- 10. To release the members of the Board from liability in respect of their acts for the financial year ended 31 December 2023.
- 11. To approve the appointment/reappointment of the external auditors of the Group for the year ended 31 December 2024 and authorize the Board of Directors to fix their fees, subject to obtaining the CBB's approval.
- 12. To approve to buy back group shares (treasury shares) not exceeding 10% of the total shares issued for the following purposes, subject to obtaining the CBB's approval:
 - Attracting Strategic shareholders.
 - Maintaining the stability of the group's share price.
 - Staff incentives.
- 13. Electing the Group's Board of Directors for the next three years (2024-2027), consisting of ten seats, subject to the approval of the Central Bank of Bahrain.
- 14. Any recent issues in accordance with Article (207) of the Commercial Companies Law.

Ghazi Al Hajeri

Chairman of the Board of Directors



To approve the minutes of the previous meeting held on 26 March, 2023.



مجموعة جي اف إتش المالية ("المجموعة") محضر اجتماع الجمعية العامة العادية ("الاجتماع") المنعقد في يوم الأحد، 4 رمضان 1444هـ الموافق 26 مارس 2023م في تمام الساعة الحادية عشر صباحاً اجتماع افتراضي عن بُعد من خلال وسائط الإتصال المرئي (تقنية (ZOOM))

افتتح رئيس مجلس الإدارة - رئيس الجلسة - السيد غازي الهاجري الاجتماع بإسم الله عز وجل والصلاة والسلام على رسول الله ومن والاه مرحباً بالسادة المساهمين وشاكراً لهم حرصهم الحضور والمشاركة في الاجتماع. وكذلك رحب رئيس الجلسة بكل من السادة مندهي مصرف البحرين المركزي ومندوب وزارة الصناعة والتجارة ومندوب بورصة البحرين وممثل المدقق الخارجي السادة (KPMG)، كما أعرب رئيس الجلسة عن بالغ شكره لعضو هيئة الرقابة الشرعية الشيخ الدكتور فريد هادي لحضوره الاجتماع. كما ورحب بنائب رئيس مجلس الإدارة السيد إدريس الرفيع.

ومن ثم أشار رئيس الجلسة إلى أن هذا الاجتماع هو الاجتماع "الافتراضي" الثاني لعقد الجمعية العامة العادية، حيث أن النصاب القانوني لم يكتمل في الاجتماع الأول "الافتراضي" والذي كان مقرر عقده بتاريخ 19 مارس 2023م، الأمر الذي استدعى إلى عقد هذا الاجتماع " الافتراضي" الثاني. حيث أعلن السيد الرئيس بأنه تم تعيين شركة كفين تيكنولوجيز (البحرين) لتسجيل الحضور وقد بلغ عدد الأسهم الحاضرة/ المشاركة (أصالة ووكالة) في هذا الاجتماع عدد 1,550,654,861 سهم من إجمالي أسهم رأس مال المجموعة البالغة 3,580,439,678 في هذا الاجتماع عدد الجمعية قدرها 43.31 وهي نسبة تفوق النصاب المطلوب لعقد اجتماع الجمعية العامة العادية. حيث صادق مندوب إدارة شؤون الشركات بوزارة الصناعة والتجارة على ذلك، وأعطى الموافقة على عقد الاجتماع ، ومن ثم أعلن رئيس الجمعية انعقادها.

وبعد أن تم تعيين السيد محمد عبدالله صالح مقرراً للجلسة، شرع الرئيس بمناقشة البنود المدرجة على جدول الأعمال على النحو التلل:

> اجتماع الجمعية العامة العادية 26 مارس 2023م

Page **1** of **16**



المصادقة على محضر اجتماع الجمعية العامة العادية السابق والمنعقد بتاريخ 3 أبريل 2022م

طلب رئيس الجلسة من السادة المساهمين المشاركين في الاجتماع إبداء ملاحظاتهم وتعليقاتهم على المحضر المطروح للمناقشة.

وحيث أنه لم يبد السادة المساهمين أية ملاحظات بشأن محضر الاجتماع السابق، فقد تمت المصادقة على محضر اجتماع الجمعية العامة العادية السابق المؤرخ في 3 أبريل 2022م.

مناقشة تقرير مجلس الإدارة عن أعمال المجموعة للسنة المالية المنتهية في 31 ديسمبر 2022م والمصادقة عليه

طلب رئيس الجلسة من السادة المساهمين المشاركين في الاجتماع إبداء ملاحظاتهم وتعليقاتهم على تقرير مجلس الإدارة عن أعمال المجموعة للسنة المالية المنتهية في 31 ديسمبر 2022م.

حيث أنه لم يبد السادة المساهمين أي اعتراض على التقرير، وافقت الجمعية العامة العادية على تقرير مجلس الإدارة عن أعمال المجموعة للسنة المالية المنتهية في 31 ديسمبر 2022م وصادقت عليه.

الاستماع إلى تقرير هيئة الرقابة الشرعية عن التدقيق في أعمال المجموعة للسنة المالية المنتهية في ديسمبر 2022م

دعى رئيس الجلسة فضيلة الشيخ الدكتور فريد هادي عضو هيئة الرقابة الشرعية وممثلها في الإجتماع لقراءة تقرير هيئة الرقابة المنتهية في 31 ديسمبر 2022م، حيث بدأ فضيلته باسم الله عز وجل والصلاة والسلام على رسول الله ومن والاه ورحب بالسادة المساهمين والحضور ومن ثم قام بقراءة تقرير هيئة الرقابة الشرعية للمجموعة حول الأعمال التشغيلية للفترة المنتهية في 31 ديسمبر 2022م.

من جانبه، تقدم المساهم نزار قرطاس من شركة الرغد والمنار العقارية (المالك لعدد 340,850,061 سهم) ببالغ الشكر والتقدير لمجلس الإدارة والإدارة التنفيذية وهيئة الرقابة الشرعية والمساهمين وممثلي

اجتماع الجمعية العامة العادية

Page 2 of 16

26 مارس 2023م



الجهات الرقابية والحضور مهنئاً الجميع بحلول شهر المبارك ومن ثم أبدى رأيه بشأن مكافآت هيئة الرقاب الشرعية وطلب النظر فيها لكونها في إعتقاده أعلى من مكافآت هيئات الرقابة الشرعية للبنوك الأخرى.

وبعد الانتهاء من تلاوة تقرير هيئة الرقابة الشرعية عن التدقيق في أعمال المجموعة للسنة المالية المنتهية في 31 ديسمبر2022م، تم التصديق عليه من قبل المساهمين الحاضرين.

الاستماع إلى تقرير مراقبي الحسابات الخارجيين عن السنة المالية المنتهية في 31 ديسمبر 2022م

طلب رئيس الجلسة من مندوب مدققي الحسابات (كي في إم جي KPMG) تلاوة تقريرهم عن القوائم المالية للسنة المنتهية في 31 ديسمبر 2022م، حيث قام السيد ماهيش بالاسوبرامانيان بتلاوة التقرير على السادة المساهمين.

وبعد الانتهاء من قراءة تقرير مدققي الحسابات الخارجي عن السنة المالية المنتهية في 31 ديسمبر 2022م فقد تم التصديق عليه من السادة المساهمين المشاركين في الاجتماع.

مناقشة البيانات المالية الموحدة للسنة المالية المنتهية في 31 ديسمبر 2022م والمصادقة عليها

طلب رئيس الجلسة من السادة المساهمين المشاركين في الاجتماع إبداء ملاحظاتهم وتعليقاتهم على البيانات المالية الموحدة للسنة المالية المنتهية في 31 ديسمبر 2022م. حيث بدأ المساهم السيد علي جعفر طريف (المالك لعدد 8,103 سهم) بتقديم جزيل الشكر للسيد رئيس الجلسة وللسادة أعضاء مجلس الإدارة الموقرين والإدارة التنفيذية للمجموعة والسادة المساهمين الكرام وممثلي الجهات الرقابية مهنئاً الجميع بدخول شهر رمضان المبارك وبالنتائج المالية المميزة التي تم تحقيقها في ظل الظروف الصعبة والمتغيرات المتلاحقة في الأسواق ومن ثم أثار مجموعة من الاستفسارات حول الانخفاض في مخصصات قيمة الموجودات، حيث لوحظ بأنه بلغ ما يقارب 3 مليون دولار أمريكي في العام 2022م مقارنة بـ 35 مليون دولار أمريكي في العام الماضي والذي ينظر إليه بأنه أمر إيجلي من ناحية إدارة المخاطر ولكنه في نفس الوقت يخالف توجهات جميع البنوك الأخرى التي رفعت بدورها من المخصصات تحسباً لأي أمر يطرأ في المستقبل. فأجابه السيد هشام الريس، الرئيس التنفيذي للمجموعة، بأن السبب وراء لأي أمر يطرأ في المستقبل. فأجابه السيد هشام الريس، الرئيس التنفيذي للمجموعة، بأن السبب وراء إرتفاع حجم المخصصات في عام 2021م يعود إلى التقييم العادل لبعض الأصول التمويلية في محفظة

اجتماع الجمعية العامة العادية 26 مارس 2023م

Page 3 of 16



المصرف الخليجي التجاري والذي قامت المجموعة بأخذ مخصصات على تلك الأصول. كما نوه بأن تقدير قيمة المخصصات يخضع لمراجعة المدقق الخارجي ومصرف البحرين المركزي الذين إعتبروا حجم المخصصات المعتمدة مناسب.

ثم أشار المساهم على جعفر طريف إلى وجود خطأ مطبعي في النسخة العربية من البيانات المالية والمتعلقة بتكرار رقم الإيضاح رقم 24 مرتين والذي يجب تعديله ليصبح رقمه 23 في الصفحة رقم 62 من البيانات المالية، وبالتالى، وقد تم أخذ الملاحظة بعين الاعتبار.

ولمزيداً من الاطمئنان، تساءل المساهم علي جعفر طريف عما إذا كانت المجموعة لديها إنكشاف مباشر أو غير مباشر على البنوك الأمريكية مثل بنك سيلفرغيت وسيغنتشر وبنك وادي السيليكون والبنوك الأوروبية مثل دويتشه بنك وكريدي سويس، المتأثرة بحالة عن الإستقرار في الأسواق العالمية والاضطرابات التي تسبب بها الانهيار الأخير لبنك وادي السيليكون فلل وسغنتشور الأمريكيين في النظام المصدفي ورداً على استفسار المساهم، ذكر الرئيس التنفيذي بأنه المجموعة قد أصدرت إخطاراً في بورصة البحرين بينت فيه بأن ليس لديها تعرض مباشر للبنوك الثلاثة المذكورة كما ذكر بأن نسبة التعرض الغير مباشرة لبنك وادي السيليكون تعتبر ضئيلة جداً وتقدر بما يقارب 64 ألف دولار أمريكي وتم ضمانها من مباشرة لبنك وادي السيليكون تعتبر ضئيلة جداً وتقدر بما يقارب 64 ألف دولار أمريكي وتم ضمانها من قبل مدير الاستثمار، وأما فيما يتعلق بدويتشه بنك وكريدي سويس، فقد أفاد الرئيس التنفيذي بأن لدى المجموعة اتفاقيات إعادة شراء ("Repo") مع كريدي سويس وكما هو معروف فقد استحوذت يوي اس على كريدي سويس الأمر الذي أضاف له صلابة وتعزيزاً أكبر، وأما فيما يتعلق بدويتشه بنك، فقد أكد الرئيس التنفيذي بعدم تعرض المجموعة له.

كما استفسر المساهم أيضاً عما إذا توجد حدود للمخاطر الائتمانية بين المصرف الخليجي التجاري والمجموعة كونه بنك تابع للمجموعة وعن معدل انكشاف المجموعة على المصرف. حيث أجابه الرئيس التنفيذي السيد هشام الريس بأن المصرف الخليجي التجاري هو مصرف تابع للمجموعة وبياناته المالية موحدة مع بيانات المجموعة، وبالتالي لا ينظر له كاستثمار قائم بذاته وليس له انكشاف عليها وإنما هو من ضمن نطاق عمل المجموعة ويصل حجم المصرف الخليجي التجاري في دفاتر المجموعة إلى حوالي 238 مليون دولار.

> اجتماع الجمعية العامة العادية 26 مارس 2023م

Page 4 of 16



ثم ختم المساهم علي حعفر طريف مداخلته متسائلاً عن السبب وراء عدم إعتماد سياسة توزيع أرباح مكتوبة، حيث يرى بأن ذلك سيشكل حافزاً للاستثماري أسهم المجموعة. كما اقترح على رئيس الجلسة القيام بالبحث عن أفكار إبداعية ومبتكرة لتوزيع الأرباح بحيث يقوم باستحداث آلية جديدة مثل أن يتم توكيل المجموعة لعدم توزيع الأرباح المحققة وإنما تقوم بإعادة شراء أسهم المجموعة أو إصدار مزيداً من الأسهم. كما اقترح آليتين لتوزيع الأرباح، إحداهما، آلية أرباح شراء الأسهم ("Scrip Dividend") كما هو المعمول به في الأسواق الموجودة في المنطقة. وثانيهما، آلية إعادة استثمار الأرباح النقدية، وذلك بهدف تنويع الخيارات المتاحة للمساهمين والإستفادة من الحلول التي توفرها هذه البرنامج. من جانبه، أوضح رئيس الجلسة بوجود سياسة لتوزيع الأرباح بمقدار 70% من الأرباح المحققة والذي تم اعتمادها من قبل المجلس ووافقت عليها الجمعية العامة العادية سابقاً. ثم شكر السيد الرئيس المساهم على طرحة للفكرة على أن يتم دراسة مدى إمكانية تطبيقها وذلك بما لا يتعارض مع القوانين واللوائح المعمول بها للفكرة على أن يتم دراسة مدى إمكانية تطبيقها وذلك بما لا يتعارض مع القوانين واللوائح المعمول بها في الأسواق المدرج بها سهم المجموعة.

أما المساهم عبدالعزيز السند (المالك لعدد 95,155,833 سهم أصالة ووكالة) فاستفسر عن المبرر وراء الزيادة في تكلفة الموظفين مقارنة بالعام الماضي حيث نوه بأن الإفصاحات المتعلقة بربحية المجموعة لا تتناسب كنسبة وتناسب مع الزيادة في تكلفة الموظفين. ورداً على هذا الإستفسار، أوضح الرئيس التنفيذي بأن ذلك بسبب الاستحواذ على العديد من المؤسسات المختصة بإدارة الأصول، وعليه، فإن الزيادة ترجع للى توحيد البيانات المالية لتلك المؤسسات مع البيانات المالية للمجموعة. ولمزيداً من التفصيل، بين الرئيس التفيذي بأن تكلفة موظفي المجموعة لوحدهم قد انخفضت بحوالي 10% مقارنة بالعام الماضي.

وفي سياق رده على إستفسار المساهم على جعفر طريف بشأن البنود المذكورة تحت إيرادات الخدمات المصرفية الاستثمارية، وعن السبب وراء انخفاض الإيرادات المتعلقة بالصفقات وارتفاع الإيرادات المستمدة من الرسوم مقارنة بالعام الماضي، أوضح الرئيس التنفيذي بأنه يعزى ذلك إلى أن الطريقة التي تتبعها المجموعة للحصول على الدخل هو عن طريق توزيع مصادر الدخل على عدد من خطوط العمل المختلفة، ونظراً لأن السوق غير ثابت، فأحياناً تحصل المجموعة على عوائد مرتفعة وأحياناً العكس. ولكن تجدر الإشارة إلى أن المؤسسات المالية تركز أكثر على تحقيق الإيرادات المستمدة من الرسوم مقارنة بتحقيق الإيرادات المتعلقة بالصفقات والتي هي عبارة عن صناديق يتم طرحهافي السوق وتسويقها والتي مرت بتحديات متمثلة في التغيير الذي نتج عن فقدان شهية المستثمرين في الصناديق الأمربكية، وتحول مرت بتحديات متمثلة في التغيير الذي نتج عن فقدان شهية المستثمرين في الصناديق الأمربكية، وتحول

اجتماع الجمعية العامة العادية 26 مارس 2023م

Page 5 of 16

gfh 🔷

أنظارهم إلى الاستثمارات الموجودة في المنطقة، مما أدى إلى الانخفاض في الإيرادات المتعلقة بالصفقات. وأما الارتفاع الذي حصل في الإيرادات المستمدة من الرسوم، فهو ناتج عن مجموعة من التخارجات التي قامت بها المجموعة. وفي الختام، بين الرئيس التنفيذي بأن المجموعة تسعى دائماً إلى تحقيق التوازن والحفاظ على مستويات الربح على مختلف مستويات خطوط العمل.

وبعد الانتهاء من الرد على كافة أسئلة واستفسارات المساهمين والاستماع إلى مداخلاتهم، تم التصديق على البيانات المالية الموحدة للسنة المالية المنتهية في 31 ديسمبر 2022م من قبل الحضور من السادة المساهمين.

- الموافقة على توصية مجلس الإدارة بتخصيص صلى أرباح العام 2022م على النحو التالى:
 - ترحيل مبلغ 9,025,300 دولار أمريكي إلى الاحتياطي القانوني.
 - اعتماد مبلغ 1,000,000 دولار أمريكي لأعمال جي اف اتش الخيرية والمجتمعية.
- توزيع أرباح نقدية عن كافة الأسهم العادية، باستثناء أسهم الخزينة، بنسبة 6% من القيمة الأسمية للسهم أي ما يعادل 0.0159 دولار أمريكي / 0.0060 دينار بحريني / 0.05840 درهم إماراتي.
 - ترحيل المتبقي، أي ما يقارب مبلغ 23,966,615 دولار أمريكي كأرباح مستبقاه للعام القادم.

في البداية، طلب المساهم علي جعفر طريف دراسة ايجاد برنامج لحوافز المساهمين، و الأخذ بعين الاعتبار المقترح الذي طرحه أعلاه بشأن توزيع أرباح شراء الأسهم ("Scrip Dividend") على المساهمين, كما اقترح اتباع برنامج إعادة استثمار الأرباح النقدية والتي يتم فيها إبقاء أرباح المساهم وعدم توزيعها مقابل شراء أسهم المجموعة أو إصدار أسهم جديدة. حيث اوضح ممثلوا المجلس بأن المجموعة طرحت مؤخراً برنامج الولاء الخاص بالمساهمين والذي يهدف لتقديم حزمة من المكافآت والحوافز لفئات المساهمين الاوفياء حسب الشروط، وأن المجموعة تعمل بشكل مستمر على تحسين البرنامج. كما إنه سيتم دراسة المقترحات السابقة وأخذها بعين الإعتبار.

اجتماع الجمعية العامة العادية 26 مارس 2023م

Page 6 of 16



ثم أبدى المساهم نزار قرطاس ملاحظته بشأن المبلغ المخصص لأعمال الخير حيث يرى بأن القيام بأعمال الخير هي مسؤولية كل مساهم بشكل فردي ولا يجب على المجموعة أن تخصص مبلغاً لذلك حفاظاً على صلابة وملائتها المالية، كما أضاف بأنه إن كان لابد من تخصيص مبلغ لهذا الغرض، فإنه يرى تخفيضه إلى النصف. في حين خالفه الرأي كل من المساهم على جعفر طريف والمساهم أحمد عبدالرحمن (المالك لعدد 390,790,643 سهم أصالة ووكالة). حيث علق ممثلوا مجلس الإدارة بأن المبلغ المقترح يتناسب مع مؤسسة بحجم المجموعة. وإن المجموعة تهدف من خلال برامج المسؤولية المجتمعي بين أفراد المجتمع والمجموعة. كما تهدف المجموعة من خلال هذه البرامج لتحقيق التوازن بين الربح المادي وخدمة والمجموعة. كما تهدف المجموعة من خلال هماريع ومنتجات المجموعة من خلال دعم البرامج الخيرية والمجتمعي والعمل المؤسسي. وأكد ممثلوا المجلس بأن والمجتمعية التي توائم بين الرفاه المجتمعي والعمل المؤسسي. وأكد ممثلوا المجلس بأن المجموعة قد نجحت خلال السنوات السابقة من خلال برامج الإستدامة التي تبنتها إلى تحقيق ذلك (كطرح الصكوك الخضراء من قبل شركة إنفراكورب) وغيرها من البرامج والمبادرات، مما إنعكس الضروري الإستمراري دعم هذه البرامج والإستثمار فيها بشكل متواصل، وبالتالي فإن المجلس يقترح الموافقة على المبلغ المقترح دون تغيير.

من جانبه، طلب المساهم عبدالعزيز السند توضيحاً عن أعمال المجموعة الخيرية والمجتمعية، وعن ما إذا توجد رغبة من المجموعة بتبني مشروع خيري معين ليبرز علامتها التجارية، مثلما تقوم به بعض المؤسسات المالية الأخرى. حيث نوه رئيس الجلسة بأن المجموعة تعمل حالياً على مبادرات من هذا النوع وطلب من الرئيس التنفيذي السيد هشام الريس التوضيح. حيث ذكر الرئيس التنفيذي بأن تقييم المؤسسات في الوقت الحاضر لا يعتمد على مدى ربحيتها وإنما ظهرت مفاهيم جديدة تساهم في تعزيز قيمة المؤسسات المالية وهي مدى إلتزامها بمسؤوليتها الاجتماعية وما تقدمه من جهود ومساهمات للمجتمع. كما ذكر بأن المجموعة قد تبرعت لعدة مستشفيات في مملكة البحرين، كما تمت المساهمة في مشاريع سياحية مهمة لمملكة البحرين والتي عادت بالنفع على ربحية المجموعة، حيث أن هذا النوع من المساهمات للمملكة البحرين والتي عادت بالنفع على ربحية المجموعة، حيث أن هذا النوع من المساهمات يستقطب الكثير من المستشمرين الذين يولون اهتماماً بالمبادرات الخيرية والمجتمعية.

اجتماع الجمعية العامة العادية 26 مارس 2023م

Page 7 of 16

gfh 🔷

وبعد التوضيح، تداخل المساهم نزار قرطاس موافقاً لما قاله المساهم عبدالعزيز بأهمية المشاركة في مبادرة بارزة، وبين بأنه لاشك بأن المشاركة في أعمال الخير واجبة ولكن يجب الأخذ بعين الاعتبار مبدأ النسبة والتناسب بين التبرعات والربحية التي ستعزز من الوضع المللي للمجموعة، لذا أشار إلى أهمية أن تكون التبرعات مدروسة لتعود بالنفع على المجموعة والمساهمين.

وبعد المناقشة فقد قررت الجمعية الموافقة على مايلي:

- ترحيل مبلغ 9,025,300 دولار أمريكي إلى الاحتياطي القانوني.
- اعتماد مبلغ 1,000,000 دولار أمريكي لأعمال جي اف اتش الخيرية والمجتمعية.
- توزيع أرباح نقدية عن كافة الأسهم العادية، باستثناء أسهم الخزينة، بنسبة 6% من القيمة الأسمية للسهم أي ما يعادل 0.0159 دولار أمريكي / 0.0060 دينار بحريني / 0.05840 درهم إماراتي.
 - ترحيل المتبقي، أي ما يقارب مبلغ 23,966,615 دولار أمريكي كأرباح مستبقاه للعام القادم.

وقد تم تحديد مواعيد دفع الأرباح للسادة المساهمين على النحو التالي:-

11	الحدث
تداول لاستحقاق الأرباح	آخر يوم آ
تداول لاستحقاق الأرباح، ليتم تقييد اسم المساهم في سجل الأسهم يوم	أخر يوم
ق	الاستحقا
اول السهم بدون استحقاق	تاريخ تدا
تداول بدون استحقاق للأرباح	أول يوم ت
تحقاق للأسهم المدرجة في بورصة البحرين وسوق دي المالي وسوق ابوظبي	يوم الاس
المالية	للأوراق ا
ون المقيد أسمائهم في سجل الأسهم في هذا التاريخ لهم الحق في الحصول على	المساهم
	الأرياح
تحقاق في بورصة الكويت	يوم الاسا
ون المقيد أسمائهم في سجل الأسهم في هذا التاريخ لهم الحق في الحصول على	المساهم
	الأرباح
8	يوم الدفع
ي سيتم فيه توزيع الأرباح على المساهمين المستحقين	ليوم الذو

اجتماع الجمعية العامة العادية

26 مارس 2023م

Page 8 of 16



الموافقة على توصية مجلس الإدارة باعتماد مبلغ 1,200,000 دولار أمريكي كمكافأة لأعضاء مجلس

الإدارة

في البداية إستفسر المساهم علي جعفر طريف عن السبب وراء تغيير مكافآت مجلس الإدارة، حيث قامت المجموعة بالإعلان عن مكافآت أعضاء مجلس الإدارة وبعد فترة من الزمن تم تغييرها، فتسائل عن السبب وراء ذلك. حيث أوضح رئيس الجلسة بأن المجلس قد قام بمراجعة لمقدار قيمة المكافأة المقترحة من خلال دراسة مقدار المكافآت التي تمنحها المؤسسات المالية في البحرين والمنطقة، وإرتأى تخفيض مبلغ المكافأة، لتنسجم مع تطلعات المساهمين الكرام وبما يتناسب مع جهود وإسهامات أعضاء مجلس الإدارة وفي حدود المقدار المسموح به قانوناً.

أما المساهم نزار قرطاس فقد ذكر بأنه لا يقلل من جهود مجلس الإدارة ولكن المكافأة المعمول بها كعلاوة حضور لأعضاء اللجان كبيرة مقارنة بما هو متعارف عليه وبما يتم منحه في البنوك الأخرى في البحرين. واستطرد بالقول بأنه لديه تحفظ على قيمة مكافأة علاوة الحضور وطلب من مجلس الإدارة مراجعة المبالغ.

وبالرد عل ما ورد من استفسارات، بين ممثلوا المجلس بأن رئيس مجلس الإدارة كان شديد الحرص على تخفيض مكافأة أعضاء مجلس الإدارة كمبادرة منه لبيان التزامهم باتجاه المجموعة والمساهمين. كما بين بأن القانون البحريني يسمح بتوزيع مكافآت على أعضاء مجلس الإدارة يصل حتى 10%، كما بين بأن سبق للمساهم نزار أن أثار نفس الملاحظة المتعلقة بأهمية اعتماد النسبة والتناسب ما بين مكافأة أعضاء مجلس الإدارة والربحية، وبالتللي تم أخذ ملاحظته بعين الاعتبار وتم تخفيض مكافأة أعضاء مجلس الإدارة السنة، علماً بأن نسبة الربحية قد ارتفعت مقارنة بالعام الماضي. كما وضح ممثلوا المجلس بأنه جرت العادة على وجود نوعين من المكافآت؛ الأولى، هي علاوة حضور والثانية، هي مكافأة نهاية العام وبحسب دراسة قامت بها المجموعة فقد اتضح بأن المجموعة من بين البنوك التي تدفع أقل نسبة علاوة حضور وبناء عليه تمت زيادتها. وفي سياق رده على إستفسار المساهم حول آلية إحتساب المكافآت التي يحصل عليها أعضاء الإدارة التنفيذية بحكم عضويتهم في مجالس إدارات الشركات التابعة للمجموعة، أوضح الرئيس التنفيذي بأنه يتم أخذ هذه المكافآت التي يحصل عليها أعضاء الإدارة التنفيذية من مجالس أوضح الرئيس التنفيذي بأنه يتم أخذ هذه المكافآت التي يحصل عليها أعضاء الإدارة التنفيذية من مجالس

اجتماع الجمعية العامة العادية 26 مارس 2023م

Page 9 of 16





إدارات الشركات التابعة للمجموعة في الإعتبار عند إحتساب المكافآت السنوية للموظفين. من جانبه، طلبً المساهم نزار قرطاس تسجيل تحفظه على قيمة المكافأة المخصصة لمجلس الإدارة.

أما المساهم عبدالعزيز السند فقد ذكر بأنه لا يقلل من جهود مجلس إدارة المجموعة وإنه يثني على جهود المجلس، وأن الإنتساب لمجلس إدارة المجموعة يعتبر تشريف للعضو. ومن هذا المنطلق فإنه يرى بأن المكافأة المقترحة كبيرة بالمقارنة بما هو متعارف عليه وبما يتم منحه في البنوك الأخرى من وجهة نظره، وإنه يقترح ترشيد المكافآت بما يعود بالمصلحة على المجموعة، وإنه يقترح أن تقتصر مكافآت أعضاء المجلس على بدلات الحضور فقط وليس المكافآت. وعليه فهو يطلب تسجيل تحفظه وإعتراضه على قرار توزيع المكافأة. كما إنظم المساهم على جعفر طريف وطلب تسجيل تحفظه على القرار، من جانبهم، رد ممثلوا المجلس بأن منح أعضاء مجلس الإدارة المكافأة المناسبة التي تنسجم مع طبيعة المؤسسة الاستثمارية وتقدر الجهود المبذولة من قبل الأعضاء والتي ساهمت بالتعاون مع الإدارة التنفيذية في الاستثمارية والممتازة التي تم تحقيقها خلال العام لهو أمر ضروري وسيساهم في إستقطاب الكفاءات الجيدة للمجلس وخصوصاً من المستقلين. كما تجدر الاشارة للى ان المبلغ المقترح يأتي في إطار الحد المسموح به بموجب المادة 188 من قانون الشركات التجارية البحريني. من جانبها آثنى المساهم احمد عبدالرحمن على رد المجلس مؤكداً اهميه وجود الحافز الذي سيساهم في جذب الكفاءات للعمل بالمجلس.

وبعد المناقشة والمداولة المستفيضة فقد قررت الجمعية العامة العادية الموافقةعلى اعتماد مبلغ 1,200,000 دولار أمريكي كمكافأة لأعضاء مجلس الإدارة، كما تم تسجيل تحفظ المساهمين نزار قرطاس وعبدالعزيز سند وعلى جعفر طريف على القرار.

هناقشة تقرير الحوكمة للسنة المالية المنتهية في 31 ديسمبر 2022م والتزامات المجموعة بمتطلبات الحوكمة الصادرة عن وزارة الصناعة والتجارة ومصرف البحرين المركزي والمصادقة عليه

طلب رئيس الجلسة من السادة المساهمين المشاركين في الاجتماع إبداء ملاحظاتهم وتعليقاتهم على تقرير الحوكمة للسنة المالية المنتهية في 31 ديسمبر 2022م والتزامات المجموعة بمتطلبات الحوكمة الصادرة عن وزارة الصناعة والتجارة ومصرف البحرين المركزي. وفي سياق رده على إستفسار المساهم على جعفر طريف بشأن خطة للتعاقب

اجتماع الجمعية العامة العادية

Page 10 of 16

26 مارس 2023م



الوظيفي بالمجموعة لمنصب الرئيس التنفيذي، أوضح السيد الرئيس بأن مجلس إدارة المجموعة وإستيفاءاً للمتطلبات التنظيمية الصادرة عن مصرف البحرين المركزي قد قام بإعتماد خطة للتعاقب الوظيفي تشمل منصب الرئيس التنفيذي للمجموعة، وإن هذه الخطة يتم مراجعتها على أساس سنوي.

كما تساءل المساهم عن وجود مؤشرات الأداء الرئيسة وعما إذا تم تحقيق المؤشرات المرجوة. حيث اكد ممثلوا المجلس وجود مؤشرات الاداء وخطة عمل يتم اعتمادها مع بداية كل سنة، بحيث يتم متابعتها من قبل المجلس وتقييمها على ضوء النتائج التي يتم تحقيقها بنهايه العام. حيث ان المجموعة باعتبارها مؤسسة مالية مرخصة من قبل مصرف البحرين المركزي، هي مطالبه حسب الانظمة بوضع هذه المؤشرات. كما اشاد السيد الرئيس بمقترح المساهم لعرض هذه المؤشرات بنهايه العام على المساهمين ومقانتها بالاداء المالي للمجموعة والافصاح عن ما تم انجازه خلال العام.

كما تساءل المساهم عن آخر مستجدات تقرير الاستدامة (الحوكمة البيئية والمجتمعية والمؤسسية). حيث قدم ممثلوا المجلس للسادة المساهمين شرح حول تقرير الإستدامة، وأشارت الأستاذة مريم جوهري رئيس الالتزام ومكافحة غسل الأموال بأن المجموعة أصدرت التقرير كجزء من التقرير السنوي للمجموعة في عام 2021م وسيتم إصدار تقرير الاستدامة الجديد لعام 2022 كجزء من التقرير السنوي الجديد الذي من المتوقع أن يتم نشره في شهر إبريل 2023م والذي سيتمكن السادة المساهمين من الاطلاع عليه عبر الموقع الالكتروني للمجموعة.

بعدها طرح المساهم نزار قرطاس مجموعة من الاستفسارات حول الأسهم الممنوحة كمكافآت للموظفين وماهي آلية تحديد سعر السهم وحجم المكافآت النقدية وعما إذا يتم إعطاء الموظفين مبالغ نقدية مقدماً. ومن جانبهم، قام ممثلوا مجلس الإدارة بتقديم شرح مفصل للجمعية حول برامج حوافز الموظفين عبر تملك الأسهم وبرنامج حوافز الموظفين طويل الأجل (الذي يتيح لكبار الموظفين تملك أسهم المجموعة على المدى الطويل وذلك للحفاظ عليهم وضمان استمراريتهم في المجموعة. حيث كان لهذا البرنامج إيجابيات من عدة نواحي؛ أولها، سعي كبار الموظفين لرفع قيمة السهم المجموعة. ثانيها، تسديد العلاوات يكون عن طريق تملك أسهم في المجموعة وليست عن طريق مبلغ نقدي. ثالثها، أن إعادة شراء الأسهم الموجودة في السوق قد دعمت من سعر السهم، إضافة إلى مساهمتها في تحسين قيمة المجموعة في الأسواق لتستقطب ملكيات مهمة في المجموعة.

اجتماع الجمعية العامة العادية 26 مارس 2023م

Page **11** of **16**

gfh 🔷

كما أشار ممثلوا المجلس بأن هذه البرامج قد تم صياغتها بما يتوافق مع متطلبات نظام المكافآت المتغيرة المنصوص عليها بموجب أنظمة مصرف البحرين المركزي وأفضل الممارسات المتعلقة بأنظمة الحوافز في السوق، وقد تم إعتمادها من قبل الجمعية العامة للمجموعة في السنوات السابقة. وأكد ممثلوا المجلس على أهمية هذه البرامج في إستقطاب أفضل الكوادر والحفاظ على الطاقات البشرية المتميزة في المؤسسة. كما تعمل هذه البرامج - التي تتناسب مع طبيعة نشاط المؤسسة الاستثماري - من خلال المؤسسة. كما تعمل هذه البرامج - التي تتناسب مع طبيعة نشاط المؤسسة. هذا لل جانب تأثير برامج تصميمها على المواءمة بين مصالح المساهمين والموظفين في المؤسسة. هذا لل جانب تأثير برامج حوافز الموظفين عبر تملك الأسهم على تحسين قيمة اسهم المجموعة في السوق. كما شرح ممثلوا المجلس للمساهمين الخطوات التي تبنتها المجموعة من خلال استخدام آليات لتخفيض تكلفة برنامج حوافز الموظفين طويل الأجل. وأخيراً شرح للمساهمين آليه عمل هذه البرنامج في حاله مغادرة الموظف للمؤسسة. كما أوضح ممثلوا المجلس بان السيد رئيس مجلس الادارة بإعتباره رئيساً للجنة المكافآت للمؤسسة. كما أوضح ممثلوا المجلس بان السيد رئيس مجلس الادارة بإعتباره رئيساً للجنة المكافآت التابعه للمجلس، طلب تقرير من احد الشركات الاستشاريه، لمقارنة المكافآت والبونس للتأكد من إن ما يتم تخصيصه عادل ومناسب وفي حدود المتعارف عليه في السوق. حيث تبين وبعد دراسة تلك التقارير بأن المجموعة ليست أعلى مؤسسة من ناحية رواتب الموظفين وعلاواتهم.

ثم أبدى السيد نزار قرطاس عدة ملاحظات بشأن نسبة الأسهم الممنوحة، وأن مكافآت الموظفين تعدت ما هو مسموح به وفقاً للمادة رقم 188 من قانون الشركات البحريني حسب وجهة نظره، وعدم إمكانية أن يصوت الموظف على قرار مكافأة الموظفيين لتعارض المصالح. من جانبهم، أوضح ممثلوا المجلس بأن الحظر على التصويت يقتصر موجب القانون على قيام أعضاء مجلس الادارة بالاشتراك في التصويت على القرارت المتعلقة بتحديد رواتبهم ومكافآتهم أو إبراء ذمتهم أو إخلاء مسئوليتهم عن الإدارة، وهو ليس حظر عام على قيام الموظفين من حملة الاسهم على التصويت على بنود جدول اعمال الجمعية العامة. كما ان الاشارة للمادة 188 من قانون الشركات التجارية البحريني وربطها بمكافآت الموظفين غير دقيق. حيث ان المادة المشار اليها خاصة بطريقة تحديد مكافآت رئيس وأعضاء مجلس الإدارة وإن النسبة المذكورة تم تحديدها كسقف لمجموع مكافآت مجلس الادارة بعد خصم الاحتياطات القانونية وتوزيع ربح لا يقل عن 5٪ من رأسمال الشركة المدفوع.

اجتماع الجمعية العامة العادية 26 مارس 2023م

Page 12 of 16



من جانبه، أبدى السيد عبدالعزيز سند تحفظه على برنامج حوافز الموظفين وعلى مكافآت الموظفين الموظفين الموظفين الموجودة في تقرير الحوكمة لكونها مكافآت مبالغ فيها مقارنة بالمؤسسات المالية الأخرى حسب إعتقاده. كما بين السيد نزار قرطاس بأنه لا يبخس حق الموظفين وجهودهم وإنما تحفظاته مبنية على المبالغة في الأسهم الممنوحة للموظفين. كما تساءل عما إذا جميع الإدارات استحقت زيادة العلاوات مقارنة بالربحية الأسهم الممنوحة للموظفين. كما تساءل عما إذا جميع الإدارات استحقت زيادة العلاوات مقارنة بالربحية التي حققتها، فأجابه الرئيس التنفيذي بالإيجاب مع التنويه بأن بعض الإدارات حققت ربحية أكبر من الأعوام بعض الإدارات الأخرى، ولذلك فإن هناك تفاوت في الحوافز الممنوحة و قد تكون أقل للبعض من الأعوام السابقة كل حسب مساهمته.

وبعد المناقشة، فقد قررت الجمعية العامة العادية المصادقة على تقرير الحوكمة للسنة المالية المالية المنتهية في 31 ديسمبر 2022م شاملة المكافآت والتزام المجموعة بمتطلبات الحوكمة الصادرة عن وزارة الصناعة والتجارة والسياحة ومصرف البحرين المركزي. كما تم تسجيل تحفظ السيد نزار قرطاس والسيد عبدالعزيز سند.

9. التبليغ عن والموافقة على أي عمليات جرت خلال السنة المالية المنتهية مع أي أطراف ذات علاقة أو مع مساهمين رئيسيين في المجموعة كما هو مبين في توضيح رقم 24 من البيانات المالية لعام 2022 وتقرير مجلس الإدارة تماشياً مع المادة (189) من قانون الشركات البحريني

اطلعت الجمعية العامة العادية على العمليات التي جرت خلال السنة المالية المنتهية مع أي أطراف ذات علاقة أو مع مساهمين رئيسيين في المجموعة كما هو مبين في توضيح رقم 24 من البيانات المالية.

وبعد الاطلاع، صادقت الجمعية العامة العادية على أي عمليات جرت خلال السنة المالية المنتهية مع أي أطراف ذات علاقة أو مع مساهمين رئيسيين في المجموعة كما هو مبين في توضيح رقم 24 من البيانات المالية لعام 2022 وتقرير مجلس الإدارة تماشياً مع المادة (189) من قانون الشركات البحريني.

اجتماع الجمعية العامة العادية 26 مارس 2023م

Page 13 of 16



10. إب<u>راء ذمة أعضاء مجلس الإدارة من المسؤولية عن كل ما يتعلق بتصرفاتهم عن السنة المالية المنتهية</u> ف<u>ي 31 ديسمبر 2022م</u>

وافقت الجمعية العامة العادية بالإجماع على إبراء ذمة أعضاء مجلس الإدارة من المسؤولية عن كل ما يتعلق بتصرفاتهم عن السنة المالية المنتهية في 31 ديسمبر 2022م.

11. الموافقة على تعيين/إعادة تعيين مدققي حسابات المجموعة للسنة المالية المنتهية في 31 ديسمبر 2023م، وتفويض مجلس الإدارة بتحديد أتعابهم (شريطة الحصول على موافقة مصرف البحرين المركزي)

وافقت الجمعية العامة العادية على إعادة تعيين السادة كي ي إم جي فخرو كمدققي حسابات المجموعة للسنة المالية المنتهية في 31 ديسمبر 2023م، وفوضت مجلس الإدارة بتحديد أتعابهم (شريطة الحصول على موافقة مصرف البحرين المركزي).

12. <u>المصادقة على تعيين السيد يوسف عبدالله تقي</u> كعضو مكم<u>ل في مجلس إدارة المجموعة في دورته</u> الحالية

أبدى المساهم علي الطريف استفساره بأن عدد الأعضاء الذين قدموا استقالتهم في عام 2022م هم ثلاثة، فتساءل عن سبب عدم تعيين العضو الاحتياطي الأول والثاني ليحل محلهم إضافة إلى استفساره عن بلق المقاعد الشاغرة، ورداً على استفساره، أوضح ممثلوا مجلس الإدارة بأن الأعضاء الاحتياطيين إما تم تعيينهم أو اعتذروا وبالتللي تم الحصول على موافقة مصرف البحرين المركزي على تعيين السيد يوسف عبدالله تقي من أجل استيفاء شروط لجنة التدقيق وإدارة المخاطر لكونه ذو خبرة، حيث كانت اللجنة غير مفعلة بسبب الإستقالات التي حدثت خلال العام.

صادقت الجمعية العامة العادية على تعيين السيد يوسف عبدالله تقي كعضو مكمل في مجلس إدارة المجموعة في دورته الحالية.

> اجتماع الجمعية العامة العادية 26 مارس 2023م

Page 14 of 16

gfh 🔷

13. الموافقة على تعيين صانع سوق في جميع أو أي من الأسواق المدرج فيها أسْهم الْمجموعة، وذلك

بعد موافقة الجهات الرقابية، وتفويض مجلس الإدارة على تحديد صانع السوق ومدة عقده وما إلى

ذلك من تفاصيل أخرى ذات صله واتخاذ ما هو مناسب من قرارات

بين السيد نزار قرطاس ملاحظته بأهمية تعيين صانع سوق في الأسواق التي تم إدراج المجموعة فيها وأن التأخير غير مقبول. ورد عليه رئيس الجلسة قائلاً بأن مجلس الإدارة قد ناقش الأمر ووافق على تعيين صناع سوق في الكويت ودي وأبوظبي والأمر متوقف على موافقة الجمعية العامة العادية.

وبعد المناقشة، وافقت الجمعية العامة العادية على تعيين صانع سوق في جميع أو أي من الأسواق المدرج فيها أسهم المجموعة، وذلك بعد موافقة الجهات الرقابية، وتفويض مجلس الإدارة على تحديد صانع السوق ومدة عقده وما إلى ذلك من تفاصيل أخرى ذات صله واتخاذ ما هو مناسب من قرارات.

14. ما يستجد من أعمال طبقاً للمادة (207) من قانون الشركات التجارية

إستفسر المساهم على جعفر طريف عن آخر مستجدات عملية الإدراج في السوق المالية السعودية ("تداول") حيث أعطت الجمعية في السابق الموافقة على الإدراج المذكور ولكن دون حصول أي تقدم في الامر. وقد أوضح رئيس الجلسة بأن إفصاحات البيانات المالية في تداول تعتمد على المعايير الدولية لإعداد التقارير المالية ("FRS")، بينما في البحرين فهي تعتمد على معايير المحاسبة المالية الإسلامية الصادرة عن هيئة المحاسبة والمراجعة للمؤسسات المالية الإسلامية، وبالتالي طلبت المجموعة من المدققين الخارجين إعداد تقرير يتماشى مع المعايير الدولية لإعداد التقارير المالية ("FRS").

واستفسر المساهم نزار قرطاس عما إذا تم تم تعيين شركة استشارية لتسهيل عملية الإدراج، فأجابه الرئيس التنفيذي بأن تمت محادثة عدة شركات وبنوك وسيتم التوقيع بمجرد استلام التقرير المطلوب بشأن المعايير الدولية لإعداد التقارير المالية ("IFRS").

وحيث أنه لم تكن هناك ثمة أعمال أخرى استجدت، فقد عبر السيد الرئيس عن بالغ شكره وتقديره للجميع لحضورهم هذا الاجتماع ولرحابة صدورهم وصبرهم وتعاونهم مع مجموعة جي إف إتش المالية.

> اجتماع الجمعية العامة العادية 26 مارس 2023م

Page 15 of 16



13. الموافقة على تعيين صانع سوق في جميع أو أي من الأسواق المدرج فيها أسهم المجموعة، وذلك بعد موافقة الجهات الرقابية، وتفويض مجلس الإدارة على تحديد صانع السوق ومدة عقده وما إلى

بين السيد نزار قرطاس ملاحظته بأهمية تعيين صانع سوق في الأسواق التي تم إدراج المجموعة فيها وأن التأخير غير مقبول. ورد عليه رئيس الجلسة قائلاً بأن مجلس الإدارة قد ناقش الأمر ووافق على تعيين صناع سوق في الكويت ودي وأبوظبي والأمر متوقف على موافقة الجمعية العامة العادية.

وبعد المناقشة، وافقت الجمعية العامة العادية على تعيين صانع سوق في جميع أو أي من الأسواق المدرج فيها أسهم المجموعة، وذلك بعد موافقة الجهات الرقابية، وتفويض مجلس الإدارة على تحديد صانع السوق ومدة عقده وما إلى ذلك من تفاصيل أخرى ذات صله واتخاذ ما هو مناسب من قرارات.

14. ما يستجد من أعمال طبقاً للمادة (207) من قانون الشركات التجارية

ذلك من تفاصيل أخرى ذات صله واتخاذ ما هو مناسب من قرارات

إستفسر المساهم علي جعفر طريف عن آخر مستجدات عملية الإدراج في السوق المالية السعودية ("تداول") حيث أعطت الجمعية في السابق الموافقة على الإدراج المذكور ولكن دون حصول أي تقدم في الامر، وقد أوضح رئيس الجلسة بأن إفصاحات البيانات المالية في تداول تعتمد على المعايير الدولية لإعداد التقارير المالية ("IFRS")، بينما في البحرين فهي تعتمد على معايير المحاسبة المالية الإسلامية الصادرة عن هيئة المحاسبة والمراجعة للمؤسسات المالية الإسلامية، وبالتالي طلبت المجموعة من المدققين الخارجين إعداد تقرير يتماشى مع المعايير الدولية لإعداد التقارير المالية ("IFRS").

واستفسر المساهم نزار قرطاس عما إذا تم تم تعيين شركة استشارية لتسهيل عملية الإدراج، فأجابه الرئيس التنفيذي بأن تمت محادثة عدة شركات وبنوك وسيتم التوقيع بمجرد استلام التقرير المطلوب بشأن المعايير الدولية لإعداد التقارير المالية ("IFRS").

وحيث أنه لم تكن هناك ثمة أعمال أخرى استجدت، فقد عبر السيد الرئيس عن بالغ شكره وتقديره للجميع لحضورهم هذا الاجتماع ولرحابة صدورهم وصبرهم وتعاونهم مع مجموعة جي إف إتش المالية.

> اجتماع الجمعية العامة العادية 26 مارس 2023م

Page 15 of 16



كما وقدم السيد الرئيس بالغ الشكر لجميع ممثلي الجهات الرسمية لتشريفهم هذا الاجتماع معلناً انتهاء أعمال اجتماع الجمعية العامة العادية في تمام الساعة 2:30 ظهراً.

> السيد محمد^ا عبدالله صالح مقرر الجلسة

السيد غازي الهاجري رئيس اجتماع الجمعية العامة غير العادية

> اجتماع الجمعية العامة العادية 26 مارس 2023م

Page 16 of 16

2

To discuss and approve the Board of Directors' report on the Group's business activities for the year ended 31 December 2023.

Chairman's Report

Dear Shareholders,

On behalf of the Board of Directors of GFH Financial Group, I am pleased to present the Group's Directors' Report for the fiscal year ended 31 December 2023. The report demonstrates the strong progress made on transforming GFH into a diversified regional financial group, a journey we began nearly a decade ago.

2023 has been another remarkable year of growth and profitability for the Group despite the unpredictable market conditions and regional geopolitical tensions. This is a testament to the Group's commitment, dedication, and focus. The Group has been agile and innovative in its approach and has constantly refined its operating model in order to adapt to external market conditions and effectively navigate market disruption.

Unwavering Strategic Focus

Our robust strategy has provided us with the stability needed to continue expanding our global footprint in support of top and bottom-line growth, whilst also remaining resilient.

We continue to put the interests of our investors and shareholders at the heart of our decision making process and remain committed to sustainable progress across our business including our investment banking, commercial banking, proprietary investments and treasury businesses in order to deliver additional value to all our stakeholders.

Continued Business Growth

Aligning with macroeconomic trends, we focused on expanding our portfolio of income generating assets in the GCC, where growth is expected to outperform most other global markets in 2024 due in part to higher oil prices and government spending on national development plans. Markets including Saudi Arabia, UAE, and Bahrain offer significant opportunities. We consider these as core markets for future growth, where we can continue to capitalize on our on-the-ground presence and deep market knowledge.

As well as focusing on the GCC, we continued to broaden our investment portfolio in key global markets. The Group has made significant portfolio investments, in addition to acquiring strategic stakes in leading asset managers, which will offer additional platforms to access highly promising opportunities. Today our assets span across the GCC, UK, Europe and the US. Throughout the year, our portfolio continued to perform robustly, benefiting from our focus on defensive, recession-proof sectors that have been effective in creating value for investors and shareholders.

The launch of GFH Partners, our specialist dedicated global real estate investment arm, represents a landmark milestone in our overall transformation journey. GFH Partners currently has US\$6 billion in assets in its core markets, which include leading specialist asset managers in key sectors such as logistics, student living, and medical offices in the US and Europe.

Strong Financial Performance

Our dedication, focus, and robust business strategy, sustained strong financial performance for 2023. We reported enhanced profits and significantly increased income. The Group's total consolidated revenue was US\$369.53 million compared with US\$ 297.8 million in 2022, reflecting a year-on-year increase of 24.1%. The Group reported a consolidated net profit of US\$105.2 million in 2023 compared to US\$97.7 million from the previous year, reflecting an increase of 7.7%, and a net profit attributable to shareholders of US\$102.9 million compared with US\$90.3 million for the previous year, an increase of 13.9%.

The Group's total assets for the year grew from US\$9.76 billion in 2022 to US\$11.12 billion in 2023, an increase of 13.9%. The Group's Total Assets and Funds Under Management (AUM) increased from US\$17.0 billion in 2022 to US\$21.0 billion in 2023, marking a year-on-year increase of 23.5%. The Group also ended the year with a Capital Adequacy Ratio of 20.98% and a Return on Equity (ROE) ratio of 10.1%.



In the twelve months ended December 2023, the Group successfully raised more than US\$5.56 billion across its investment banking and treasury business lines.

Credit Ratings Reaffirmations

Further positive reflections of our performance were provided by credit rating agencies. Fitch Ratings affirmed our Long- and Short-Term Issuer Default Ratings (IDR) at 'B' and confirmed its outlook on Long-Term IDR as Stable. Capital Intelligence Ratings also affirmed GFH Financial Group's Long-Term Foreign Currency Rating (LT FCR) and Short-Term Foreign Currency Rating (ST FCR) at 'BB-' and 'B', respectively, with Outlook on the LT FCR remaining Stable.

These ratings reaffirmations underscore our resilient business model, future-proof strategy, and strong financial performance. We are proud of the confidence ratings agencies and shareholders have consistently shown in GFH.

Sustainability and Community Commitments

We are proud of the tangible outcomes of our ESG commitments, which drive further sustainable growth and positive social impact. GFH is an integral part of Bahrain's development and community, sponsoring and supporting important projects and high-profile sporting events.

Globally, GFH is also an important voice at internationally significant gatherings focused on impact and change. We recently joined the Future Investment Initiative Institute as a Strategic Partner, and the World Economic Forum as an Associate Partner, contributing to crucial discussions on shaping the future. This global status reflects our position as a major international player as well as a leading regional financial institution.

Dividend Recommendation

As a result of our robust performance, the Board has recommended a total cash dividend of 6.2% on par value for our shareholders.

Future Outlook

As we move ahead, we will continue to prudently grow our portfolio of investments and strategic assets across our key markets of focus in the region and internationally. Having ended the year with positive momentum, we look forward to delivering greater value for our investors and shareholders in 2024 and beyond.

Acknowledgments

On behalf of the Board of Directors, we are immensely grateful for the leadership of His Majesty King Hamad bin Isa Al Khalifa and His Royal Highness Prince Salman bin Hamad Al Khalifa, the Crown Prince, Deputy Supreme Commander and Prime Minister, who have provided a stable environment for Bahrain's financial sector to thrive.

I also express our appreciation for the Central Bank of Bahrain and the Government of the Kingdom of Bahrain for facilitating a robust regulatory environment that enables financial institutions such as ours to innovate and grow.

Further, I sincerely thank our investors and shareholders for their continued confidence in our Group and operational model.

Finally, the Board is tremendously proud of the entire GFH team for delivering such strong performance in 2023 and remains confident in their ability to execute our strategy in 2024.

In line with the requirements of Article 188 of the Commercial Company Law, we are pleased to attach the remuneration of members of the Board of Directors and the Executive Management for the fiscal year ending 31 December 2023.





First: Remuneration of the Board of Directors:

	Fixed remunerations				Variable remunerations			æ	t ense	oj.		
Name	Remunerations of the chairman and BOD	Total allowance for attending Board and committee meetings	Others	Total	Remunerations of the chairman and BOD	Incentive plans	Others**	Total	End-of-service award	End-of-service awar	Aggregate amount (Does not include expense allowance)	Expenses Allowance
First: Independe	nt Directors:											
Ghazi Faisal Ebrahim Alhajeri	113,100	100,000	-	213,100						213,100	-	
Fawaz Al Tamimi	75,400	50,000	-	125,400	-	-	-	-	-	125,400	-	
Ali Murad	94,250	50,000	-	144,250	-	-	-	,	-	144,250	-	
Edris Mohd Rafi Mohd Saeed Alrafi	94,250	50,000	ī	144,250	٠	1	1	-		144,250	-	
Darwish AlKetbi	75,400	50,000	,	125,400	-	·		-	-	125,400		
Yousif Abdulla Taqi	94,250	50,000		144,250	-	,	,	-	-	144,250	-	
Second: Non-Executive Directors:												
Rashed Alkaabi	75,400	50,000	-	125,400	-	-	-	-	-	125,400	-	
Third: Executive Directors (3):												
Hisham Alrayes	94,250	50,000	-	144,250	•	-	-	-	-	144,250	-	
Total	716,300	450,000	-	1,166,300	-	-	-	- /	•	1,166,300	-	

Notes:

- 1. All amounts in Bahraini Dinars.
- 2. The Bank does not have any variable remuneration payments, end of service benefits, or expense allowances paid to its directors.
- 3. Salaries and other benefits in their capacity as employee is reported in second table below.





Board remuneration represents allocation of proposed remuneration for 2023 subject to approval of the Annual General Meeting.

Second: Executive Management Remuneration Details for Top 6 Executives:

Executive management	Total paid salaries and allowances	Total paid remuneration (Bonus)	Any other cash/ in kind remuneration for 2023	Aggregate Amount	
Remunerations of top 6 executives, including CEO* and CFO**	1,222,432	1,074,148	1,611,223	3,907,803	

All amounts in Bahraini Dinars.

- The highest authority in the executive management of the company, the name may vary: (CEO, President, General Manager (GM), Managing Director...etc.
- ** The company's highest financial officer (CFO, Finance Director, ...etc)

Notes

- 1. A significant portion of executive management remuneration are subject to deferral over a minimum period of 3 years as per regulations of the Central Bank of Bahrain. In addition to the paid benefits reported above, the Bank also operates a long-term share incentive scheme award that allows employees to participate in a share-ownership plan. The Bank allocates shares awards that vest over a period of 6 years under normal terms and are subject to future performance conditions. The non-cash accounting charge recognized for 2023 amounted to BD 377 thousand determined in accordance with the requirements of IFRS 2. Refer to the Remuneration related and share-based payment disclosures in the Annual Report for a better understanding of the Bank's variable remuneration framework components.
- Remuneration information above exclude any Board remuneration earned by executive management from their role in the board of investee companies or other subsidiaries.

Thank you,

Ghazi Faisal Ebrahim AlHajeri Chairman

GFH Financial Group

Hisham Ahmed Al Rayes CEO and Board Director GFH Financial Group

To read the Sharia Supervisory Board's report on the Group's business activities for the year ended 31 December 2023.



11 February 2024 1 Shaban 1445 AH

SHARIA SUPERVISORY BOARD REPORT TO THE SHAREHOLDERS Report on the activities of GFH Financial Group B.S.C. for the financial year ending 31 December 2023

Prayers and Peace Upon the Last Apostle and Messenger, Our prophet Mohammed, His comrades and Relatives.

The Sharia Supervisory Board of GFH Financial Group has reviewed the Bank's investment activates and compared them with the previously issued fatawa and rulings during the financial year 31st December 2023.

Respective Responsibility of Sharia Supervisory Board

The Sharia Supervisory Board believes that as a general principle and practice, the Bank Management is responsible for ensuring that it conducts its business in accordance with Islamic Sharia rules and principles. The Sharia Supervisory Board responsibility is to express an independent opinion on the basis of its control and review of the Bank's operations and to prepare this report.

Basis of opinion

Based on Sharia Supervisory Board fatwas and decisions, AAOIFI standards and Sharia Audit plan, the Sharia Supervisory Board through its periodic meetings reviewed the Sharia Audit function reports and examined the compliance of documents and transactions in regard to Islamic Sharia rules and principles, in coordination with Sharia Implementation & Coordination function. Furthermore, the Bank's management explained and clarified the contents of Consolidated Balance Sheet, Consolidated Income Statement, Consolidated statement of Zakah and Charity fund, and attached notes for the financial year ended on 31st December 2023 to our satisfaction.





Opinion

The Sharia Supervisory Board believes that,

- 1. The contracts, transactions and dealings entered into by the Bank are in compliance with Islamic Sharia rules and principles.
- 2. The distribution of profit and allocation of losses on investments was in line with the basis and principles approved by the Sharia Supervisory Board and in accordance to the Islamic Sharia rules and principles
- 3. Any earnings resulted from sources or means prohibited by the Islamic Sharia rules and principles, have been directed to the Charity account.
- 4. Zakah was calculated according to the Islamic Sharia rules and principles, by the net assets method. It is to be noted that the responsibility of paying Zakah lies on the Shareholders of the Bank.
- 5. The Bank was committed to comply with Islamic Sharia rules and principles, the Sharia Supervisory Board fatawa and guidelines, Sharia related policies and procedures, AAOIFI's Sharia standards, and Sharia directives issued by the CBB.

We extend our sincere thanks to all the regulatory authorities in the Kingdom of Bahrain and abroad for their support in the procedural matters. Praise be to Allah, Lord of the worlds. Prayer on Prophet Mohammed (Peace Be Upon Him), all his family and Companions.

Sheikh Nedham Yaqoubi

Sheikh Abdulaziz Al Qassar

Sheikh Abdulla Al Menai

Sheikh Fareed Hadi



To read the external auditor's report on the financial year ended 31 December 2023.



KPMG Fakhro Audit 12th Floor, Fakhro Tower, P.O. Box 710, Manama, Kingdom of Bahrain Telephone +973 17224807 Telefax +973 17227443 Website: www.kpmg.com/bh

CR No. 6220 - 2

6

Independent auditors' report

To the Shareholders of

GFH Financial Group B.S.C. PO Box 10006 Manama Kingdom of Bahrain

Opinion

We have audited the accompanying consolidated financial statements of GFH Financial Group B.S.C. (the "Bank"), and its subsidiaries (together the "Group") which comprise the consolidated statement of financial position as at 31 December 2023, the consolidated statements of income, changes in owners' equity, cash flows, changes in restricted investment accounts and sources and uses of zakah and charity fund for the year then ended, and notes, comprising significant accounting policies and other explanatory information.

In our opinion, the accompanying consolidated financial statements present fairly, in all material respects, the consolidated financial position of the Group as at 31 December 2023, consolidated results of its operations, changes in owners' equity, its cash flows, changes in restricted investment accounts and its sources and uses of zakah and charity fund for the year then ended in accordance with the Financial Accounting Standards ("FAS") issued by the Accounting and Auditing Organisation for Islamic Financial Institutions ("AAOIFI").

In our opinion, the Group has also complied with the Islamic Shariah Principles and Rules as determined by the Group's Shariah Supervisory Board during the year ended 31 December 2023.

Basis for Opinion

We conducted our audit in accordance with Auditing Standards for Islamic Financial Institutions ("ASIFIs") issued by AAOIFI. Our responsibilities under those standards are further described in the Auditors' responsibilities for the audit of the consolidated financial statements section of our report. We are independent of the Group in accordance with AAOIFI's Code of Ethics for Accountants and Auditors of Islamic Financial Institutions and International Ethics Standards Board for Accountants International Code of Ethics for Professional Accountants (including International Independence Standards) (together "the Code"), together with the ethical requirements that are relevant to our audit of the consolidated financial statements in the Kingdom of Bahrain, and we have fulfilled our other ethical responsibilities in accordance with these requirements and the Code. We believe that the audit evidence we have obtained is sufficient and appropriate to provide a basis for our opinion.

Key Audit Matters

Key audit matters are those matters that, in our professional judgment, were of most significance in our audit of the consolidated financial statements of the current period. These matters were addressed in the context of our audit of the consolidated financial statements as a whole, and in forming our opinion thereon, and we do not provide a separate opinion on these matters.





INDEPENDENT AUDITORS REPORT TO THE SHAREHOLDERS (continued) GFH Financial Group B.S.C.

Key Audit Matters (continued)

Impairment allowance on Financing contracts

(Refer accounting policy in Note 4(h) and (q), use of estimates and judgments in Note 5 and management of credit risk in Note 35 (a))

The key audit matter

We focused on this area because:

Of the significance of financing contracts representing 14% of total assets.

The estimation of expected credit losses ("ECL") on Financing contracts involve significant judgment and estimates. The key areas where we identified greater level of management judgment and estimates are:

Use of complex models

Use of inherently judgmental complex models to estimate ECL which involves determining Probabilities of default ("PD"), Loss Given Default ("LGD") and Exposure At default ("EAD"). The PD models are considered the drivers of the ECLs.

· Economic scenarios

The need to measure ECLs on an unbiased forward-looking basis incorporating a range of economic conditions. Significant management judgment is applied in determining the economic scenarios used and the probability weightings applied to them.

Management overlays

Adjustments to the ECL model results are made by management to address known impairment model limitations or emerging trends or risks. Such adjustments are inherently uncertain and significant management judgment is involved in estimating these amounts.

How the matter was addressed in our audit

Our procedures, amongst others, included: Evaluating the appropriateness of the accounting policies adopted based on the requirements of applicable accounting standards, regulatory guidance, our business understanding and industry practice.

Confirming our understanding of management's processes, systems and controls over the ECL calculation process.

Control testing

We performed process walkthroughs to identify the key systems, applications and controls associated with the ECL calculation processes.

Key aspects of our controls testing involved the following:

- Testing controls over the transfer of data between underlying source systems and ECL models that the Group operates;
- Performing a detailed credit risk assessment for a sample of performing corporate contracts to test controls over the credit rating and monitoring process;
- Testing controls over the review and approval of post model adjustments and management overlays and the governance process over such overlays: and
- Testing controls over the modelling process, including governance over model monitoring, validation and approval.

Tests of details

Key aspects of our testing involved:

 Reviewing a sample of credit files for performing accounts and evaluating the financial performance of the borrower, source of repayment and eligible collateral and on this basis assess the appropriateness of credit rating and staging;





INDEPENDENT AUDITORS REPORT TO THE SHAREHOLDERS (continued) GFH Financial Group B.S.C.

Key Audit Matters (continued)

estimating the ECL and assessing to completeness, accuracy and relevance of diused; Re-performing key elements of the Group's more calculations and assessing performance results in accuracy; Sample testing over factors used to determing whether significant increase in credit risk has be appropriately identified; and Selecting a sample of post model adjustments a management overlays to assess to reasonableness of the adjustments by challenging key assumptions, testing the underly calculation and tracing a sample back to the sour data. Assessing the adequacy of provisions again individually impaired financing contracts (stage 3) accordance with the applicable FAS. Use of specialists For the relevant portfolios examined, we have involved the provisions and challenging key management assumption used in estimating expected credit losses. Key aspect of their involvement included the following: We involved our Information Technology Auspecialists to test the relevant General IT and Applications Controls over key systems used the data extraction as part of the ECL calculation process. We involved our Financial Risk Management (FR specialists to assist us in: a. Evaluating the appropriateness of the Group ECL methodologies (including the stagic criteria) used); b. On a test basis, re-performing the calculation of certain components of the ECL modicincluding the staging criteria); c. Evaluating the appropriateness of the Group methodology for determining the economination applied to them; and	The key audit matter	How the matter was addressed in our audit
Use of specialists For the relevant portfolios examined, we have involv KPMG specialists to assist us in assessing IT syste controls and challenging key management assumption used in estimating expected credit losses. Key aspect of their involvement included the following: • We involved our Information Technology Auspecialists to test the relevant General IT and Applications Controls over key systems used that a extraction as part of the ECL calculation process. • We involved our Financial Risk Management (FRI specialists to assist us in: a. Evaluating the appropriateness of the Group ECL methodologies (including the staging criteria used); b. On a test basis, re-performing the calculation of certain components of the ECL mode (including the staging criteria); c. Evaluating the appropriateness of the Group methodology for determining the economiscenarios used and the probability weight applied to them; and		estimating the ECL and assessing the completeness, accuracy and relevance of data used; Re-performing key elements of the Group's mode calculations and assessing performance results for accuracy; Sample testing over factors used to determine whether significant increase in credit risk has been appropriately identified; and Selecting a sample of post model adjustments and management overlays to assess the reasonableness of the adjustments by challenging key assumptions, testing the underlying calculation and tracing a sample back to the source
For the relevant portfolios examined, we have involv KPMG specialists to assist us in assessing IT system controls and challenging key management assumption used in estimating expected credit losses. Key aspect of their involvement included the following: • We involved our Information Technology Auspecialists to test the relevant General IT and Applications Controls over key systems used that a extraction as part of the ECL calculation process. • We involved our Financial Risk Management (FR specialists to assist us in: a. Evaluating the appropriateness of the Group ECL methodologies (including the staging criteria used); b. On a test basis, re-performing the calculation of certain components of the ECL mode (including the staging criteria); c. Evaluating the appropriateness of the Group methodology for determining the economiscenarios used and the probability weight applied to them; and		
 KPMG specialists to assist us in assessing IT system controls and challenging key management assumption used in estimating expected credit losses. Key aspect of their involvement included the following: We involved our Information Technology Auspecialists to test the relevant General IT and Applications Controls over key systems used to data extraction as part of the ECL calculation process. We involved our Financial Risk Management (FR specialists to assist us in: Evaluating the appropriateness of the Group ECL methodologies (including the stagic criteria used); On a test basis, re-performing the calculation of certain components of the ECL mode (including the staging criteria); Evaluating the appropriateness of the Group methodology for determining the economiscenarios used and the probability weight applied to them; and 		Use of specialists
specialists to assist us in: a. Evaluating the appropriateness of the Groune ECL methodologies (including the staging criteria used); b. On a test basis, re-performing the calculating of certain components of the ECL mode (including the staging criteria); c. Evaluating the appropriateness of the Ground methodology for determining the economiscenarios used and the probability weight applied to them; and		 We involved our Information Technology Audit specialists to test the relevant General IT and Applications Controls over key systems used for data extraction as part of the ECL calculation process.
of certain components of the ECL mode (including the staging criteria); c. Evaluating the appropriateness of the Group methodology for determining the economics scenarios used and the probability weight applied to them; and		specialists to assist us in: a. Evaluating the appropriateness of the Groups' ECL methodologies (including the staging
C. Evaluating the appropriateness of the Groumethodology for determining the economic scenarios used and the probability weight applied to them; and		 On a test basis, re-performing the calculation of certain components of the ECL model
		 Evaluating the appropriateness of the Group's methodology for determining the economic scenarios used and the probability weights
		d. Evaluating the overall reasonableness of the management forward- looking estimates by





INDEPENDENT AUDITORS REPORT TO THE SHAREHOLDERS (continued) GFH Financial Group B.S.C.

Key Audit Matters (continued)

Disclosures We assessed the adequacy of the Group's disclosures in relation to use of significant estimates and judgement and credit quality of financing contracts by reference to the requirements of relevant accounting standards.

Valuation of unquoted equity investments

(Refer accounting policy in Note 4g(iv) and Note 33 relating to fair value of level 3 financial instruments.

The key audit matter We considered this as a key audit area we focused on because the valuation of unquoted equity securities held at fair value (level 3) requires the application of valuation techniques which often involve the exercise of significant judgment by the Group and the use of significant unobservable inputs and assumptions.

How the matter was addressed in our audit

Our procedures included:

- we involved our own valuation specialists to assist us in:
- evaluating the appropriateness of the valuation methodologies used by comparing with observed industry practice; and
- evaluating the reasonableness of key input and assumptions used by using our knowledge of the industries in which the investees operate and industry norms.
- comparing the key underlying financial data and inputs used in the valuation to external sources, investee company financial and management information, as applicable.

Disclosures

Evaluating the adequacy of the Group's disclosures related to valuation of unquoted equity instruments by reference to the relevant accounting standards.



INDEPENDENT AUDITORS REPORT TO THE SHAREHOLDERS (continued) GFH Financial Group B.S.C.

Other Information

The board of directors is responsible for the other information. The other information comprises the annual report but does not include the consolidated financial statements and our auditors' report thereon. Prior to the date of this auditors' report, we obtained the Chairman's report and other sections which forms part of the annual report, and the remaining sections of the annual report are expected to be made available to us after that date.

Our opinion on the consolidated financial statements does not cover the other information and we do not and will not express any form of assurance conclusion thereon.

In connection with our audit of the consolidated financial statements, our responsibility is to read the other information identified above and, in doing so, consider whether the other information is materially inconsistent with the consolidated financial statements or our knowledge obtained in the audit, or otherwise appears to be materially misstated. If, based on the work we have performed on the other information that we have obtained prior to the date of this auditors' report, we conclude that there is a material misstatement of this other information, we are required to report that fact. We have nothing to report in this regard.

Responsibilities of Board of Directors for the Consolidated Financial Statements

The board of directors is responsible for the Group's undertaking to operate in accordance with Islamic Sharia Rules and Principles as determined by the Group's Shariah Supervisory Board.

The board of directors is also responsible for the preparation and fair presentation of the consolidated financial statements in accordance with FAS, and for such internal control as the board of directors determines is necessary to enable the preparation of consolidated financial statements that are free from material misstatement, whether due to fraud or error.

In preparing the consolidated financial statements, the board of directors is responsible for assessing the Group's ability to continue as a going concern, disclosing, as applicable, matters related to going concern and using the going concern basis of accounting unless the board of directors either intends to liquidate the Group or to cease operations, or has no realistic alternative but to do so.





INDEPENDENT AUDITORS REPORT TO THE SHAREHOLDERS (continued) GFH Financial Group B.S.C.

Auditors' Responsibilities for the Audit of the Consolidated Financial Statements

Our objectives are to obtain reasonable assurance about whether the consolidated financial statements as a whole are free from material misstatement, whether due to fraud or error, and to issue an auditors' report that includes our opinion. Reasonable assurance is a high level of assurance, but is not a guarantee that an audit conducted in accordance with ASIFIs will always detect a material misstatement when it exists. Misstatements can arise from fraud or error and are considered material if, individually or in the aggregate, they could reasonably be expected to influence the economic decisions of users taken on the basis of these consolidated financial statements.

As part of an audit in accordance with ASIFIs, we exercise professional judgement and maintain professional scepticism throughout the audit. We also:

- Identify and assess the risks of material misstatement of the consolidated financial statements, whether due to fraud or error, design and perform audit procedures responsive to those risks, and obtain audit evidence that is sufficient and appropriate to provide a basis for our opinion. The risk of not detecting a material misstatement resulting from fraud is higher than for one resulting from error, as fraud may involve collusion, forgery, intentional omissions, misrepresentations, or the override of internal control.
- Obtain an understanding of internal control relevant to the audit in order to design audit procedures that are appropriate
 in the circumstances, but not for the purpose of expressing an opinion on the effectiveness of the Group's internal
 control.
- Evaluate the appropriateness of accounting policies used and the reasonableness of accounting estimates and related disclosures made by the board of directors.
- Conclude on the appropriateness of the board of directors' use of the going concern basis of accounting and, based on the audit evidence obtained, whether a material uncertainty exists related to events or conditions that may cast significant doubt on the Group's ability to continue as a going concern. If we conclude that a material uncertainty exists, we are required to draw attention in our auditors' report to the related disclosures in the consolidated financial statements or, if such disclosures are inadequate, to modify our opinion. Our conclusions are based on the audit evidence obtained up to the date of our auditors' report. However, future events or conditions may cause the Bank to cease to continue as a going concern.
- Evaluate the overall presentation, structure and content of the consolidated financial statements, including the
 disclosures, and whether the consolidated financial statements represent the underlying transactions and events in a
 manner that achieves fair presentation.
- Obtain sufficient appropriate audit evidence regarding the financial information of the entities or business activities within the Group to express an opinion on the consolidated financial statements. We are responsible for the direction, supervision and performance of the Group audit. We remain solely responsible for our audit opinion.

We communicate with the board of directors regarding, among other matters, the planned scope and timing of the audit and significant audit findings, including any significant deficiencies in internal control that we identify during our audit.

We also provide the board of directors with a statement that we have complied with relevant ethical requirements regarding independence and communicate with them all relationships and other matters that may reasonably be thought to bear on our independence, and where applicable, actions taken to eliminate threats or safeguards applied.

From the matters communicated with the board of directors, we determine those matters that were of most significance in the audit of the consolidated financial statements of the current period and are therefore the key audit matters. We describe these matters in our auditors' report unless law or regulation precludes public disclosure about the matter or when, in extremely rare circumstances, we determine that a matter should not be communicated in our report because the adverse consequences of doing so would reasonably be expected to outweigh the public interest benefits of such communication.





INDEPENDENT AUDITORS REPORT TO THE SHAREHOLDERS (continued) GFH Financial Group B.S.C.

Report on Other Regulatory Requirements

As required by the Commercial Companies Law 2001 (as amended) and Volume 2 of the Rulebook issued by the Central Bank of Bahrain ("CBB"), we report that:

- a) the Bank has maintained proper accounting records and the consolidated financial statements are in agreement therewith:
- b) the financial information contained in the chairman's report is consistent with the consolidated financial statements;
- c) we are not aware of any violations during the year of the Commercial Companies Law 2001 (as amended), the CBB and Financial Institutions Law No. 64 of 2006 (as amended), the CBB Rule Book (Volume 2, applicable provisions of Volume 6 and CBB directives), the CBB Capital Markets Regulations and associated resolutions, the Bahrain Bourse rules and procedures or the terms of the Bank's memorandum and articles of association that would have had a material adverse effect on the business of the Bank or on its financial position; and
- d) satisfactory explanations and information have been provided to us by management in response to all our requests.

The engagement partner on the audit resulting in this independent auditors' report is Mahesh Balasubramanian.

KPMG Fakhro

Partner Registration Number 137

13 February 2024

To discuss and approve the consolidated financial statements for the financial year ended 31 December 2023.

CONSOLIDATED STATEMENT OF FINANCIAL POSITION as at 31 December 2023

US\$ 000's

	Note	31 December 2023	31 December 2022
ASSETS			
Cash and bank balances	6	376,884	858,239
Treasury portfolio	7	5,135,032	4,210,020
Financing contracts	8	1,537,314	1,435,238
Investment in real estate	9	1,371,932	1,287,085
Proprietary investments	10	1,044,727	1,005,053
Co-investments	11	254,610	142,05
Receivables and other assets	12	787,640	589,869
Property and equipment	13	274,721	232,736
Assets held for sale	37	338,619	
Total assets	ļ	11,121,479	9,760,291
LIABILITIES			
Clients' funds		206,222	123,300
Placements from financial institutions		2,323,217	3,790,87
Placements from non-financial institutions and individuals	14	960,050	1,064,25
Customer current accounts		203,697	131,23
Term financing	15	2,124,307	1,942,198
Other liabilities	16	548,056	423,363
Liabilities held for sale	37	230,562	
Total liabilities		6,596,111	7,475,223
Equity of investment account holders	17	3,451,006	1,213,674
OWNERS' EQUITY			
Share capital	18	1,015,637	1,015,637
Treasury shares		(125,525)	(105,598
Statutory reserve		47,518	36,99
Investment fair value reserve		(46,103)	(53,195
Cash flow hedge reserve		(2,135)	
Other reserve		(13,612)	
Retained earnings	38	105,831	95,83
Share grant reserve	19	7,930	6,93
Total equity attributable to shareholders of Bank		989,541	996,60
Non-controlling interests		84,821	74,79
Total owners' equity		1,074,362	1,071,394
Total liabilities, equity of investment account holders and owners' equity		11,121,479	9,760,29
and owners equity		11,121,410	0,100,20

The consolidated financial statements were approved by the Board of Directors on 13 February 2024 and signed on its behalf by:

Ghazi Faisal Ebrahim Alhajeri

Chairman

Hisham Alrayes

Chief Executive Officer & Board member

CONSOLIDATED INCOME STATEMENT

for the year ended 31 December 2023

US\$ 000's

	Note	2023	2022
Investment banking income			
Deal related income		182,719	86,967
Asset management	_	18,652	33,536
		201,371	120,503
Commercial banking income		100.001	04.754
Income from financing		106,691	94,751
Treasury and investment income		94,254	61,021 9,211
Fee and other income	47	27,210	
Less: Return to investment account holders	17	(57,183)	(38,051)
Less: Finance expense	_	(91,973)	78,972
	-	78,999	78,972
Treasury and Proprietary Investments		209,372	94,665
Finance and treasury portfolio income, net		37.142	53,559
Direct investment income, net Income from co-investments, net		10,993	24,626
Share of profit from equity-accounted investees		34,536	27,694
Income from sale of assets		7,959	13,388
Leasing and operating income		15.793	7,753
Other income, net		15.089	19,910
Finance expenses - Repo and FI		(241,727)	(143,308)
Thance expenses - Repo and T		89,157	98,287
Total income		369,527	297,762
Other operating expenses	21 & 22	181,373	147,947
Finance expense - Term financing and others		62,468	48,798
Impairment allowances	23	20,459	3,310
Total expenses		264,300	200,055
Profit for the year		105,227	97,707
Attributable to:			
Shareholders of the Bank		102,863	90,253
Non-controlling interests		2,364	7,454
		105,227	97,707
Earnings per share			
Basic and diluted earnings per share (US cents)		2.95	2.65


Ghazi Faisal Ebrahim Alhajeri

Chairman

Hisham Alrayes

Chief Executive Officer & Board member

The accompanying notes 1 to 38 form an integral part of these consolidated financial statements.





CONSOLIDATED STATEMENT OF CHANGES IN OWNERS' EQUITY for the year ended 31 December 2023

8		<u>.</u>			
				Attribu	tabl
31 December 2023	Share capital	Treasury shares	Statutory reserve	Cashflow hedge reserve	res
Balance at 1 January 2023 (as previously reported) Prior year adjustment (note 38)	1,015,637 -	(105,598)	36,995	15. 	
Balance as at 1 January 2023 (re-stated)	1,015,637	(105,598)	36,995	8	
Profit for the year	-	-	-	- 10	
Fair value changes during the year	(<u>2</u> 0	2	(20)	(2,135)	(
Total recognised income and expense	-	8 7 8 ,	₹ .	(2,135)	(*
Issue of shares under incentive scheme Transfer to zakah and charity fund Dividends declared for 2022 Transfer to statutory reserve	-		- - - 10,523	50 -0 -0 -0 -0	
Purchase of treasury shares		(48,178)	*	12/1	
Sale of treasury shares Additional NCI without a change in	t o to	28,251	t u e		
control Reduction in NCl due to loss of control	<u>.</u>	1	¥	, = 3.	
Balance at 31 December 2023	1,015,637	(125,525)	47,518	(2,135)	(

^{*} Represents share of changes in reserves of equity accounted investee

The accompanying notes 1 to 38 form an integral part of these consolidated financial statements.



^{**} Includes non-controlling interest of US \$ 16,470 (2022: US Nil) classified under held for sale (not

US\$ 000's

e to shareholders of the Bank						
Other serve *	Investment fair value reserve	Retained earnings	Share grant reserve	Total	Non- Controlling Interests (NCI) **	Total owners' equity
					, and the second se	
=	(53,195)	95,831 (22,753)	6,930	996,600 (22,753)	74,794	1,071,394 (22,753)
		(22,700)		(22,700)		(22,700)
=	(53,195)	73,078	6,930	973,847	74,794	1,048,641
	-	102,863	-	102,863	2,364	105,227
13,612)	7,092	X 2 2	2	(8,655)	(542)	(9,197)
13,612)	7,092	102,863	·	94,208	1,822	96,030
3.70 P	3 2	:=	1,000	1,000	-	1,000
· - 2	X = 1	(1,000)	×	(1,000)	æ	(1,000)
3 . 72	3 ((56,261)	-	(56,261)	:=:	(56,261)
7 <u>2</u> 6	 	(10,523)	3	E	-	н
(EX	7 <u>—</u> 1	-	2	(48,178)	-	(48,178)
(= 2	X - 3	(2,326)	-	25,925	(=)	25,925
=	æ	5 4	-	en.	12,165	12,165
9 	-	-	벋	딸:	(3,960)	(3,960)
13,612)	(46,103)	105,831	7,930	989,541	84,821	1,074,362

e 37).

CONSOLIDATED STATEMENT OF CHANGES IN OWNERS' EQUITY for the year ended 31 December 2023 (continued)

31 December 2022
Balance at 1 January 2022
Profit for the year
Transfer on reclassification from FVTE to amortised cost
Fair value changes during the year
Transfer to income statement on disposal of sukuk
Total recognised income and expense
Bonus shares issued
Dividend declared
Purchase of treasury shares
Sale of treasury shares
Transfer to zakah and charity fund Transferred to income statement on deconsolidation of subsidiaries
Transfer to statutory reserve
Increased in NCI
Adjusted on deconsolidation of subsidiaries
Issue of shares under incentive scheme
Balance at 31 December 2022

*						
		Attribut	ab			
Share capital	Treasury shares	Statutory reserve	Ē			
1,000,637	(48,497)	27,970				
	5	₹.				
1=3:	-	=				
100	-	=				
-		=				
<u>a</u>	9	ì				
15,000	-	-				
5 - 5	. x					
=	(79,141)	8				
146	22,040	<u></u>				
-	=	=				
_	2	2				
VAS	*	9,025				
120	=	-,				
-	<u>=</u>	=				
)=C		-				
1,015,637	(105,598)	36,995				

The accompanying notes 1 to 38 form an integral part of these consolidated financial statements.



US\$ 000's

le to shareh	olders of the B	ank				
nvestment fair value reserve	Foreign currency translation reserve	Retained earnings	Share grant reserve	Total	Non- Controlling Interests (NCI)	Total owners' equity
1000110	1000110	carriingo	1000140	rotar	(1401)	equity
(28,561)	(70,266)	81,811	ε	963,094	205,027	1,168,121
1950	=	90,253	3 5 3	90,253	7,454	97,707
41,320	-	87.	(5)	41,320	-	41,320
(63,312)	-	-	8 3	(63,312)	(2,462)	(65,774)
(2,642)		2	(* = 1)	(2,642)	-	(2,642)
(24,634)		90,253		65,619	4,992	70,611
					~	
5.E.	-	(15,000)	(5)		-	-
055	-	(45,000)	2 5 .2	(45,000)	-	(45,000)
	8	8	()	(79,141)	<u> </u>	(79,141)
1/2 <u>00</u> 0	<u>~</u>	(5,725)	3 <u>8</u> 3	16,315	¥	16,315
22	¥	(1,483)	824	(1,483)	¥	(1,483)
(4	70,266	8		70,266	25 5	70,266
		(9,025)		5		2
% <u>~</u>	2	2	(<u>*</u>	~	6,492	6,492
9-	-	-	3 - 9	-	(141,717)	(141,717)
0-	-	-	6,930	6,930	-	6,930
(53,195)	땓	95,831	6,930	996,600	74,794	1,071,394

CONSOLIDATED STATEMENT OF CASH FLOWS

for the year ended 31 December 2023

US\$ 000's

	31 December 2023	31 December 2022
OPERATING ACTIVITIES		
Profit for the year	105,227	97,707
Adjustments for:		411140
Treasury and proprietary investments	(89,156)	(98,287)
Foreign exchange gain	(1,199)	(4,853)
Finance expense	62,468	48,798
Impairment allowances	20,459	3,310
Depreciation and amortisation	11,244	5,841
Changes in:	109,043	52,516
Placements with financial institutions (original maturities of more		
than 3 months)	404,308	(475,696)
Financing contracts	(37,473)	(169,271)
Receivables and other assets	(174,768)	(177,000)
CBB Reserve and restricted bank balance	(6,758)	(12,676)
Clients' funds	82,922	(93,462)
Customer Current accounts	72,463	(1,812)
Placements from financial institutions	(1,467,653)	1,520,053
Placements from non-financial institutions and individuals	(104,208)	290,646
Equity of investment account holders	2,237,332	(144,670)
Other liabilities	(148,170)	(113,660)
Net cash generated used operating activities	967,038	674,968
INVESTING ACTIVITIES		
Payments for purchase of equipment, net	(5,546)	(1,818)
(Purchase) / sale of proprietary and co-investments, net	(84,638)	30,441
Cash paid on acquisition of subsidiary, net	(5,654)	(7,112)
Cash transferred on deconsolidation of a subsidiary	(5,997)	(80,119)
Purchase of treasury portfolio, net	(196,717)	(467,860)
Profit received on treasury portfolio and other income	200,877	111,054
Proceeds from sale of investment in real estate	37,182	19,209
Dividends received from proprietary and co-investments	80,886	55,235
Payment for development of real estate asset	(12,026)	(65,809)
Net cash from I (used) in investing activities	8,367	(406,779)
FINANCING ACTIVITIES		
Term financing, net	198,820	215,998
Finance expense paid	(449,236)	(204,649)
Dividends paid	(58,400)	(44,818)
Purchase of treasury shares, net	(19,926)	(38,000)
Net cash used financing activities	(328,742)	(71,469)
Net increase in cash and cash equivalents during the year	646,663	196,720
Cash and cash equivalents at 1 January*	1,041,064	844,344
Cash and cash equivalents at 31 December	1,687,727	1,041,064
Only and and an include a survival and a survival a		
Cash and cash equivalents comprise:*		
Cash and balances with banks (excluding CBB Reserve balance and restricted cash)	300,736	787,479
Placements with financial institutions (original maturities of 3 months or	300,730	101,419
less)	1,386,991	253,585
	1,687,727	1.041.064
	.,501,121	1,541,004

^{*} net of expected credit loss of US\$ 27 thousand (31 December 2022: US\$ 11 thousand)
The accompanying notes 1 to 38 form an integral part of these consolidated financial statements.





CONSOLIDATED STATEMENT OF CHANGES IN RESTRICTED INVESTMENT ACCOUNTIES OF THE YEAR OF THE Y

24	Doo	am	hor	2023
31	Dec	em	per	ZUZ5

Company

Mena Real Estate Company KSCC Al Basha'er Fund Safana Investment (RIA 1) Shaden Real Estate Investment WLL (RIA 5)

Balanc	e at 1 Janua			
No. of units (000)	Average value per share US\$	Total US\$ 000's	Investment/ (withdrawal) US\$ 000's	Revaluation
150	0.33	50	(=)	ą
12	7.87	94	8926	3
1,247	2.65	3,305	-	(75
269	2.65	713	-	119
		4,162	970	44

31 December 2022

Company

Mena Real Estate Company KSCC Al Basha'er Fund Safana Investment (RIA 1) Shaden Real Estate Investment WLL (RIA 5)

Balanc	e at 1 Janua	ry 2022		
No. of Average units value per (000) share US\$		Total US\$ 000's	Investment/ (withdrawal) US\$ 000's	Revaluatio
450	0.00	F0		
150 12	0.33 7.87	50 94	i=:	
1,247	2.65	3,305	_	
269	2.65	713	, -	
200		4,162	5.000a)	

The accompanying notes 1 to 38 form an integral part of these consolidated financial statements.



JNTS

М	ovements o	luring the	Baland	e at 31 Dec 2023	ember		
٦	Gross income US\$ 000's	Dividends paid US\$ 000's	as an agent	Administration expenses US\$ 000's	No. of units (000)	Average value per share US\$	Total US\$ 000's
	<u> </u>		>				
-1	=	=	1941	-	150	0.33	50
-	1 <u>22</u>	1000	<u> </u>	-	12	7.87	94
)	=		-	s=.	1,219	2.65	3,230
)		-	. ¥	n=	314	2.65	832
1		.=:		-			4,206

Movements during the year				Balance at 31 December 2022			
n	Gross income US\$ 000's	paid	as an agent	Administration expenses US\$ 000's	No. of units (000)	Average value per share US\$	Total US\$ 000's
	3						
-	-	-		-	150	0.33	50
	2	=	12 7	-	12	7.87	94
- 2	-	-:	s - 25	\$ - \$	1,247	2.65	3,305
		-		2.70	269	2.65	713
	-			-	Ę	=	4,162



CONSOLIDATED STATEMENT OF SOURCES AND USES OF ZAKAH AND CHARITY FUND for the year ended 31 December 2023 US\$ 000's

	2023	2022
Sources of zakah and charity fund		
Contributions by the Group	2,471	2,531
Non-Sharia income (note 28)	278	88
Total sources	2,749	2,619
Uses of zakah and charity fund		
Contributions to charitable organisations	(2,120)	(1,903)
920		
Total uses	(2,120)	(1,903)
Surplus of sources over uses	629	716
Undistributed zakah and charity fund at beginning of the year	5,924	5,208
and a state of the	,	
Undistributed zakah and charity fund at 31 December (note 16)	6,553	5,924
Represented by:		
Zakah payable	1,647	753
Charity fund	4,906	5,171
	6.553	5.924

20

NOTES TO THE CONSOLIDATED FINANCIAL STATEMENTS for the year ended 31 December 2023

US\$ 000's

1 REPORTING ENTITY

GFH Financial Group BSC ("the Bank") was incorporated as Gulf Finance House BSC in 1999 in the Kingdom of Bahrain under Commercial Registration No. 44136 and operates under an Islamic Wholesale Investment Banking license issued by the Central Bank of Bahrain ("CBB"). The Bank's shares are listed on the Bahrain, Kuwait, Dubai and Abu Dhabi Financial Market Stock Exchanges. The Bank's sukuk certificates are listed on London Stock Exchange.

The Bank's activities are regulated by the CBB and supervised by a Shari'a Supervisory Board. The principal activities of the Bank include investment advisory services and investment transactions which comply with Islamic rules and principles determined by the Bank's Shari'a Supervisory Board.

The consolidated financial statements for the year comprise the results of the Bank and its material subsidiaries (together referred to as "the Group"). The significant subsidiaries of the Bank which consolidated in these financial statements are:

Investee name	Country of incorporation	Effective ownership interests as at 31 December 2023	Activities
GFH Partners Ltd	United Arab Emirates	100%	Investment
(formally known as GFH Capital Limited)			management
GFH Capital S.A.	Saudi Arabia	100%	Investment
			management
Khaleeji Bank BSC ('KHB')		85.14%	Islamic retail bank
GBCORP B.S.C (c)		62.91%	Investment firs
	Kingdom of Bahrain		(Islamic principles)
Al Areen Hotels W.L.L.		100%	Hospitality
			management
			services

The Bank has other SPE holding companies and subsidiaries, which are set up to supplement the activities of the Bank and its principal subsidiaries and hold assets and non-core operations which are not material to the group.



21

NOTES TO THE CONSOLIDATED FINANCIAL STATEMENTS for the year ended 31 December 2023

US\$ 000's

2 STATEMENT OF COMPLIANCE

The consolidated financial statements have been prepared in accordance with the Financial Accounting Standards ('FAS') issued by the Accounting and Auditing Organisation for Islamic Financial Institutions ("AAOIFI") and in conformity with Commercial Companies Law. In line with the requirement of AAOIFI and the Rulebook issued by CBB, for matters that are not covered by FAS, the Group uses guidance from the relevant IFRS Accounting Standards as issued by the International Accounting Standards Board (IFRS Accounting Standards).

3 BASIS OF MEASUREMENT

The consolidated financial statements are prepared on the historical cost basis except for the measurement at fair value of investment securities.

The Group classifies its expenses in the consolidated income statement by the nature of expense method. The consolidated financial statements are presented in United States Dollars (US\$), which is also the functional currency of the Group's operations. All financial information presented in US\$ has been rounded to the nearest thousands, except when otherwise indicated.

The preparation of consolidated financial statements requires the use of certain critical accounting estimates. It also requires management to exercise judgement in the process of applying the Group's accounting policies. Estimates and underlying assumptions are reviewed on an ongoing basis. Revisions to accounting estimates are recognised in the period in which the estimate is revised and in any future periods affected. Management believes that the underlying assumptions are appropriate and the Group's consolidated financial statements therefore present the financial position and results fairly. The areas involving a higher degree of judgement or complexity, or areas where assumptions and estimates are significant to the consolidated financial statements are disclosed in note 5.

The below paragraphs and tables describe the Group's significant lines of business and sources of revenue they are associated with.

Activities:

The Group's primary activities include:

- a) to provide investment opportunities and manage assets on behalf of its clients as an agent,
- b) to provide commercial banking services,
- c) to undertake targeted development and sale of infrastructure and real estate projects for enhanced returns, and
- d) to co-invest with clients and hold strategic proprietary assets as a principal. In addition, the Group also manages its treasury portfolio with the objective of earning higher returns from capital and money market opportunities.



NOTES TO THE CONSOLIDATED FINANCIAL STATEMENTS for the year ended 31 December 2023

US\$ 000's

3 BASIS OF MEASUREMENT (continued)

Segments:

To undertake the above activities, the Group has organised itself in the following operating segments units:

Investment banking	Investment banking segment focuses on private equity and asset management activities. Private equity activities include acquisition of interests in unlisted businesses at average prices with potential for growth. The Group acts as both a principal and an intermediary by acquiring, managing and realizing investments in investment assets for institutional and high net worth clients. The asset management unit is responsible for identifying and managing investments in income yielding real estate and leased assets in the target markets. Investment banking activities focuses on acquiring, managing and realizing investments to achieve and exceed benchmark returns. Investment banking activities produce fee-based, activity-based and asset-based income for the Group. Assets under this segment include investment banking receivables.		
Commercial banking	This includes all sharia compliant corporate banking and retail banking activities of the Group provided through the Group's subsidiary, Khaleeji Bank BSC. The subsidiary also manages its own treasury and proprietary investment book within this operating segment.		
Proprietary and treasury	All common costs and activities that are undertaken at the Group level, including treasury and residual proprietary and co-investment assets, is considered as part of the Proprietary and treasury activities of the Group.		

Each of the above operating segments, except commercial banking which is a separate subsidiary, has its own dedicated team of professionals and are supported by a common placement team and support units.

The strategic business units offer different products and services and are managed separately because they require different strategies for management and resource allocation within the Group. For each of the strategic business units, the Group's Board of Directors (chief operating decision makers) review internal management reports on a quarterly basis.

The performance of each operating segment is measured based on segment results and are reviewed by the management committee and the Board of Directors on a quarterly basis. Segment results is used to measure performance as management believes that such information is most relevant in evaluating the results of certain segments relative to other entities that operate within these industries. Inter-segment pricing, if any is determined on an arm's length basis.

The Group classifies directly attributable revenue and cost relating to transactions originating from respective segments as segment revenue and segment expenses respectively. Indirect costs is allocated based on cost drivers/factors that can be identified with the segment and/ or the related activities. The internal management reports are designed to reflect revenue and cost for respective segments which are measured against the budgeted figures. The unallocated revenues, expenses, assets and liabilities related to entity-wide corporate activities and treasury activities at the Group level. Expenses are not allocated to the business segment.



GFH Financial Group BSC

NOTES TO THE CONSOLIDATED FINANCIAL STATEMENTS for the year ended 31 December 2023

US\$ 000's

3 BASIS OF MEASUREMENT (continued)
Sources of revenue:

The Group primarily earns its revenue from the following sources and presents its statement of income accordingly:

Activity/ Source	Products	Types of revenue
Investment banking	Deal-by-deal offerings of private equity, income yielding asset opportunities	Deal related income, earned by the Group from structuring and sale of assets. Fee based income, in the nature of management fees, performance fee, acquisition fee and exit fee which are contractual in nature
Commercial banking	Islamic Shari'ah compliant corporate, institutional and retail banking financing and cash management products and services	Financing income, fees and investment income (net of direct funding costs)
Proprietary investments	Proprietary investments comprise the Group's strategic investment exposure. This also includes equity -accounted investees where the Bank has significant influence	Includes dividends, gain / (loss) on sale and remeasurement of proprietary investments and share of profit / (loss) of equity accounted investees Income from restructuring of liabilities and funding arrangements are also considered as income from proprietary investments
Co-investment	Represent the Group's co- investment along with its clients in the products promoted by the Group	Dividends and gain / (loss) on co- investments of the Bank
Sale of assets	Proprietary holdings of real estate for direct sale, development and sale, and/ or rental yields. This also includes the group's holding or participation in leisure and hospitality assets.	Development and sale income arises from development and real estate projects of the Group based on percentage of completion (POC) method. Leasing and operating income, from rental and other ancillary income from investment in real estate and other assets.
Treasury operations	Represents the Bank's liquidity management operations, including its fund raising and deployment activities to earn a commercial profit margin.	Income arising from the deployment of the Bank's excess liquidity, through but not limited to short term placements with bank and financial institutions, money market instruments, capital market and other related treasury investments.

24

NOTES TO THE CONSOLIDATED FINANCIAL STATEMENTS for the year ended 31 December 2023

US\$ 000's

4 SIGNIFICANT ACCOUNTING POLICIES

The significant accounting policies applied in the preparation of these consolidated financial statements are set out below. These accounting policies have been applied consistently to all periods presented in the consolidated financial statements and have been consistently applied by the Group.

(a) New standards, amendments, and interpretations effective for annual periods beginning on or after 1 January 2023

The following new standards and amendments to standards are effective for financial years beginning on or after 1 January 2023 with an option to early adopt. However, the Group has not early adopted any of these standards.

(i) FAS 39 Financial Reporting for Zakah

AAOIFI has issued FAS 39 Financial Reporting for Zakah in 2021. The objective of this standard is to establish principles of financial reporting related to Zakah attributable to different stakeholders of an Islamic financial Institution. This standard supersedes FAS 9 Zakah and is effective for the financial reporting periods beginning on or after 1 January 2023.

This standard shall apply to institution with regard to the recognition, presentation and disclosure of Zakah attributable to relevant stakeholders. While computation of Zakah shall be applicable individually to each institution within the Group, this standard shall be applicable on all consolidated and separate / standalone financial statements of an institution.

This standard does not prescribe the method for determining the Zakah base and measuring Zakah due for a period. An institution shall refer to relevant authoritative guidance for determination of Zakah base and to measure Zakah due for the period. (for example: AAOIFI Shari'a standard 35 Zakah, regulatory requirements or guidance from Shari'a supervisory board, as applicable).

An institution obliged to pay Zakah by law or by virtue of its constitution documents shall recognise current Zakah due for the period as an expense in its financial statements. Where Zakah is not required to be paid by law or by virtue of its constitution documents, and where the institution is considered as an agent to pay Zakah on behalf of certain stakeholders, any amount paid in respect of Zakah shall be adjusted with the equity of the relevant stakeholders.

The Group does not have any obligation to pay Zakah as per its constitutional documents but only pays Zakah on undistributed profits as an agent on behalf of its shareholders. The Group has adopted this standard and has provided the necessary additional disclosures in its annual financial statements (refer notes 27).

(ii) FAS 41 Interim financial reporting

This standard prescribes the principles for the preparation of condensed interim financial information and the relevant presentation and disclosure requirements, emphasizing the minimum disclosures specific to Islamic financial institutions in line with various financial accounting standards issued by AAOIFI. This standard is also applicable to the institutions which prepare a complete set of financial statements at interim reporting dates in line with the respective FAS's.

This standard is effective for financial statements for the period beginning on or after 1 January 2023. The Group has adopted this standard for the basis of preparation of its condensed consolidated interim financial information. The adoption of this standard did not have any significant impact on the Group's interim financial information.

(iii) FAS 44 Determining Control of Assets and Business

AAOIFI has issued FAS 44 "Determining Control of Assets and Business" on 31 December 2023, applicable with immediate effect. The objective of this standard is to establish clear and consistent principles for assessing whether and when an institution controls an asset or a business, both in the context of participatory structures and for consolidation purposes.



25

NOTES TO THE CONSOLIDATED FINANCIAL STATEMENTS for the year ended 31 December 2023

US\$ 000's

4 SIGNIFICANT ACCOUNTING POLICIES (continued)

This standard is applicable to all Islamic financial institutions ("IFIs") and entities who are party to the Sharia compliant transactions and structures (as allowed by the respective regulatory and reporting framework). This standard covers both on-balance sheet and off-balance sheet arrangements, including participatory structures like mudaraba, musharaka, and sukuk. The assessment of control is relevant across various accounting policies of the Group, including but not limited to consolidation of subsidiaries, recognition and de-recognition of various financial assets and participatory investment structures.

The Group has assessed the revised framework for control assessment provided by FAS 44 and does not expect any significant impact on its previously assessed control conclusions on the adoption of this standard. However, the Groups accounting policies and disclosures have been revised to be consistent with the revised definitions and principles clarified under FAS 44

(b) New standards, amendments, and interpretations issued but not yet effective

(i) FAS 1 General Presentation and Disclosures in the Financial Statements

AAOIFI has issued the revised FAS 1 General Presentation and Disclosures in the Financial Statements in 2021. This standard describes and improves the overall presentation and disclosure requirements prescribed in line with the global best practices and supersedes the earlier FAS 1. It is applicable to all the Islamic Financial Institutions and other institutions following AAOIFI FAS's. This standard is effective for the financial reporting periods beginning on or after 1 January 2024 with an option to early adopt.

The revision of FAS 1 is in line with the modifications made to the AAOIFI conceptual framework for financial reporting.

Some of the significant revisions to the standard are as follows:

- a) Revised conceptual framework is now integral part of the AAOIFI FAS's;
- b) Definition of Quassi equity is introduced;
- c) Definitions have been modified and improved;
- d) Concept of comprehensive income has been introduced;
- e) Institutions other than Banking institutions are allowed to classify assets and liabilities as current and
- f) Disclosure of Zakah and Charity have been relocated to the notes;
- g) True and fair override has been introduced;
- h) Treatment for change in accounting policies, change in estimates and correction of errors has been introduced;
- i) Disclosures of related parties, subsequent events and going concern have been improved;
- j) Improvement in reporting for foreign currency, segment reporting;
- k) Presentation and disclosure requirements have been divided into three parts. First part is applicable to all institutions, second part is applicable only to banks and similar IFI's and third part prescribes the authoritative status, effective date an amendments to other AAOIFI FAS's; and
- 1) The illustrative financial statements are not part of this standard and will be issued separately.

The Group is assessing the impact of adoption of this standard and expects changes in certain presentation and disclosures in its consolidated financial statement in line with the wider market practice.

(ii) FAS 45: Quasi-Equity (Including Investment Accounts)

AAOIFI has issued Financial Accounting Standard (FAS) 45 "Quasi-Equity (Including Investment Accounts)" during 2023. The objective of this standard is to establish the principles for identifying, measuring, and presenting "quasi-equity" instruments in the financial statements of Islamic Financial Institutions "IFIs".



26

NOTES TO THE CONSOLIDATED FINANCIAL STATEMENTS for the year ended 31 December 2023

US\$ 000's

4 SIGNIFICANT ACCOUNTING POLICIES (continued)

The standard prescribes the principles of financial reporting to participatory investment instruments (including investment accounts) in which an IFI controls underlying assets (mostly, as working partner), on behalf of the stakeholders other than owner's equity. This standard provides the overall criteria for on-balance sheet accounting for participatory investment instruments and quasi-equity, as well as, pooling, recognition, derecognition, measurement, presentation and disclosure for quasi-equity.

This standard shall be effective for the financial reporting periods beginning on or after 1 January 2026 with an option to early adopt.

The Group does not expect any significant impact on the adoption of this standard.

(iii) FAS 46: Off-Balance-Sheet Assets Under Management

AAOIFI has issued Financial Accounting Standard ("FAS") 46 "Off-Balance-Sheet Assets Under Management" during 2023. The objective of this standard is to establish principles and rules for recognition, measurement, disclosure, and derecognition of off-balance-sheet assets under management, based on Shari'a and international best practices. The standard aims to improve transparency, comparability, accountability, and governance of financial reporting related to off-balance-sheet assets under management.

This standard is applicable to all IFIs with fiduciary responsibilities over asset(s) without control, except for the following:

- The participants' Takaful fund and / or participants' investment fund of a Takaful institution; and
- An investment fund managed by an institution, being a separate legal entity, which is subject to financial reporting in line with the requirements of the respective AAOIFI FAS.

This standard shall be effective for the financial reporting periods beginning on or after 1 January 2026 with an option to early adopt.

This standard shall be effective for the financial periods beginning on or after 1 January 2026 with an option to early adopt. This standard shall be adopted at the same time as adoption of FAS 45 "Quasi-Equity (Including Investment Accounts)".

The Group does not expect any significant impact on the adoption of this standard.

(iv) FAS 47: Transfer of Assets Between Investment Pools

AAOIFI has issued Financial Accounting Standard ("FAS") 47 "Transfer of Assets Between Investment Pools" during 2023. The objective of this standard is to establish guidance on the accounting treatment and disclosures for transfers of assets between investment pools that are managed by the same institution or its related parties. The standard applies to transfers of assets that are not part of a business combination, a disposal of a business, or a restructuring of an institution.

The standard defines an investment pool as a group of assets that are managed together to achieve a common investment objective, such as a fund, a portfolio, or a trust. The standard also defines a transfer of assets as a transaction or event that results in a change in the legal ownership or economic substance of the assets, such as a sale, a contribution, a distribution, or a reclassification.

The transfer of assets between investment pools should be accounted for based on the substance of the transaction and the terms and conditions of the transfer agreement. The standard classifies transfers of assets into three categories: transfers at fair value, transfers at carrying amount, and transfers at other than fair value or carrying amount. The standard also specifies the disclosure requirements for transfers of assets between investment pools.

This standard shall be effective for the financial periods beginning on or after 1 January 2026 with an option to early adopt.



27

NOTES TO THE CONSOLIDATED FINANCIAL STATEMENTS

for the year ended 31 December 2023

US\$ 000's

4 SIGNIFICANT ACCOUNTING POLICIES (continued)

(c) Basis of consolidation

(i) Business combinations

Business combinations are accounted for using the acquisition method as at the acquisition date, which is the date on which control is transferred to the Group. Control is the power to govern the financial and operating policies of an entity so as to obtain benefits from its activities. In assessing control, the Group takes into consideration potential voting rights that are currently exercisable.

The Group measures goodwill at the acquisition date as:

- the fair value of the consideration transferred; plus
- the recognised amount of any non-controlling interest in the acquiree; plus
- if the business combination achieved in stages, the fair value of the pre-existing equity interest in the acquiree; less
- the net recognised amount (generally fair value) of the identifiable assets acquired and liabilities assumed.

When the excess is negative, a bargain purchase gain is recognised immediately in the consolidated income statement.

The consideration transferred does not include amounts related to settlement of pre-existing relationships. Such amounts are generally recognised in the consolidated income statement. Transaction costs, other than those associated with the issue of debt or equity securities, that the Group incurs in connection with a business combination are expensed as incurred.

Any contingent consideration payable is measured at fair value at the acquisition date. If the contingent consideration is classified as equity, then it is not re-measured and settlement is accounted within equity. Otherwise subsequent changes in the fair value of the contingent consideration are recognised in the consolidated income statement.

(ii) Subsidiaries

Subsidiaries are those enterprises (including special purpose entities) controlled by the Bank. The Group controls a business if, and only if, it has a) power over the business b) exposure, or rights, to variable returns from its involvement with the business; and c) the ability to use its power over the business to affect the amount of the institution's returns.

Power is presumed when an entity directly, or indirectly through its subsidiaries, holds more than 50% of the voting rights. Where the Group has less than majority voting rights, control may exist through a) agreement with other shareholders or the business itself; b) rights arising from other contractual arrangements; c) the institution's voting rights (de facto power); d) potential voting rights; or e) a combination thereof.

The Group considers only substantive voting rights in its assessment of whether it has power over a business. In order to be substantive, rights need to be exercisable when relevant decisions are required to be made and the holder of such rights must have the practical ability to exercise those rights. When making an assessment of whether the Group controls a business, it considers the voting and other rights emanating from the investment in the business duly funded by the Group itself and its equity of investment accountholders.



28

NOTES TO THE CONSOLIDATED FINANCIAL STATEMENTS for the year ended 31 December 2023

US\$ 000's

- 4 SIGNIFICANT ACCOUNTING POLICIES (continued)
- (c) Basis of consolidation (continued)

(iii) Non-controlling interests (NCI)

NCI are measured at their proportionate share of the acquiree's identifiable net assets at the date of acquisition. If less than 100% of a subsidiary is acquired, then the Group elects on a transaction-by-transaction basis to measure non-controlling interests either at:

- Fair value at the date of acquisition, which means that goodwill, or the gain on a bargain purchase, includes a portion attributable to ordinary non-controlling interests; or
- the holders' proportionate interest in the recognised amount of the identifiable net assets of the acquire, which means that goodwill recognised, or the gain on a bargain purchase, relates only to the controlling interest acquired.

Changes in the Group's interest in a subsidiary that do not result in a loss of control are accounted for as equity transactions.

(iv) Special purpose entities

Special purpose entities (SPEs) are entities that are created to accomplish a narrow and well-defined objective such as the securitisation of particular assets, or the execution of a specific borrowing or investment transaction and usually voting rights are relevant for the operating of such entities. An investor that has decision-making power over an investee and exposure to variability of returns determines whether it acts as a principal or as an agent to determine whether there is a linkage between power and returns. The Group in its ordinary course of business may manage an asset or a business for the benefit of stakeholders other than its equity holders through an agency (usually investment agency) or similar arrangement. Control does not include situations whereby the institution has the power, but such power is exercisable in a fiduciary capacity, and not for the variable returns to the institution itself. Performance incentives receivable by an agent are in a fiduciary capacity, and hence not considered to be variable returns for the purpose of control assessment

The Group in its fiduciary capacity manages and administers assets held in trust and other investment vehicles on behalf of investors. The financial statements of these entities are usually not included in these consolidated financial statements. Information about the Group's fiduciary assets under management is set out in note 25. For the purpose of reporting assets under management, the gross value of assets managed are considered.

(v) Loss of control

When the Group losses control over a subsidiary, it derecognises the assets and liabilities of the subsidiary, any non-controlling interests and the other components of equity. Any surplus or deficit arising on the loss of control is recognised in consolidated income statement. Any interest retained in the former subsidiary, is measured at fair value when control is lost. Subsequently it is accounted for as an equity-accounted investee or in accordance with the Group's accounting policy for investment securities depending on the level of influence retained.



29

NOTES TO THE CONSOLIDATED FINANCIAL STATEMENTS

for the year ended 31 December 2023

US\$ 000's

- 4 SIGNIFICANT ACCOUNTING POLICIES (continued)
- (c) Basis of consolidation (continued)

(vi) Equity accounted investees

This comprise investment in associates and joint ventures. Associates are those entities in which the Group has significant influence, but not control or joint control, over the financial and operating policies. Significant influence is presumed to exits when the Group holds between 20% and 50% of the voting power of another entity. A joint venture is an arrangement in which the Group has joint control, where the Group has rights to the net assets of the arrangement, rather than rights to its assets and obligations for its liabilities.

Associates and Joint venters are accounted for under equity method. These are initially recognised at cost and the carrying amount is increased or decreased to recognise the investor's share of the profit or loss of the investees after the date of acquisition. Distributions received from an investees reduce the carrying amount of the investment. Adjustments to the carrying amount may also be necessary for changes in the investor's proportionate interest in the investees arising from changes in the investee's equity. When the

Group's share of losses exceeds its interest in an equity-accounted investees, the Group's carrying amount is reduced to nil and recognition of further losses is discontinued except to the extent that the Group has incurred legal or constructive obligations or made payments on behalf of the equity-accounted investees. Equity accounting is discontinued when an associate is classified as held-for-sale.

(vii) Transactions eliminated on consolidation and equity accounting

Intra-group balances and transactions, and any unrealised income and expenses (except for foreign currency translation gains or losses) from intra-group transactions with subsidiaries are eliminated in preparing the consolidated financial statements. Intra-group gains on transactions between the Group and its equity-accounted investees are eliminated to the extent of the Group's interest in the investees. Unrealised losses are also eliminated in the same way as unrealised gains, but only to the extent that there is no evidence of impairment. Accounting policies of the subsidiaries and equity- accounted investees have been changed where necessary to ensure consistency with the policies adopted by the Group.

(d) Assets held-for-sale

Classification

Non-current assets, or disposal groups comprising assets and liabilities, are classified as held-for-sale if it is highly probable that they will be recovered primarily through sale rather than through continuing use within twelve months. A subsidiary acquired exclusively with a view to resale is classified as disposal group held-for-sale and income and expense from its operations are presented as part of discontinued operation.

Measurement

Such assets, or disposal groups, are generally measured at the lower of their carrying amount and fair value less costs to sell. Any impairment loss on a disposal group is allocated first to goodwill, and then to the remaining assets and liabilities on a pro-rata basis, except that no loss is allocated to inventories, financial assets, deferred tax assets, employee benefit assets, investment property or biological assets, which continue to be measured in accordance with the Group's other accounting policies. Impairment losses on initial classification as held-for-sale or held-for-distribution and subsequent gains and losses on re-measurement are recognised in profit or loss. Once classified as held-for-sale, intangible assets and property, plant and equipment are no longer amortised or depreciated, and any equity-accounted investee is no longer equity accounted.

If the criteria for classification as held for sale are no longer met, the entity shall cease to classify the asset (or disposal group) as held for sale and shall measure the asset at the lower of its carrying amount before the asset (or disposal group) was classified as held-for-sale, adjusted for any depreciation, amortisation or revaluations that would have been recognised had the asset (or disposal group) not been classified as held-for-sale and its recoverable amount at the date of the subsequent decision not to sell.



30

NOTES TO THE CONSOLIDATED FINANCIAL STATEMENTS

for the year ended 31 December 2023

US\$ 000's

4 SIGNIFICANT ACCOUNTING POLICIES (continued)

(e) Foreign currency transactions

(i) Functional and presentation currency

Items included in the consolidated financial statements are measured using the currency of the primary economic environment in which the entity operates (the functional currency). The consolidated financial statements are presented in US dollars, which is the Group's functional and presentation currency.

(ii) Transactions and balances

Transactions in foreign currencies are translated into the functional currency using the spot exchange rates prevailing at the dates of the transactions. Monetary assets and liabilities denominated in foreign currencies at the reporting date are translated into the functional currency at the spot exchange rate at the reporting date.

Non-monetary items that are measured based on historical cost in a foreign currency are translated using the spot exchange rate at the date of the transactions. Foreign exchange gains and losses resulting from the settlement of such transactions and from the translation at year-end exchange rates of monetary assets and liabilities denominated in foreign currencies are recognised in the income statement. Translation differences on non-monetary items carried at their fair value, such as certain equity securities measured at fair value through equity, are included in investments fair value reserve.

(iii) Foreign operations

The assets and liabilities of foreign operations, including goodwill and fair value adjustments arising on acquisition are translated into US\$ at exchange rates at the reporting date. The income and expenses of foreign operations are translated into US\$ at the exchange rates at the date of the transactions. Foreign currency differences are accumulated into foreign currency translation reserve in owners' equity, except to the extent the translation difference is allocated to NCI.

When foreign operation is disposed of in its entirety such that control is lost, cumulative amount in the translation reserve is reclassified to consolidated income statement as part of the gain or loss on disposal.

(f) Offsetting of financing instruments

Financial assets and liabilities are offset and the net amount presented in the consolidated statement of financial position when, and only when, the Group has a legal right to set off the recognised amounts and it intends either to settle on a net basis or to realise the asset and settle the liability simultaneously. Income and expense are presented on a net basis only when permitted under AAOIFI, or for gains and losses arising from a group of similar transactions.

(g) Investment securities

Investment securities are categorised as proprietary investments, co-investments and treasury portfolio. (refer note 3 for categorisation).

Investment securities comprise debt type and equity type instruments but exclude investment in subsidiaries and equity-accounted investees (note 4 (c) (ii) and (vi)).

(i) Categorization and classification

The classification and measurement approach for investments in sukuk, shares and similar instruments that reflects the business model in which such investments are managed and the underlying cash flow characteristics. Under the standard, each investment is to be categorized as either investment in:

- i) equity-type instruments
- ii) debt-type instruments, including:
 - monetary debt-type instruments; and
 - non-monetary debt-type instruments.
- ii) other investment instruments

Unless irrevocable initial recognition choices as per the standard are exercised, an institution shall classify investments as subsequently measured at either of:

- amortised cost;
- · fair value through equity (FVTE) or
- fair value through income statement (FVTIS), on the basis of both:
- the Group's business model for managing the investments; and
- the expected cash flow characteristics of the investment in line with the nature of the underlying Islamic finance contracts.



31

NOTES TO THE CONSOLIDATED FINANCIAL STATEMENTS for the year ended 31 December 2023

US\$ 000's

- 4 SIGNIFICANT ACCOUNTING POLICIES (continued)
- (g) Investment securities (continued)

(ii) Recognition and de-recognition

Investment securities are recognised at the trade date i.e. the date that the Group commits to purchase or sell the asset, at which date the Group becomes party to the contractual provisions of the instrument. Investment securities are derecognised when the rights to receive cash flows from the financial assets have expired or where the Group has transferred substantially all risk and rewards of ownership.

(iii) Measurement

Investment securities are measured initially at fair value plus, except for investment securities carried at FVTIS, transaction costs that are directly attributable to its acquisition or issue.

Subsequent to initial recognition, investments carried at FVTIS and FVTE are re-measured to fair value. Gains and losses arising from a change in the fair value of investments carried at FVTIS are recognised in the consolidated income statement in the period in which they arise. Gains and losses arising from a change in the fair value of investments carried at FVTE are recognised in the consolidated statement of changes in owners equity and presented in a separate investment fair value reserve in equity.

The fair value gains / (losses) are recognised taking into consideration the split between portions related to owners' equity and equity of investment account holders. When the investments carried at FVTE are sold, impaired, collected or otherwise disposed of, the cumulative gain or loss previously recognised in the statement of changes in owners' equity is transferred to the income statement.

Investments at FVTE where the entity is unable to determine a reliable measure of fair value on a continuing basis, such as investments that do not have a quoted market price or there are no other appropriate methods from which to derive reliable fair values, are stated at cost less impairment allowances.

(iv) Measurement principles

Amortised cost measurement

The amortised cost of a financial asset or liability is the amount at which the financial asset or liability is measured at initial recognition, minus capital repayments, plus or minus the cumulative amortisation using the effective profit method of any difference between the initial amount recognised and the maturity amount, minus any reduction (directly or through use of an allowance account) for impairment or uncollectibility. The calculation of the effective profit rate includes all fees and points paid or received that are an integral part of the effective profit rate.

Fair value measurement

Fair value is the amount for which an asset could be exchanged, or a liability settled, between knowledgeable, willing parties in an arm's length transaction on the measurement date. When available, the Group measures the fair value of an instrument using quoted prices in an active market for that instrument. A market is regarded as active if quoted prices are readily and regularly available and represent actual and regularly occurring market transactions on an arm's length basis.

The best evidence of the fair value of a financial instrument on initial recognition is normally the transaction price – i.e. the fair value of the consideration given or received.

If a market for a financial instrument is not active, the Group establishes fair value using a valuation technique. Valuation techniques include using recent arm's length transactions between knowledgeable, willing parties (if available), discounted cash flow analyses, price / earnings multiples and other valuation models with accepted economic methodologies for pricing financial instruments.

Some or all of the inputs into these models may not be market observable, but are estimated based on assumptions. Inputs to valuation techniques reasonably represent market expectations and measures of the risk-return factors inherent in the financial instrument.



32

NOTES TO THE CONSOLIDATED FINANCIAL STATEMENTS for the year ended 31 December 2023

US\$ 000's

- 4 SIGNIFICANT ACCOUNTING POLICIES (continued)
- (g) Investment securities (continued)
- (iv) Measurement principles (continued)

Fair value estimates involve uncertainties and matters of significant judgement and therefore, cannot be determined with precision. There is no certainty about future events (such as continued operating profits and financial strengths). It is reasonably possible, based on existing knowledge, that outcomes within the next financial year that are different from assumptions could require a material adjustment to the carrying amount of the investments.

The fair value of a financial liability with a demand feature (e.g. a demand deposit) is not less than the amount payable on demand, discounted from the first date on which the amount could be required to be paid.

The Group recognises transfers between levels of the fair value hierarchy as of the end of the reporting period during which the change has occurred.

(h) Financing contracts

Financing contracts comprise Shari'a compliant financing contracts with fixed or determinable payments. These include financing provided through Murabaha, Musharaka, Istisna and Wakala contracts. Financing contracts are recognised on the date at which they are originated and are carried at their amortised cost less impairment allowances, if any.

(i) Assets acquired for leasing

Assets acquired for leasing (Ijarah Muntahia Bittamleek) comprise finance lease assets which are stated at cost less accumulated depreciation and any impairment in value. Under the terms of lease, the legal title of the asset passes to the lessee at the end of the lease term, provided that all lease instalments are settled. Depreciation is calculated on a straight-line basis at rates that systematically reduce the cost of the leased assets over the period of the lease. The Group assesses at each reporting date whether there is objective evidence that the assets acquired for leasing are impaired. Impairment losses are measured as the difference between the carrying amount of the asset (including lease rental receivables) and the estimated recoverable amount. Impairment losses, if any, are recognised in the consolidated income statement.

(i) Placements with and from financial and other institutions

These comprise placements made with/ from financial and other institutions under shari'a compliant contracts. Placements are usually short term in nature and are stated at their amortised cost.

(k) Cash and cash equivalents

For the purpose of consolidated statement of cash flows, cash and cash equivalents comprise cash on hand, bank balances and placements with financial institutions) with original maturities of three months or less when acquired that are subject to insignificant risk of changes in their fair value, and are used by the Group in the management of its short-term commitments. Bank balances that are restricted and not available for day-to-day operations of the Group are not included in cash and cash equivalents.

(I) Derivatives held for risk management purposes and hedge accounting.

Derivatives held for risk management purposes include all derivative assets and liabilities that are not classified as trading assets or liabilities. All derivatives are measured at fair value in the statement of financial position.

The Group designates certain derivatives held for risk management as hedging instruments in qualifying hedging relationships.



33

NOTES TO THE CONSOLIDATED FINANCIAL STATEMENTS

for the year ended 31 December 2023

US\$ 000's

- 4 SIGNIFICANT ACCOUNTING POLICIES (continued)
- (I) Derivatives held for risk management purposes and hedge accounting (continued)

Policy applicable generally to hedging relationships

On initial designation of the hedge, the Group formally documents the relationship between the hedging instruments and hedged items, including the risk management objective and strategy in undertaking the hedge, together with the method that will be used to assess the effectiveness of the hedging relationship. The Group makes an assessment, both on inception of the hedging relationship and on an ongoing basis, of whether the hedging instruments are expected to be highly effective in offsetting the changes in the fair value or cash flows of the respective hedged items during the period for which the hedge is designated, and whether the actual results of each hedge are within a identified. For a cash flow hedge of a forecast transaction, the Group makes an assessment of whether the forecast transaction is highly probable to occur and presents an exposure to variations in cash flows that could ultimately affect profit or loss.

The Group normally designates a portion of the cash flows of a financial instrument for cash flow or fair value changes attributable to a benchmark profit rate risk, if the portion is separately identifiable and reliably measurable.

i. Fair value hedges

When a derivative is designated as the hedging instrument in a hedge of the change in fair value of a recognised asset or liability or a firm commitment that could affect profit or loss, changes in the fair value of the derivative are recognised immediately in profit or loss. The change in fair value of the hedged item attributable to the hedged risk is recognised in profit or loss. If the hedged item would otherwise be measured at cost or amortised cost, then its carrying amount is adjusted accordingly.

If the hedging derivative expires or is sold, terminated or exercised, or the hedge no longer meets the criteria for fair value hedge accounting, or the hedge designation is revoked, then hedge accounting is discontinued prospectively.

Any adjustment up to the point of discontinuation to a hedged item for which the effective profit method is used is amortised to profit or loss as an adjustment to the recalculated effective profit rate of the item over its remaining life. On hedge discontinuation, any hedging adjustment made previously to a hedged financial instrument for which the effective profit method is used is amortised to profit or loss by adjusting the effective profit rate of the hedged item from the date on which amortisation begins. If the hedged item is derecognised, then the adjustment is recognised immediately in profit or loss when the item is derecognised.

ii. Cash flow hedges

When a derivative is designated as the hedging instrument in a hedge of the variability in cash flows attributable to a particular risk associated with a recognised asset or liability or highly probable forecast transaction that could affect profit or loss, the effective portion of changes in the fair value of the derivative is recognised in equity and presented in the hedging reserve within equity. Any ineffective portion of changes in the fair value of the derivative is recognised immediately in profit or loss. The amount recognised in the hedging reserve is reclassified from equity to profit or loss as a reclassification adjustment in the same period as the hedged cash flows affect profit or loss, and in the same line item in the statement of profit or loss and equity.

If the hedging derivative expires or is sold, terminated or exercised, or the hedge no longer meets the criteria for cash flow hedge accounting, or the hedge designation is revoked, then hedge accounting is discontinued prospectively. If the hedged cash flows are no longer expected to occur, then the Group immediately reclassifies the amount in the hedging reserve from equity to profit or loss. For terminated hedging relationships, if the hedged cash flows are still expected to occur, then the amount accumulated in the hedging reserve is not reclassified until the hedged cash flows affect profit or loss; if the hedged cash flows are expected to affect profit or loss in multiple reporting periods, then the Group reclassifies the amount in the hedging reserve from equity to profit or loss on a straight-line basis.



34

NOTES TO THE CONSOLIDATED FINANCIAL STATEMENTS

for the year ended 31 December 2023

US\$ 000's

- 4 SIGNIFICANT ACCOUNTING POLICIES (continued)
- (I) Derivatives held for risk management purposes and hedge accounting (continued)

Other non-trading derivatives

Other non-trading derivatives are recognised on balance sheet at fair value. If a derivative is not held for trading, and is not designated in a qualifying hedging relationship, then all changes in its fair value are recognised immediately in profit or loss as a component of net income from other financial instruments at FVTIS.

(m) Investment property

Investment property comprise land plots and buildings. Investment property is property held to earn rental income or for capital appreciation or both but not for sale in the ordinary course of business, use in the supply of services or for administrative purposes. Investment property is measured initially at cost, including directly attributable expenses. Subsequent to initial recognition, investment property is carried at cost less accumulated depreciation and accumulated impairment allowances (if any). Land is not depreciated, and building is depreciated over the period of 30 to 45 years.

A property is transferred to investment property when, there is change in use, evidenced by: end of owner-occupation, for a transfer from owner-occupied property to investment property; or commencement of an operating ijara to another party, for a transfer from a development property to investment property.

Further, an investment property is transferred to development property when, there is a change in use, evidenced by:

commencement of own use, for a transfer from investment property to owner-occupied property; commencement of development with a view to sale, for a transfer from investment in real estate to development property.

An investment property is derecognised upon disposal or when the investment property is permanently withdrawn from use and no future economic benefits are expected from the disposal. Any gain or loss arising on derecognition of the property (calculated as the difference between the net disposal proceeds and the carrying amount of the asset) is included in the consolidated income statement in the period in which the property is derecognised.

(n) Development properties

Development properties are properties held for sale or development and sale in the ordinary course of business. Development properties are measured at the lower of cost and net realisable value.

(o) Property and equipment

Property and equipment is stated at cost less accumulated depreciation and accumulated impairment losses, if any. Cost includes the cost of replacing part of the property, plant and equipment and borrowing costs for long-term construction projection if the recognition criteria are met. All other repair and maintenance costs are recognised in the consolidated income statement as incurred.

Depreciation is calculated to write off the cost of items of property, plant and equipment less their estimated residual values using the straight line method over their estimated useful lives, and is generally recognised in the consolidated income statement.

The estimated useful lives of property and equipment of the industrial business assets are as follows:

 $\begin{array}{lll} \mbox{Buildings and infrastructure on lease hold} & 30-50 \mbox{ years} \\ \mbox{Computers} & 3-5 \mbox{ years} \\ \mbox{Furniture and fixtures} & 5-8 \mbox{ years} \\ \mbox{Motor vehicles} & 4-5 \mbox{ years} \\ \end{array}$

The carrying values of property and equipment are reviewed for impairment when events or changes in circumstances indicate the carrying values may not be recoverable. If any such indication exists and where



35

NOTES TO THE CONSOLIDATED FINANCIAL STATEMENTS for the year ended 31 December 2023

US\$ 000's

- 4 SIGNIFICANT ACCOUNTING POLICIES (continued)
- (o) Property and equipment (continued)

the carrying values exceed the estimated recoverable amounts, the assets are written down to their recoverable amounts, being the higher of the fair value less costs to sell and their value in use.

An item of property and equipment is derecognised on disposal or when no future economic benefits are expected from its use or disposal. Any gain or loss arising on derecognition of the asset is recognised in the consolidated statement of income in the year of derecognition.

The assets' residual values, useful lives and methods of depreciation are reviewed annually and adjusted prospectively if appropriate.

(p) Intangible assets

Goodwill

Goodwill that arises on the acquisition of subsidiaries is measured at cost less accumulated impairment losses.

Other Intangible assets

Intangible assets acquired separately are initially measured at cost. The cost of intangible assets acquired in a business combination are their fair values as at the date of acquisition. Subsequently, intangible assets are recognised at cost less any accumulated amortisation and accumulated impairment losses. Internally generated intangible assets, excluding capitalised development costs, are not capitalised and expenditure is recognised in the consolidated income statement in the period in which the expenditure is incurred. The useful lives of intangible assets are assessed to be either finite or indefinite.

Intangible assets with finite lives are amortised over the useful economic life of ten years and assessed for impairment whenever there is an indication that the intangible asset may be impaired. The amortisation period and the amortisation method for an intangible asset with a finite useful life is reviewed at each reporting date. Changes in the expected useful life or the expected pattern of consumption of future economic benefits embodied in the asset is accounted for by changing the amortisation period or method, as appropriate, and are treated as changes in accounting estimates.

The amortisation expense on intangible assets with finite lives is recognised in the consolidated statement of income in the expenses category consistent with the function if intangible assets.

Intangible assets with indefinite useful lives are not amortised, but are tested for impairment annually, either individually or at the cash generating unit level. The assessment of indefinite life is reviewed annually to determine whether the indefinite life continues to be supportable. If not, the change in useful life from indefinite to finite is made on a prospective basis. Intangible assets with indefinite useful life consists of a license to construct and operate a cement plant in the Kingdom of Bahrain.

Gains or losses arising from de-recognition of an intangible asset are measured as the difference between the net disposal proceeds and the carrying amount of the asset and are recognised in the consolidated statement of income when the asset is derecognised.

(q) Impairment of exposures subject to credit risk

The Group recognises loss allowances for the expected credit losses "ECLs" on:

- Bank balances.
- Placements with financial institutions.
- Financing contracts;
- Lease rental receivables;
- Investments in Sukuk (debt-type instruments carried at amortised cost);
- Other receivables; and
- · Undrawn financing commitments and financial guarantee contracts issued.



36

NOTES TO THE CONSOLIDATED FINANCIAL STATEMENTS for the year ended 31 December 2023

US\$ 000's

- SIGNIFICANT ACCOUNTING POLICIES (continued)
- (q) Impairment of exposures subject to credit risk (continued)

The Group measures loss allowances at an amount equal to lifetime ECLs, except for the following, which are measured at 12-month ECLs:

- Debt-type securities that are determined to have low credit risk at the reporting date; and
- Other debt-type securities and bank balances for which credit risk (i.e. the risk of default occurring over the expected life of the financial instrument) has not increased significantly since initial recognition.

When determining whether the credit risk of an exposure subject to credit risk has increased significantly since initial recognition when estimating ECLs, the Group considers reasonable and supportable information that is relevant and available without undue cost or effort. This includes both quantitative and qualitative information and analysis, based on the Group's historical experience and informed credit assessment including forwardlooking information.

The Group assumes that the credit risk on exposure subject to credit risk increased significantly if it is more than 30 days past due. The Group considers an exposure subject to credit risk to be in default when:

- . the borrower is unlikely to pay its credit obligations to the Group in full, without recourse by the Group to actions such as realising security, if any is held; or
- the exposure is more than 90 days past due.

The Group considers a debt security to have low credit risk when its credit risk rating is equivalent to the globally understood definition of 'investment grade'. The Group considers this to be BBB- or higher per S&P.

The Group applies a three-stage approach to measuring ECL. Assets migrate through the following three stages based on the change in credit quality since initial recognition.

Stage 1: 12-months ECL

Stage 1 includes exposures that are subject to credit risk on initial recognition and that do not have a significant increase in credit risk since initial recognition or that have low credit risk. 12-month ECL is the expected credit losses that result from default events that are possible within 12 months after the reporting date. It is not the expected cash shortfalls over the 12-month period but the entire credit loss on an asset weighted by the probability that the loss will occur in the next 12-months.

Stage 2: Lifetime ECL - not credit impaired

Stage 2 includes exposures that are subject to credit risk that have had a significant increase in credit risk since initial recognition but that do not have objective evidence of impairment. For these assets, lifetime ECL are recognised. Lifetime ECL are the expected credit losses that result from all possible default events over the expected life of the financial instrument. Expected credit losses are the weighted average credit losses with the life-time probability of default ('PD').



37

NOTES TO THE CONSOLIDATED FINANCIAL STATEMENTS for the year ended 31 December 2023

US\$ 000's

- 4 SIGNIFICANT ACCOUNTING POLICIES (continued)
- (q) Impairment of exposures subject to credit risk (continued)

Stage 3: Lifetime ECL - credit impaired

Stage 3 includes exposures that are subject to credit risk that have objective evidence of impairment at the reporting date in accordance with the indicators specified in the CBB's rule book. For these assets, lifetime ECL is recognised.

Measurement of ECLs

ECLs are a probability-weighted estimate of credit losses. They are measured as follows:

- Exposures subject to credit risk that are not credit-impaired at the reporting date: as the present value of
 all cash shortfalls (i.e. the difference between the cash flows due to the entity in accordance with the
 contract and the cash flows that the Group expects to receive);
- Exposures subject to credit risk that are credit-impaired at the reporting date: as the difference between the
 gross carrying amount and the present value of estimated future cash flows;
- Undrawn financing commitment: as the present value of the difference between the contractual cash flows that are due to the Group if the commitment is drawn and the cash flows that the Group expects to receive;
- Financial guarantee contracts; the expected payments to reimburse the holder less any amounts that the Group expects to recover; and
- . ECLs are discounted at the effective profit rate of the exposure subject to credit risk.

Credit-impaired exposures

At each reporting date, the Group assesses whether exposures subject to credit risk are credit impaired. An exposure subject to credit risk is 'credit-impaired' when one or more events that have a detrimental impact on the estimated future cash flows of the financial asset have occurred. Evidence that an exposure is credit-impaired includes the following observable data:

- significant financial difficulty of the borrower or issuer;
- a breach of contract such as a default or being more than 90 days past due;
- the restructuring of a financing facility or advance by the Bank on terms that the Bank would not consider otherwise.
- it is probable that the borrower will enter bankruptcy or other financial reorganisation; or
- the disappearance of an active market for a security because of financial difficulties.

Presentation of allowance for ECL in the statement of financial position

Loss allowances for exposures subject to credit risk are deducted from the gross carrying amount of the assets.

(r) Impairment of equity investments classified at fair value through equity (FVTE)

In the case of investments in equity securities classified as FVTE. A significant or prolonged decline in the fair value of the security below its cost is an objective evidence of impairment. The Group considers a decline of 30% to be significant and a period of nine months to be prolonged. If any such evidence exists, the cumulative loss – measured as the difference between the acquisition cost and the current fair value, less any impairment loss on that investment previously recognised in income statement – is removed from equity and recognised in the income statement. Impairment losses recognised in the income statement on equity instruments are subsequently reversed through equity.

(s) Impairment of non-financial assets

The carrying amount of the Group's non-financial assets (other than those subject to credit risk covered above) are reviewed at each reporting date to determine whether there is any indication of impairment. If any such indication exists, the asset's recoverable amount is estimated. The recoverable amount of an asset is the greater of its value in use or fair value less costs to sell. An impairment loss is recognised whenever the carrying amount of an asset exceeds its estimated recoverable amount. Impairment losses are recognised in the income statement. Impairment losses are reversed only if there is an indication that the impairment loss may no longer exist and there has been a change in the estimates used to determine the recoverable amount.



38

NOTES TO THE CONSOLIDATED FINANCIAL STATEMENTS for the year ended 31 December 2023

US\$ 000's

- 4 SIGNIFICANT ACCOUNTING POLICIES (continued)
- (s) Impairment of non-financial assets (continued)

In assessing value in use, the estimated future cash flows are discounted to their present value using a discount rate that reflects current market assessments of the time value of money and the risks specific to the asset or cash generating unit. An impairment loss is recognised whenever the carrying amount of an asset or its cash generating unit exceeds its estimated recoverable amount. Impairment losses are recognised in the income statement. Impairment losses are reversed only if there is an indication that the impairment loss may no longer exist and there has been a change in the estimates used to determine the recoverable amount. Separately recognised goodwill is not amortised and is tested annually for impairment and carried at cost less accumulated impairment losses. Impairment losses on separately recognised goodwill are not reversed.

(t) Clients' funds

These represents amounts received from customers for investments in SPEs or project companies formed as part of its investment management activities pending transfer to these entities. These funds are usually disbursed on capital calls from these entities based on its activities and requirements and are payable on demand. Such funds held by the Group are carried at amortised cost.

(u) Current accounts

Balances in current (non-investment) accounts are recognised when received by the Group. The transactions are measured at the cash equivalent amount received by the Group at the time of contracting. At the end of the accounting period, the accounts are measured at their book value.

(v) Term financing

Term financing represents facilities from financial institutions, and financing raised through Sukuk. Term financing are initially measured at fair value plus transaction costs, and subsequently measured at their amortised cost using the effective profit rate method. Financing cost, dividends and losses relating to the term financing are recognised in the consolidated income statement as finance expense. The Group derecognises a financial liability when its contractual obligations are discharged, cancelled or expire.

(w) Financial guarantees

Financial guarantees are contracts that require the Group to make specified payments to reimburse the holder for a loss it incurs because a specified debtor fails to make payment when due in accordance with the terms of a debt instrument. A financial guarantee contract is recognised from the date of its issue. The liability arising from a financial guarantee contract is recognised at the present value of any expected payment to settle the liability, when a payment under the guarantee has become probable. The Group has issued financial guarantees to support its development projects (note 34).

(x) Dividends

Dividends to shareholders is recognised as liabilities in the period in which they are declared.

(y) Share capital and reserves

The Group classifies capital instruments as financial liabilities or equity instruments in accordance with the substance of the contractual terms of the instruments. Equity instruments of the group comprise ordinary shares and equity component of share-based payments and convertible instruments. Incremental costs directly attributable to the issue of an equity instrument are deducted from the initial measurement of the equity instruments.

Treasury shares

The amount of consideration paid including all directly attributable costs incurred in connection with the acquisition of the treasury shares are recognised in equity. Consideration received on sale of treasury shares is presented in the financial statements as a change in equity. No gain or loss is recognised on the Group's consolidated income statement on the sale of treasury shares.

39

NOTES TO THE CONSOLIDATED FINANCIAL STATEMENTS for the year ended 31 December 2023

US\$ 000's

- 4 SIGNIFICANT ACCOUNTING POLICIES (continued)
- (y) Share capital and reserves (continued)

Statutory reserve

The Commercial Companies Law requires that 10 percent of the annual net profit be appropriated to a statutory reserve which is normally distributable only on dissolution. Appropriations may cease when the reserve reaches 50 percent of the paid up share capital. Appropriation to statutory reserve is made when approved by the shareholders.

(z) Equity of investment account holders

Equity of investment account holders are funds held by the Group in unrestricted investment accounts, which it can invest at its own discretion. The investment account holder authorises the Group to invest the account holders' funds in a manner which the Group deems appropriate without laying down any restrictions as to where, how and for what purpose the funds should be invested.

The Group charges management fee (Mudarib fees) to investment account holders. Of the total income from investment accounts, the income attributable to customers is allocated to investment accounts after setting aside provisions, reserves (Profit equalisation reserve and Investment risk reserve) and deducting the Group's share of income as a Mudarib. The allocation of income is determined by the management of the Group within the allowed profit sharing limits as per the terms and conditions of the investment accounts. Only the income earned on pool of assets funded from IAH are allocated between the owners' equity and investment account holders. Administrative expenses incurred in connection with the management of the funds are borne directly by the Group and are not charged separately to investment accounts.

The Group allocates specific provision and collective provision to owners' equity. Amounts recovered from these impaired assets is not subject to allocation between the IAH and owners' equity.

Investment accounts are carried at their book values and include amounts retained towards profit equalisation, investment risk reserves, if any. Profit equalisation reserve is the amount appropriated by the Group out of the Mudaraba income, before allocating the Mudarib share, in order to maintain a certain level of return to the deposit holders on the investments. Investment risk reserve is the amount appropriated by the Group out of the income of investment account holders, after allocating the Mudarib share, in order to cater against future losses for investment account holders. Creation of any of these reserves results in an increase in the liability towards the pool of unrestricted investment accounts.

Restricted investment accounts

Restricted investment accounts represent assets acquired by funds provided by holders of restricted investment accounts and their equivalent and managed by the Group as an investment manager based on either a Mudaraba contract or agency contract. The restricted investment accounts are exclusively restricted for investment in specified projects as directed by the investments account holders. Assets that are held in such capacity are not included as assets of the Group in the consolidated financial statements.

(aa)Revenue recognition

Revenue is measured at the fair value of consideration received or receivable. Revenue is recognised to the extent that it is probable that future economic benefits associated with the item of revenue will flow to the Group, the revenue can be measured with reliability and specific criteria have been met for each of the Group's activities as described below:

Banking business

Income from investment banking activities include deal related income and fee based income. Deal related income is earned by the Group from structuring and sale of assets at the time of placement of products. Fee based income, in the nature of management fees, performance fee, acquisition fee and exit fee, is recognised when the associated service is provided and income is earned.



40

NOTES TO THE CONSOLIDATED FINANCIAL STATEMENTS for the year ended 31 December 2023

US\$ 000's

4 SIGNIFICANT ACCOUNTING POLICIES (continued)

(aa) Revenue recognition (continued)

Deal related income are embedded in the gains made from the placement of deals to investors and the portion of the gains relating to each performance obligations is recognized over the investment period. The Group has reviewed and analyzed the terms of the contracts that it has entered into with its investors arising from the placement of its investments and has identified its performance obligations arising from its contracts with investors and its expected continuing involvement with such products. Based on this review, the Group has determined the following two types of performance obligations that the Group is expected to satisfy: (i) by the Group during the year from purchase to the placement of the investment with investors, including deal identification, evaluation, funding, underwriting, maintaining a placement infrastructure, preparing the marketing materials for each deal etc; and (ii) services provided, either on a continuous or adhoc basis, over the period of the investment. As part of its revenue recognition assessment, the Group allocates the gains from deal placements to each of the above distinct performance obligations. The Group completes all of its performance obligations described in (i) above before placing an investment with its investors. Accordingly, the fee relating to this performance obligation is recognized upfront upon placement of the investment with investors. This portion of the placement fee is included under "Deal related income". A portion of placement gains received upfront for the performance obligation described in (ii) above is deferred and recognized over time, as part of Fees based income, over the expected period of managing the investments.

Asset Management fee is recognized as per contractual terms when services are rendered over the period of the contract. Acquisition fee and exit fee are recognized when earned on completion of the underlying transactions. Performance fees are only recognized once it is highly probable that there would be no significant reversal of any accumulated revenue in the future. Estimates are needed to assess the risk that achieved earnings may be reversed before realization due to the risk of lower future overall performance of the underlying investments.

Income from placements with / from financial institutions are recognised on a time-apportioned basis over the period of the related contract using the effective profit rate.

Dividend income from investment securities is recognised when the right to receive is established. This is usually the ex-dividend date for equity securities.

Finance income / expenses are recognised using the amortised cost method at the effective profit rate of the financial asset / liability.

Fees and commission income that are integral to the effective profit rate on a financial asset carried at amortised cost are included in the measurement of the effective profit rate of the financial asset. Other fees and commission income, including account servicing fees, sales commission, management fees, placement and arrangement fees and syndication fees, are recognised as the related services are performed.

Income from Murabaha and Wakala contracts are recognised on a time-apportioned basis over the period of the contract using the effective profit method.

Profit or losses in respect of the Bank's share in **Musharaka financing** transaction that commence and end during a single financial period is recognised in the income statement at the time of liquidation (closure of the contract). Where the Musharaka financing continues for more than one financial period, profit is recognised to the extent that such profits are being distributed during that period in accordance with profit sharing ratio as stipulated in the Musharaka agreement.

Income from assets acquired for leasing (Ijarah Muntahia Bittamleek) are recognised proportionately over the lease term.

Income from sukuk and income / expenses on placements is recognised at its effective profit rate over the term of the instrument.

41

NOTES TO THE CONSOLIDATED FINANCIAL STATEMENTS

for the year ended 31 December 2023

US\$ 000's

(aa) Revenue recognition (continued)

Non-banking business

Revenue is recognised when a customer obtains control of the goods or services. Determining the timing of the transfer of control – at a point in time or over time – requires judgement.

Revenue is recognised when the goods are provided to the customer, which was taken to be the point in time at which the customer accepted the goods and the related risks and rewards of ownership transferred. Revenue was recognised at that point provided that the revenue and cost could be measured reliably, the recovery of the consideration was probable and there was no continuing managerial involvement with the goods.

(bb) Earnings prohibited by Shari'a

The Group is committed to avoid recognising any income generated from non-Islamic sources. Accordingly, all non-Islamic income is credited to a charity account where the Group uses these funds for charitable means.

(cc) Zakah

Zakah is calculated on the Zakah base of the Group in accordance with FAS 39 issued by AAOIFI using the net assets method. Zakah is paid by the Group based on the consolidated figures of statutory reserve, general reserve and retained earning balances at the beginning of the year. The remaining Zakah is payable by individual shareholders. Payment of Zakah on equity of investment account holders and other accounts is the responsibility of investment account holders.

(dd) Employees benefits

Short-term benefits

Short-term employee benefit obligations are measured on an undiscounted basis and are expensed as the related service is provided. A provision is recognised for the amount expected to be paid under short-term cash bonus or profit-sharing plans if the Group has a present legal or constructive obligation to pay this amount as a result of past service provided by the employee and the obligation can be estimated reliably. Termination benefits are recognised as an expense when the Group is committed demonstrably, without realistic possibility of withdrawal, to a formal detailed plan to either terminate employment before the normal retirement date, or to provide termination benefits as a result of an offer made to encourage voluntary redundancy.

Post employment benefits

Pensions and other social benefits for Bahraini employees are covered by the Social Insurance Organisation scheme, which is a "defined contribution scheme" in nature under, and to which employees and employers contribute monthly on a fixed-percentage-of-salaries basis. Contributions by the Bank are recognised as an expense in consolidated income statement when they are due.

Expatriate and certain Bahraini employees on fixed contracts are entitled to leaving indemnities payable, based on length of service and final remuneration. Provision for this unfunded commitment, has been made by calculating the notional liability had all employees left at the reporting date. These benefits are in the nature of a "defined benefit scheme" and any increase or decrease in the benefit obligation is recognised in the consolidated income statement.

The Group also operates a voluntary employee saving scheme under which the Group and the employee contribute monthly on a fixed percentage of salaries basis. The scheme is managed and administered by a board of trustees who are employees of the Group. The scheme is in the nature of a defined contribution scheme and contributions by the Group are recognised as an expense in the consolidated income statement when they are due.



42

NOTES TO THE CONSOLIDATED FINANCIAL STATEMENTS

for the year ended 31 December 2023

US\$ 000's

4 SIGNIFICANT ACCOUNTING POLICIES (continued)

(dd) Employees benefits (continued)

Share-based employee incentive scheme

The Bank operates a share-based incentive scheme for its employees (the "Scheme") whereby employee are granted the Bank's shares as compensation on achievement of certain non-market based performance conditions and service conditions (the 'vesting conditions'). The grant date fair value of equity instruments granted to employees is recognised as an employee expense, with a corresponding increase in equity over the period in which the employees become unconditionally entitled to the share awards.

Non-vesting conditions are taken into account when estimating the fair value of the equity instrument but are not considered for the purpose of estimating the number of equity instruments that will vest. Service and non-market performance conditions attached to the transactions are not taken into account in determining fair value but are considered for the purpose of estimating the number of equity instruments that will vest. The amount recognised as an expense is adjusted to reflect the number of share awards for which the related service and non-market performance vesting conditions are expected to be met, such that the amount ultimately recognised as an expense is based on the number of share awards that do meet the related service and non-market performance conditions at the vesting date. Amount recognised as expense are not trued-up for failure to satisfy a market condition.

(ee) Provisions

A provision is recognised if, as a result of a past event, the Group has a present legal or constructive obligation that can be estimated reliably, and it is probable that an outflow of economic benefits will be required to settle the obligation.

(ff) Onerous contracts

A provision for onerous contracts is recognised when the expected benefits to be derived by the Group from the contract are lower than the unavoidable cost of meeting its obligations under the contract. The provision is measured at the present value of the lower of the expected cost of terminating the contract and the expected net cost of continuing with the contract.

(gg) Trade date accounting

All "regular way" purchases and sales of financial assets are recognised on the trade date, i.e. the date that the Group commits to purchase or sell the asset.

(hh) Investment account holder protection scheme

Funds held with the Group in unrestricted investment accounts and current accounts of its retail banking subsidiary are covered by the Deposit Protection Scheme (the Scheme) established by the Central Bank of Bahrain regulation in accordance with Resolution No (34) of 2010.

(ii) Income tax

The Group is exposed to taxation by virtue of operations of subsidiaries. Income tax expense comprises current and deferred tax. Income tax expense is recognised in the income statement except to the extent that it relates to items recognised directly in equity, in which case it is recognised in equity. Current tax is the expected tax payable or receivable on the taxable income or loss for the year, using tax rates enacted or substantively enacted at the reporting date, and any adjustment to tax payable in respect of previous years.

Deferred tax is recognised in respect of temporary differences between the carrying amounts of assets and liabilities for financial reporting purposes and the amounts used for taxation purposes. Deferred tax is measured at the tax rates that are expected to be applied to the temporary differences when they reverse, based on the laws that have been enacted or substantively enacted by the reporting date. A deferred tax asset is recognised to the extent that it is probable that future taxable profits will be available against which the temporary difference can be realised. Deferred tax assets are reviewed at each reporting date and are reduced to the extent that it is no longer probable that the related tax benefit will be realised.

Currently, the Group does not have any material current or deferred tax exposure that requires recognition in the consolidated financial statements.



43

NOTES TO THE CONSOLIDATED FINANCIAL STATEMENTS for the year ended 31 December 2023

US\$ 000's

4 SIGNIFICANT ACCOUNTING POLICIES (continued)

(ii) ljarah

Identifying an Ijarah

At inception of a contract, the Group assesses whether the contract is Ijarah, or contains an Ijarah. A contract is Ijarah, or contains an Ijarah if the contract transfers the usufruct (but not control) of an identified asset for a period of time in exchange for an agreed consideration.

At the commencement date, the Group shall recognises a right-of-use (usufruct) asset and a net ijarah liability

i) Right-of-use (usufruct) asset

On initial recognition, the lessee measures the right-of-use asset at cost. The cost of the right-of-use asset comprises of:

- · The prime cost of the right-of-use asset;
- Initial direct costs incurred by the lessee; and
- Dismantling or decommissioning costs.

The prime cost is reduced by the expected terminal value of the underlying asset. If the prime cost of the right-of-use asset is not determinable based on the underlying cost method (particularly in the case of an operating ljarah), the prime cost at commencement date may be estimated based on the fair value of the total consideration paid/ payable (i.e. total ljarah rentals) against the right-of-use assets, under a similar transaction.

After the commencement date, the lessee measures the right-of-use asset at cost less accumulated amortisation and impairment losses, adjusted for the effect of any Ijarah modification or reassessment.

The Group amortises the right-of-use asset from the commencement date to the end of the useful economic life of the right-of-use asset, according to a systematic basis that is reflective of the pattern of utilization of benefits from the right-of-use asset. The amortizable amount comprises of the right-of-use asset less residual value, if any.

The Group determines the Ijarah term, including the contractually binding period, as well as reasonably certain optional periods, including:

- Extension periods if it is reasonably certain that the Group will exercise that option; and/ or
- Termination options if it is reasonably certain that the Bank will not exercise that option.

The Group carries out impairment assessment to determine whether the right-of-use asset is impaired and to account for any impairment losses. The impairment assessment takes into consideration the salvage value, if any. Any related commitments, including promises to purchase the underlying asset, are also considered.

ii) Net ijarah liability

The net ijarah liability comprises of the gross ljarah liability, plus deferred ljarah cost (shown as a contraliability).

The gross Ijarah Iiability shall be initially recognised as the gross amount of total Ijarah rental payables for the Ijarah term. The rentals payable comprise of the following payments for the right to use the underlying asset during the Ijarah term:

- Fixed Ijarah rentals less any incentives receivable;
- Variable ljarah rentals including supplementary rentals; and
- Payment of additional rentals, if any, for terminating the ljarah (if the ljarah term reflects the lessee exercising the termination option).



44

NOTES TO THE CONSOLIDATED FINANCIAL STATEMENTS

US\$ 000's

for the year ended 31 December 2023

SIGNIFICANT ACCOUNTING POLICIES (continued)

Ijarah (continued)

Advance rentals paid are netted-off with the gross Ijarah liability.

Variable Ijarah rentals are Ijarah rentals that depend on an index or rate, such as payments linked to a consumer price index, financial markets, regulatory benchmark rates, or changes in market rental rates. Supplementary rentals are rentals contingent on certain items, such as additional rental charge after provision of additional services or incurring major repair or maintenance. As of 31 December 2023, the Group did not have any contracts with variable or supplementary rentals.

After the commencement date, the Group measures the net liarah liability by:

- Increasing the net carrying amount to reflect return on the Ijarah liability (amortisation of deferred Ijarah cost):
- Reducing the carrying amount of the gross Ijarah liability to reflect the Ijarah rentals paid; and
- Re-measuring the carrying amount in the event of reassessment or modifications to Ijarah contract, or reflect revised ljarah rentals.
- The deferred ligrah cost is amortised to income over the ligrah terms on a time proportionate basis, using the effective rate of return method.

After the commencement date, the Group recognises the following in the income statement:

- Amortisation of deferred ljarah cost; and
- Variable Ijarah rentals (not already included in the measurement of Ijarah Iiability) as and when the triggering events/ conditions occur.

liarah contract modifications

After the commencement date, the Group accounts for liarah contract modifications as follows:

- Change in the liarah term: re-calculation and adjustment of the right-of-use asset, the liarah liability, and the deferred ljarah cost; or
- Change in future liarah rentals only: re-calculation of the liarah liability and the deferred liarah cost only, without impacting the right-of- use asset.

An Ijarah modification is considered as a new Ijarah component to be accounted for as a separate Ijarah for the lessee, if the modification both additionally transfers the right to use of an identifiable underlying asset and the Ijarah rentals are increased corresponding to the additional right-of-use asset. For modifications not meeting any of the conditions stated above, the Group considers the Ijarah as a modified Ijarah as of the effective date and recognises a new Ijarah transaction. The Group recalculates the Ijarah liability, deferred ljarah cost, and right-of-use asset, and de-recognise the existing ljarah transaction and balances.

Expenses relating to underlying asset.

Operational expenses relating to the underlying asset, including any expenses contractually agreed to be borne by the Group, are recognised by the Group in income statement in the period incurred. Major repair and maintenance, takaful, and other expenses incidental to ownership of underlying assets (if incurred by lessee as agent) are recorded as receivable from lessor.

Recognition exemptions and simplified accounting for the lessee

The Group does not to apply the requirements of Ijarah recognition and measurement of recognizing right-ofuse asset and lease liability for the following:

- Short-term ljarah; and
- ljarah for which the underlying asset is of low value.

Short-term Ijarah exemption is applied on a whole class of underlying assets if they have similar characteristics and operational utility. However, low-value ljarah exemption is applied on an individual asset/ ljarah transaction, and not on group/ combination basis.



45

NOTES TO THE CONSOLIDATED FINANCIAL STATEMENTS for the year ended 31 December 2023

US\$ 000's

JUDGEMENTS AND ESTIMATES IN APPLYING ACCOUNTING POLICIES

The Group makes estimates and assumptions that effect the reported amounts of assets and liabilities within the next financial year. Estimates and judgements are continually evaluated and are based on historical experience and other factors, including expectation of future events.

(a) Judgements

Establishing the criteria for determining whether credit risk on an exposure subject to credit risk has increased significantly since initial recognition, determining methodology for incorporating forward looking information into measurement of ECL and selection and approval of models used to measure ECL is set out in note 4(a) and note 35(a).

Classification of investments (i)

In the process of applying the Group's accounting policies, management decides on acquisition of an investment whether it should be classified as investments carried at fair value through income statement or investments carried at fair value through equity or investments carried at amortised cost. The classification of each investment reflects the management's intention in relation to each investment and is subject to different accounting treatments based on such classification (note 4g(i)).

Special purpose entities

The Group sponsors the formation of special purpose entities (SPE's) primarily for the purpose of allowing clients to hold investments. The Group provides corporate administration, investment management and advisory services to these SPE's, which involve the Group making decisions on behalf of such entities. The Group administers and manages these entities on behalf of its clients, who are by and large third parties and are the economic beneficiaries of the underlying investments. The Group does not consolidate SPE's that it does not have the power to control. In determining whether the Group has the power to control an SPE, judgements are made about the objectives of the SPE's activities, its exposure to the risks and rewards, as well as about the Group intention and ability to make operational decisions for the SPE and whether the Group derives benefits from such decisions.

(iii) Impairment of equity investments at fair value through equity - (refer to note 4 (g) (iii)

(b) Estimations

(i) Impairment of exposures subject to credit risk carried at amortised cost

Determining inputs into ECL measurement model including incorporation of forward-looking information is set out in note 4(q) and note 35(a).

(ii) Measurement of fair value of unquoted equity investments

The group determines fair value of equity investments that are not quoted in active markets by using valuation techniques such as discounted cashflows, income approach and market approaches. Fair value estimates are made at a specific point in time, based on market conditions and information about the investee companies. These estimates are subjective in nature and involve uncertainties and matter of significant judgment and therefore, cannot be determined with precision. There is no certainty about future events such as continued operating profits and financial strengths. It is reasonably possible based on existing knowledge, that outcomes within the next financial year that are different from assumptions could require a material adjustment to the carrying amount of the investments. In case where discounted cash flows models have been used to estimate fair values, the future cashflows have been estimated by the management based on information form and discussion with representatives of investee companies and based on the latest available audited and unaudited financial statements. The basis of valuation has been reviewed by the management in terms of the appropriateness of the methodology, soundness of assumptions and correctness of calculations and have been approved by the board of directors for inclusion in the consolidated financial statements.







46

NOTES TO THE CONSOLIDATED FINANCIAL STATEMENTS for the year ended 31 December 2023

US\$ 000's

5 JUDGEMENTS AND ESTIMATES IN APPLYING ACCOUNTING POLICIES (continued)

Valuation of equity investments are measured at fair value through equity which involves judgment and is normally based on one of the following:

- Valuation by independent external value for underlying properties / projects;
- Recent arms-length market transaction;
- Current fair value of another contract that is substantially similar;
- Present value of expected cash flows at current rates applicable for items with similar terms and risk characteristics; or
- Application of other valuation models.

(iii) Impairment of investment property

The Group conducts impairment assessment of investment property periodically using external independent property valuers to value the property. The fair value is determined based on the market value of the property using either sales comparable approach, the residual value basis, replacement cost or the market value of the property considering its current physical condition. The Group's investment properties are situated in Bahrain, UAE and Morocco. Given the dislocation in the property market and infrequent property transactions, it is reasonably possible, based on existing knowledge, that the current assessment of impairment could require a material adjustment to the carrying amount of these assets within the next financial year due to significant changes in assumptions underlying such assessments.

(iv) Impairment of other non-financial assets and cash generating units

Investment in associates and recognised goodwill are subject to an impairment based on indicators of performance and market conditions. Cash generating units include the Group's investments in certain subsidiaries and equity-accounted investees and investment property that generate cash flows that are largely independent from other assets and activities of the Group. The basis of impairment assessment for such cash generating units is described in accounting policy note 4 (s). For equity-accounted investees with indicators of impairment, the recoverable amounts is determined based on higher of fair value less costs to sell (FVLCTS); and value in use.

The recoverable amount for the equity-accounted investees was determined using a combination of income and market approaches of valuations. The objective of valuation techniques is to determine whether the recoverable amount is greater than the carrying amount.

(v) Estimating net realisable value of development property

Development property is stated at lower of cost and net realisable value. Net realisable value is the estimated selling price in the ordinary course of business less estimated selling expenses. The board of directors of the Group has forecasted the cost of completion of development property and has engaged independent valuers to estimate the residual value of the development property based on estimated market selling prices for similar properties. Net realisable value estimates are made at a specific point in time, based on market conditions and information about the expected use of development property. These estimates involve uncertainties and matters of significant judgement and therefore, cannot be determined with precision. There is no certainty about future events. It is reasonably possible, based on existing knowledge, that outcomes within the next financial year that are different from assumptions could require a material adjustment to the carrying amount of the development property.



NOTES TO THE CONSOLIDATED FINANCIAL STATEMENTS for the year ended 31 December 2023

US\$ 000's

6 CASH AND BANK BALANCES

Cash

Balances with banks

Balances with Central Bank of Bahrain:

- Current account
- Reserve account*

31 December	31 December	
2023	2022	
8,193	9,098	
185,857	714,968	
107,524	65,751	
75,310	68,422	
376,884	858,239	

^{*}The reserve account with the Central Bank of Bahrain are not available for day-to-day operational purposes. The cash and bank balances are net of ECL of US\$ 27 thousand (2022: US\$ 11 thousand).

7 TREASURY PORTFOLIO

	31 December 2023	31 December 2022
Placements with financial institutions	1,458,368	729,311
Profit rate swap and foreign currency forwards (a)	2,195	2,675
Equity type investments At fair value through equity - Quoted sukuk (b)	33,326	32,966
At fair value through income statement - Structured notes (a) - Quoted fund (a)	404,839 27,099	371,978
Debt type investments At fair value through equity - Quoted sukuk (b)	784,300	846,205
At amortised cost - Quoted sukuk * - Unquoted sukuk	2,447,489 3,494	2,240,354 3,494
Less: Impairment allowances (note 23)	(26,078)	(16,963)
	5,135,032	4,210,020

^{*}Short-term and medium-term facilities of US\$ 1,857,388 thousand (31 December 2022: US\$ 1,653,875 thousand) are secured by quoted sukuk of US\$ 2,762,506 thousand (31 December 2022: US\$ 2,506,041 thousand), structured notes of US\$ 404,839 thousand (31 December 2022: US\$ 371,928 thousand). Additionally this amount is net of restatement of US\$ 7,482 thousands (refer note 38).



NOTES TO THE CONSOLIDATED FINANCIAL STATEMENTS

for the year ended 31 December 2023

US\$ 000's

7 TREASURY PORTFOLIO (continued)

a)	Investments -	At fair	value	through	income sta	tement
----	---------------	---------	-------	---------	------------	--------

At 1 January Additions Disposals Fair value changes, net

At 31 December

2023	2022
374,653 102,857 (86,547)	445,183 52,602 (74,734)
43,170 434,133	(48,398)

b) Investments - At fair value through equity

At 1 January
Additions
Disposals / Transfers
Amortization
Reclassification to amortized cost
Restatement Impact (note 38)
Fair value changes

At 31 December FINANCING CONTRACTS

8

Murabaha Wakala Mudharaba Ijarah assets

Less: Impairment allowances

2023	2022
879,171	1,656,088
9,951	319,192
(69,273)	(123,495)
(1,346)	(7,192)
9	(935,514)
(15,271)	
14,394	(29,908)
817,626	879,171

31 December 2022
982,170 239
17,336 499,865
1,499,610 (64,372)
1,435,238

Murabaha financing receivables are net of deferred profits of US\$ 41,727 thousand (2022: US\$ 50,133 thousand).

31 December 2023	Stage 1	Stage 2	Stage 3	Total
Financing contracts (gross) Expected credit loss	1,192,748 (8,091)	284,047 (23,360)	132,502 (40,532)	1,609,297 (71,983)
Financing contracts (net)	1,184,657	260,687	91,970	1,537,314
31 December 2022	Stage 1	Stage 2	Stage 3	Total

Financing contracts (gross)
Expected credit loss
Financing contracts (net)

Stage 1	Stage 2	Stage 3	Total
1,286,549 (18,046)	143,496 (11,990)	69,565 (34,336)	1,499,610 (64,372)
1,268,503	131,506	35,229	1,435,238

NOTES TO THE CONSOLIDATED FINANCIAL STATEMENTS

for the year ended 31 December 2023

US\$ 000's

8 FINANCING CONTRACTS (continued)

The movement on impairment allowances is as follows:

Balance at 1 January 2023
Net transfers
Net charge for the year (note 23)

Impairment allowances

At 31 December 2023

Write-off

Impairment allowances

Balance at 1 January 2022 Net transfers Net charge for the year (note 23) Write-off

At 31 December 2022

Stage 1	Stage 2	Stage 3	Total
18,046	11,990	34,336	64,372
(3,576)	3,130	446	-
(6,379)	8,240	8,349	10,210
	~	(2,599)	(2,599)
8,091	23,360	40,532	71,983

Stage 1	Stage 2	Stage 3	Total
19,995	7,109	44,345	71,449
2,403	(1,411)	(992)	-
(4,352)	6,292	4,995	6,935
-	-	(14,012)	(14,012)
18,046	11,990	34,336	64,372

9 INVESTMENT IN REAL ESTATE

Investment Property

- Land
- Building

Development Property

- Land
- Building

31 December	31 December
2023	2022
483,685	556,215
141,471	194,050
625,156	750,265
165,565	147,393
581,211	389,427
746,776	536,820
1,371,932	1,287,085

(i) Investment property

Investment property includes land plots and buildings in GCC, Europe and North Africa. Investment property of carrying amount of US\$ Nil million (2022: US\$ 39.9 million) is pledged against Wakala facilities and Ijarah facility (note 15).

The fair value of the Group's investment property at 31 December 2023 was US\$ 746,496 thousand (31 December 2022: US\$ 931,291 thousand) based on a valuation carried out by an independent external property valuers who have recent experience in the location and category of the asset being valued. These are level 3 valuations in fair value hierarchy.

At 1 January Additions during the year Depreciation Disposals / transfers

At 31 December

2023	2022
750,265 69,737 (3,271)	592,834 195,008 (2,805)
(191,575)	(34,772)
625,156	750,265

50

NOTES TO THE CONSOLIDATED FINANCIAL STATEMENTS

for the year ended 31 December 2023

US\$ 000's

2022

INVESTMENTS IN REAL ESTATE (continued)

(ii) Development properties

This represent properties under development for sale.

At 1 January 536,820 1,312,764 Additions 227,823 70,849 Disposals / transfers (17,867)(846,793) At 31 December 746,776 536,820

10 **PROPRIETARY INVESTMENTS**

Equity type investments

At fair value through income statement (i)

- Unquoted securities
- Listed securities

At fair value through equity

- Equity type Sukuk
- Unquoted equity securities (iii)

Equity-accounted investees (iv) Impairment allowance

31 December 2023	31 December 2022	
2,942 14,252	9,480	
17,194	9,480	
827,012 64,045	836,251 55,893	
891,057	892,144	
137,390 (914)	103,471 (42)	
1,044,727	1,005,053	

2023

(i) Equity type investments – At fair value through income statement

2023 2022 9,480 10,000 At 1 January Disposals, net (6,538)(520)9,480 At 31 December 2,942

(ii) Listed equity securities at fair value through equity

At 1 January Additions Fair value

At 31 December

2023	2022
-	13
16,619	<u>-</u>
(2,367)	(13)
14 252	
14,252	

NOTES TO THE CONSOLIDATED FINANCIAL STATEMENTS

for the year ended 31 December 2023

US\$ 000's

10 PROPRIETARY INVESTMENTS (continued)

(iii) Unquoted equity securities fair value through equity

At 1 January Additions Disposal / Transfers

2023	2022
55,893	91,425
9,319	6,050
(1,167)	(41,582)
64.045	55 893

At 31 December

(iv) Equity-accounted investees

Equity-accounted investees represents investments in the following material entities:

Name	Country of	% Ho	lding	Nature of business
	incorporation	2023	2022	
Capital Real Estate Projects Company B.S.C. (c)	Kingdom of Bahrain	30%	30%	Real estate holding and development
Enshaa Development Real Estate B.S.C. (c)	Kingdom of Bahrain	33.33%	33.33%	Holding plot of land in Kingdom of Bahrain.
Infracorp B.S.C. (c)	Kingdom of Bahrain	40%	40%	Management of Real Estate
LPOD and Domina*	Kingdom of Bahrain	28.14%	-	Real estate holding and development

2023 2022 At 1 January 103,471 69,003 Additions 37,024 80,000 Disposals (57,437)(13,612)Other reserves of equity accounted investee Share of profit for the year, net 10,507 11,905 At 31 December 2023 137,390 103,471

Summarised financial information of entities that have been equity-accounted investments not adjusted for the percentage ownership held by the Group (based on most recent management accounts):

Infracorp B.S.C. (c)	2023	2022
Total assets Total liabilities Equity type sukuk Total revenues Total profit (attributable to shareholders)	1,645,707 402,983 900,000 216,075 45,466	1,687,534 418,012 900,000 130,360 33,190
Other equity-accounted investees	2023	2022
Total assets Total liabilities Total revenues Total loss	211,202 63,172 5,955 (4,223)	286,223 20,647 12,097 (4,630)

NOTES TO THE CONSOLIDATED FINANCIAL STATEMENTS for the year ended 31 December 2023

US\$ 000's

11 CO-INVESTMENTS

At fair value through equity

Unquoted equity securities

At fair value through income statement

- Unquoted equity securities

Provision

31 December 2023	31 December 2022
247,048	131,553
9,168 (1,606)	10,498
254,610	142,051

At 1 January Additions Disposals Impairment allowance Fair value change

At 31 December

2023	2022
142,051	171,877
116,214	58,751
(915)	(92,195)
(1,606)	1-
(1,134)	3,618
254,610	142,051

12 RECEIVABLES AND OTHER ASSETS

Investment banking receivables
Receivable from equity-accounted investee
Financing to projects, net
Receivable on sale of development properties
Advances and deposits
Employee receivables
Profit on sukuk receivable
Lease rentals receivable
Prepayments and other receivables
Less: impairment allowance net (note 23)

31 December 2023	31 December 2022	
307,597	193,923	
72,923	62,000	
12,241	26,744	
16,376	16,341	
62,416	61,613	
7,443	5,067	
17,409	18,766	
4,025	6,117	
295,158	208,614	
(7,948)	(9,316)	
787,640	589,869	

13 PROPERTY AND EQUIPMENT

Land

Buildings and other leased assets

Others including furniture, vehicles and equipment

31 December	31 December
2023	2022
73,291	86,839
158,541	80,709
42,889	65,188
274,721	232,736

Depreciation on property and equipment during the year was US\$ 8,132 thousand (2022: US\$ 3,036 thousand).

53

NOTES TO THE CONSOLIDATED FINANCIAL STATEMENTS for the year ended 31 December 2023

US\$ 000's

14 PLACEMENTS FROM NON-FINANCIAL INSITUTIONS AND INDIVIDUALS

These comprise placements in the form of murabaha and wakala contracts with financial, non-financial institutions, and individuals part of the Group's treasury activities. This includes US\$ 84.3 million (2022: US\$ 84.3 million) from a non-financial entity which is currently subject to regulatory sanctions.

15 TERM FINANCING

Murabaha financing Sukuk Ijarah financing Other borrowings

31 December	31 December
2023	2022
1,880,910	1,680,940
241,777	242,076
-	17,603
1,620	1,579
2,124,307	1,942,198

Current portion Non-current portion

31 December	31 December
2023	2022
757,075	987,320
1,367,232	954,878
2,124,307	1,942,198

Murabaha financing comprise:

Short-term and medium-term facilities of US\$ 1,857,388 thousand (31 December 2022: US\$ 1,653,875 thousand) are secured by quoted sukuk of US\$ 2,762,506 thousand (31 December 2022: US\$ 2,506,041 thousand) and structured notes of US\$ 404,839 thousand (31 December 2022: US\$ 301,853 thousand).

Sukuk

During 2020, the Group raised US\$ 500,000 thousand through issuance of unsecured sukuk certificates with a profit rate of 7.5% p.a. repayable by 2025 till date. The Group has repurchased cumulative sukuk of US\$ 265,610 thousand. The outstanding sukuk also includes accrued profit of US\$ 8,743 thousand.

54

NOTES TO THE CONSOLIDATED FINANCIAL STATEMENTS for the year ended 31 December 2023

US\$ 000's

16 OTHER LIABILITIES

	2023	2022
Employee related accruals Board member allowances and accruals	15,764 1,500	15,544 1,500
Unclaimed dividends	2,312	4,754
Mudaraba profit accrual	22,814	13,184
Provision for employees' leaving indemnities	5,127	4,125
Zakah and Charity fund	6,553	5,924
Advance received from customers	2,105	6,648
Accounts payable	236,443	127,878
Deal related payables	192,288	138,657
Other accrued expenses and payables	63,150	105,149
	E40.050	422.262
	548,056	423,363

17 EQUITY OF INVESTMENT ACCOUNT HOLDERS (EIAH)

Placements and borrowings from financial institutions – Wakala Mudaraba

31 December	31 December
2023	2022
2,312,153	25,458
1,138,853	1,188,216
3,451,006	1,213,674

31 December 31 December

The funds received from investment account holders have been commingled and jointly invested with the Group in the following asset classes as at 31 December:

Balances with banks
CBB reserve account
Placements with financial institutions
Debt type instruments – sukuk
Financing contracts
Investment securities
Investment in real estate
Other Assets

31 December 2023	31 December 2022
2,030,152	274,502
75,310	68,422 166,130
222,448	456,310
1,004,809	248,310
71,334	
45,618	
1,335	
3,451,006	1,213,674

As at 31 December 2023, the balance of profit equalisation reserve and investment risk reserve was Nil (2022: Nil).

The Group does not allocate non-performing assets to IAH pool. All the impairment allowances are allocated to owners' equity. Recoveries from non-performing financial assets are also not allocated to IAH accountholders. Only profits earned on pool of assets funded from IAH are allocated between the owners' equity and IAH. The Group did not charge any administration expenses to investment accounts.

55

NOTES TO THE CONSOLIDATED FINANCIAL STATEMENTS

for the year ended 31 December 2023

US\$ 000's

IAH shares

34.99%

47.44%

47.47%

57.96%

46.42%

75.33%

61.92%

17 EQUITY OF INVESTMENT ACCOUNT HOLDERS (EIAH) (continued)

Following is the average percentage for profit allocation between owner's equity and investment accountholders.

	2023	
	Mudarib share	IAH shares
1 month Mudharaba *	50.36%	49.64%
3 months Mudharaba	14.08%	85.92%
6 months Mudharaba	10.48%	89.52%
12 months Mudharaba	20.63%	79.37%
18 months Mudharaba	22.74%	77.26%
24 months Mudharaba	1.81%	98.19%
36 months Mudharaba	23.12%	76.88%

^{*} Includes savings, Al Waffer and Call Mudaraba accounts.

The investors' share of the return on jointly invested assets and distribution to investment account holders were as follows:

Returns from jointly invested assets Banks share as Mudarib

2023	2022
(75,236) 18,053	(79,210) 41,159
(57,183)	(38,051)

2022

Mudarib

share

65.01%

52.56%

52.53%

42.04%

53.58%

24.67%

38.08%

Return to investment account holders

The above returns as the Mudarib are forming part of Income from commercial banking in the statement of income. During the year, average mudarib share as a percentage of total income allocated to IAH was 28.13% (2022: 45.06%) as against the average mudarib share contractually agreed with IAH. Hence the Group sacrificed average mudarib fees of 38.44% (2022: 23.50%).

The Group does not share profits resulting from the assets funded through current accounts and other funds received on the basis other than mudarba contract and wakala contract.

The funds raised from IAH are deployed in the assets on a priority basis after setting aside certain amount in cash and placement with Banks for liquidity management purposes.

NOTES TO THE CONSOLIDATED FINANCIAL STATEMENTS for the year ended 31 December 2023

US\$ 000's

18 SHARE CAPITAL

Authorised:

9,433,962,264 shares of US\$ 0.265 each (2022: 9,433,962,264 shares of US\$ 0.265 each)

Issued and fully paid up:

3,832,593,838 shares of US\$ 0.265 each (2022: 3,832,593,838 shares of US\$ 0.265 each)

The movement in the share capital during the year is as follows:

At 1 January Issue of bonus shares

31 December 2023	31 December 2022
2,500,000	2,500,000
1,015,637	1,015,637

2023	2022
1,015,637 -	1,000,637 15,000
1,015,637	1,015,637

At 31 December

As at 31 December 2023, the Bank held 353,456,810 (31 December 2022: 341,150,768) treasury shares..

Additional information on shareholding pattern

- (i) The Bank has only one class of equity shares and the holders of these shares have equal voting rights.
- (ii) Distribution schedule of equity shares, setting out the number of holders and percentage in the following categories:

31 December 2023 Categories*

Less than 1% 1% up to less than 5% 5% to less than 10%

Total

31 December 2022 Categories*
Less than 1% 1% up to less than 5% 5% to less than 10%
Total

Number of shares	Number of Shareholders	% of total outstanding shares
2,344,580,087	8,632	61.17%
1,239,114,234	17	32.33%
248,899,517	1	6.50%
3,832,593,838	8,650	100%

Number of shares	Number of Shareholders	% of total outstanding shares
2,260,705,577	8,304	58.98%
1,023,998,191	14	26.72%
547,890,070	2	14.30%
3,832,593,838	8,320	100%

^{*} Expressed as a percentage of total outstanding shares of the Bank.



57

NOTES TO THE CONSOLIDATED FINANCIAL STATEMENTS for the year ended 31 December 2023

US\$ 000's

18 SHARE CAPITAL (continued)

Proposed appropriations

The Board of Directors proposes the following appropriations for 2023 subject to shareholders' and regulatory approval:

- Cash dividend of 6.2% of the paid-up share capital net of treasury shares;
- To allocate an amount of US\$ 2,000,000 to charity activities and civil society organizations;
- Transfer of US\$ 10,522,700 to statutory reserve; and;
- Board remuneration of US\$ 1,900,000

19 SHARE GRANT RESERVE

The Bank operates a share-based incentive scheme for its employees (the "Scheme") whereby employee are granted the Bank's shares as compensation on achievement of certain non-market based performance conditions and service conditions (the 'vesting conditions'). The grant date fair value of equity instruments granted to employees is recognised as an employee expense, with a corresponding increase in equity over the period in which the employees become unconditionally entitled to the share awards. During the year the Bank has recognized US\$ 1,000 thousands.

20 OTHER INCOME

Other income includes write back of liabilities no longer required of US\$ 4.35 million (2022: US\$ 10.31 million) after settlement arrangements were concluded for some of the non-banking subsidiaries and income of non-financial subsidiaries of US\$ 9 million (2022: US\$ 9.6 million).

21 STAFF COST

Salaries and benefits Social insurance and end of service benefits Share-based payments

2023	2022
74,009	60,232
2,728	3,253
1,000	6,930
77,737	70,415



58

NOTES TO THE CONSOLIDATED FINANCIAL STATEMENTS for the year ended 31 December 2023

US\$ 000's

21 STAFF COST (continued)

As per the Group's Variable Incentive Policy, a portion of the annual performance bonus is issued in the form of share awards to its senior management employees. These awards include deferred incentives in the form of shares, share purchase plans and long-term incentive plans with different conditions. The terms of the award, including the type of plan, extent of funding, pricing and deferral period is determined for each year by the Board Nomination, Remuneration and Governance Committee of the Bank.

Performance year	Nature of award	Staff coverage	Summary of deferral and vesting conditions
Annual Awards	Employee Share Purchase Plan & Deferred Annual Bonus (DAB)	Covered persons in business and control functions who exceed total compensation thresholds as per CBB Remuneration Regulations and Bank's Variable Remuneration policy.	A portioned of the annual incentive is issued in form of shares / awards and released rateably over the 3 year deferral period. The issue price is determined based on a defined adjustment to market price on the date of the award. No future performance conditions or service conditions associated with the DAB shares. DAB Shares are entitled for dividends, if any, but released over the deferral period.
2020 – 2022	Long term incentive plan (LTIP) share awards	Select Senior Management	Under the future performance awards structure of the Bank, an LTIP scheme was introduced where the employees are compensated in form of shares on achievement of certain pre-determined performance conditions. The LTIP sets performance and service conditions and has a rateable vesting schedule over a period of 3 - 6 years. Accelerated vesting may occur on exceeding performance conditions leading to true up of share-based payment charges. The issue price is determined based on a defined adjustment to market price on the date of the award. The LTIP shares include leverage features and are entitled to dividends, if any, released along with the vested shares.

Opening balance
Awarded during the year
Bonus shares
Forfeiture and other adjustments
Transfer to employees / settlement
Closing balance

202	:3	2022		
No. of Shares	US\$ 000's	No. of Shares	US\$ 000's	
203,507,210	28,657	184,325,599	17,082	
43,845,042	16,950	145,490,734	22,532	
		4,461,209	150	
(1,300,687)			=	
(96,976,385)	(12,398)	(130,770,332)	(10,957)	
149,075,180	33,209	203,507,210	28,657	

In case of the employee share purchase plans including LTIP, the US\$ amounts reported in the table above represents the gross vesting charge of the respective schemes as determined under IFRS 2-Share-based payments at the date of the award and not the value of the shares. The release of these shares are subject to future retention, performance and service conditions. The number of shares included in the table above refer to the total employee participation in the various plans that remain unvested and undelivered as at the reporting date.



59

NOTES TO THE CONSOLIDATED FINANCIAL STATEMENTS for the year ended 31 December 2023

US\$ 000's

2022

22 OTHER OPERATING EXPENSES

Investment advisory expenses	18,895	18,571
Rent	5,629	2,925
Professional and consultancy fees	12,510	13,213
Legal expenses	2,593	2,183
Depreciation	11,244	5,841
Expenses relating to non-banking subsidiaries	5,850	11,570
Other operating expenses	46,915	23,229
	103,636	77,532

23 IMPAIRMENT ALLOWANCES

Bank balances
Treasury portfolio (note 7)
Financing contracts (note 8)
Co-investments (note 11)
Proprietary investments (note 10)
Other receivables (note 12)
Commitments and financial guarantees

2023	2022
16 9,115	(13) 2,836
10,210 1,606	6,935
872	(82)
(1,368) 8	(6,320) (46)
20,459	3,310

2023

60

NOTES TO THE CONSOLIDATED FINANCIAL STATEMENTS for the year ended 31 December 2023

US\$ 000's

24 RELATED PARTY TRANSACTIONS

Parties are considered to be related if one party has the ability to control the other party or exercise significant influence over the other party in making financial and operating decisions. Related parties include entities over which the Group exercises significant influence, major shareholders, directors and executive management of the Group. A significant portion of the Group's management fees are from entities over which the Group exercises influence (assets under management). Although these entities are considered related parties, the Group administers and manages these entities on behalf of its clients, who are by and large third parties and are the economic beneficiaries of the underlying investments. The transactions with these entities are based on agreed terms.

The significant related party transactions during the year and balances as at year end included in these consolidated financial statements are as follows:

		Related partie	4		
2023	Associates / Joint venture	Key management personnel	Significant shareholders / entities in which directors are interested	Assets under management including special purpose and other entities	Total
Assets	Volitaro	personner	are interested	outer citation	- i Giai
Cash and bank balances					
Treasury portfolio				70,546	70,546
Financing contracts	<u></u>	11,202	85,055	19,489	115,746
Proprietary investment	827,161	-	7,686	13,667	848,514
Co investment Receivables and other	-	-	-	243,393	243,393
assets	190,505	6,731	1,507	330,038	528,781
Liabilities Current account Placements from financial,	2,971	16	29,233	19,122	51,342
non-financial institutions and individuals Payables and accruals	- 96,115	5,602 7,196	8,622	- 198,943	14,224 302,254
Equity of investment account holders	2,485	5,027	44,145	14,422	66,079

61

NOTES TO THE CONSOLIDATED FINANCIAL STATEMENTS for the year ended 31 December 2023

US\$ 000's

24 RELATED PARTY TRANSACTIONS (continued)

		Related parties			
2023	Associates / Joint venture	Key management personnel	Significant shareholders / entities in which directors are interested	Assets under management including special purpose and other entities	Total
Income					
Income from investment banking	ē		e	182,173	182,173
Income from commercial banking					
-Income from financing -Less: Return to investment account	-	790	8,536	-	9,326
holders	(37)	(249)	(14,257)	(16)	(14,559)
- Less: Finance expense	=	(271)	(11,655)	19	(11,926)
Treasury and other income	35,069	-	-	6,333	41,402
Expenses					
Operating expenses	=	(1,180)	=	(151)	(1,331)
Staff Cost	5	(18,206)	ā	(a)	(18,206)
Finance Cost	-	-	-	(3,188)	(3,188)

NOTES TO THE CONSOLIDATED FINANCIAL STATEMENTS

for the year ended 31 December 2023

US\$ 000's

24 RELATED PARTY TRANSACTIONS (continued)

		Related parties	5		
2022	Associates / Joint venture	Key management personnel	Significant shareholders / entities in which directors are interested	Assets under management including special purpose and other entities	Total
Assets					
Cash and bank balances	-	- u	-	12,777	12,777
Treasury portfolio				70,656	70,656
Financing contracts	-	8,411	38,181	18,201	64,793
Proprietary investment	836,251	8	6,058	12	842,309
Co investment	-	-	-	142,665	142,665
Receivables and other assets	62,045	5,326	721	198,231	266,323
Liabilities Current account Placements from financial, non-financial institutions	1,918	183	2,003	13,973	18,077
and individuals	_	3,379	22,697	24,077	50,153
Payables and accruals	36,009	1,565	-	139,529	177,103
Equity of investment account holders	3,239	2,875	33,328	148,114	187,556

		Related partie			
2022 Income	Associates / Joint venture	Key management personnel	Significant shareholders / entities in which directors are interested	Assets under management including special purpose and other entities	Total
Income from investment banking	-	-	-	124,244	124,244
Income from commercial banking	-	-	-	-	-
 Income from financing 	-	525	1,263		1,788
-Fee and other income -Less: Return to investment account holders	*		*		
december of	27	101	8,631	11	8,770
- Less: Finance expense Income from proprietary and co-investments	- 27,246	-	1,932	- 25,154	54,332
Treasury and other income	8	:=:	-	797	805
Expenses Operating expenses Staff Cost	-	(8,116)*	(0.000)		(8,116)
Finance Cost	-	(6)	(3,989)	5	(3,995)

^{*} The amount presented excluded bonus to key management personnel for 2022 as allocation has not been finalized at the date of approval of these consolidated financial statements.



63

NOTES TO THE CONSOLIDATED FINANCIAL STATEMENTS for the year ended 31 December 2023

US\$ 000's

24 RELATED PARTY TRANSACTIONS (continued)

Key management personnel

Key management personnel of the Group comprise of the Board of Directors and key members of management having authority and responsibility for planning, directing and controlling the activities of the Group and its significant banking subsidiary.

During the year, there were no direct participation of directors in investments promoted by the Group.

The key management personnel compensation is as follows:

Board members' remuneration, fees and allowance Salaries, other short-term benefits and expenses Post-employment benefits

2023	2022
2,944	2,981
17,811	15,203
1,028	289

25 ASSETS UNDER MANAGEMENT AND CUSTODIAL ASSETS

- i. The Group provides corporate administration, investment management and advisory services to its project companies, which involve the Group making decisions on behalf of such entities. Assets that are held in such capacity are not included in these consolidated financial statements. At the reporting date, the Group had assets under management of US\$ 10,028 million (31 December 2022: US\$ 7,845 million). During the year, the Group had charged management fees and performance fee amounting to US\$ 18,652 thousand (31 December 2022: US\$ 33,536 thousand).
- Custodial assets comprise assets of the discretionary portfolio management ('DPM') accounts amounting to US\$ 3,351,184 thousand, of which US\$ 1,040,768 thousand related to the Bank's investment products.

64

NOTES TO THE CONSOLIDATED FINANCIAL STATEMENTS for the year ended 31 December 2023

US\$ 000's

26 EARNINGS PER SHARE

Basic earnings per share

Basic earnings per share is calculated by dividing the profit for the year by the weighted average number of equity shares outstanding during the year.

The weighted average number of ordinary equity shares for the comparative periods presented are adjusted for the issue of shares during the year without corresponding change in resources.

In thousands of shares

Weighted average number of shares for basic and diluted earnings

2023	2022
3,493,154	3,426,503

Diluted earnings per share

Diluted earnings per share is calculated by adjusting the weighted average number of ordinary shares outstanding to assume conversion of all dilutive potential ordinary shares. Potential ordinary shares are considered to be dilutive when, and only when, their conversion to ordinary shares would decrease earnings per share or increase the loss per share.

27 ZAKAH AND SOCIAL RESPONSIBILITY

Zakah is directly borne by the shareholders on distributed profits and investors in restricted investment accounts. The Bank does not collect or pay Zakah on behalf of its shareholders and investors in restricted investment accounts. Zakah payable by the shareholders is computed by the Bank on the basis of the method prescribed (net assets method) by the Bank's Shari'a Supervisory Board and notified to shareholders annually.

The Group discharges its social responsibilities through donations to charitable causes and social organisations.

28 EARNINGS PROHIBITED BY SHARI'A

The Group is committed to avoid recognising any income generated from non-sharia sources. Accordingly, all non-sharia income is credited to a charity account where the Group uses these funds for charitable means. Movements in non-sharia funds are shown in the statement of sources and uses of charity funds. The Group receives interest from deposits placed with the CBB and other incidental or required deposits. These earnings are utilised exclusively for charitable purposes and amount to US\$ 278 thousand (2022: US\$ 88 thousand).

29 SHARI'A SUPERVISORY BOARD

The Group's Shari'a Supervisory Board comprise four Islamic scholars who review the Group's compliance with general Shari'a principles and specific fatwas, rulings and guidelines issued. Their review includes examination of evidence relating to the documentation and procedures adopted by the Group to ensure that its activities are conducted in accordance with Islamic Shari'a principles.



NOTES TO THE CONSOLIDATED FINANCIAL STATEMENTS for the year ended 31 December 2023

US\$ 000's

30 MATURITY PROFILE

The table below shows the maturity profile of the Group's assets and unrecognised commitments on the basis of their contractual maturity. Where such contractual maturity is not available, the Group has considered expected realisation / settlement profile for assets and liabilities respectively. For undiscounted contractual maturity of financial liabilities, refer note 36.

Ì	Un to 2	3 to 6	6 months	1 to 3	Over 3	
31 December 2023 Assets	Up to 3 months	months	to 1 year	years	years	Total
Cash and bank balances	343,314	8,660	22,976	1,934		376,884
Treasury portfolio	2,490,581	68,210	62,469	787,230	1,726,542	5,135,032
Financing contracts	182,611	48,429	185,568	315,080	805,626	1,537,314
Real estate investment	-	1=1		=	1,371,932	1,371,932
Proprietary investments	B	(<u>*</u>		967,123	77,604	1,044,727
Co-investments	(5)	(=)		254,610		254,610
Receivables and prepayments	99,635	10,548	244,732	69,265	363,460	787,640
Property and equipment	120	121			274,721	274,721
Asset held for sale	338,619	-	5	9	9	338,619
Total assets	3,454,760	135,847	515,745	2,395,242	4,619,885	11,121,479
Liabilities						
Client's funds	145,221	(5)	61,001	=	=	206,222
Placements from financial institutions	1,512,670	302,464	311,295	160,780	36,008	2,323,217
Placements from non-financial	200 240	96 074	242 500	101 702	200 427	000.050
institutions and individuals Current account	209,240	86,071	243,599	121,703	299,437	960,050
Term financing	11,517	25,408	1 005	13,902	152,870	203,697
Payables and accruals	606,741	149,239	1,095	1,089,757	277,475	2,124,307
Liabilities held for sale	206,274 230,562	137,068	14,519	85,524	104,671	548,056 230,562
Total liabilities		700.050	- - C24 E20	4 474 000	070.404	
Equity of investment account	2,922,225	700,250	631,509	1,471,666	870,461	6,596,111
holders	2,031,934	272,393	656,972	395,218	94,489	3,451,006
Off-balance sheet items						
Commitments	02.470	18,366	22 402	E0 222	138	203,697
Restricted investment accounts	92,478	10,300	33,483	59,232	138	550
resulcted investment accounts	=		J	4,208	=	4,208

66

NOTES TO THE CONSOLIDATED FINANCIAL STATEMENTS for the year ended 31 December 2023

US\$ 000's

30 MATURITY PROFILE (continued)

				ĺ	
Up to 3	3 to 6	6 months	524 995	250 20	700-100 x0100
months	months	to 1 year	1 to 3 years	Over 3 years	Total
826,393	7,374	13,552	10,920	120	858,239
1,291,520	249,557	447,769	417,228	1,803,946	4,210,020
156,765	56,091	164,272	291,676	766,434	1,435,238
=	=	:=:		1,287,085	1,287,085
=	=	-	927,704	77,349	1,005,053
9	1,852	120	140,199		142,051
213,908	105,435	56,540	50,526	163,460	589,869
		(-	-	232,736	232,736
				96431040-969 10 02	25
2,488,586	420,309	682,133	1,838,253	4,331,010	9,760,291
87,488	=	35,812	1=2		123,300
2,361,964	516,253	639,419	210,554	62,680	3,790,870
155 755	101.005	051.001	400.005	100 505	
	source Transporter	251,034	and a Marca and a second		1,064,258
A20.5000.0000	BM 20 MINUTED AND	-	The approximation of	12 Y2.533332 E5	131,234
519,046	192,074	276,200	649,172	305,706	1,942,198
227,764	116,763	36,390	42,446	2 0	423,363
3,361,498	963,578	1,238,855	1,379,754	531,538	7,475,223
99,588	35,406	86,546	288,470	703,664	1,213,674
56,565	4,098	48,923	95,664	234	205,484
		1 m	4,162	1 (0)	4,162
	1,291,520 156,765 - - 213,908 - 2,488,586 87,488 2,361,964 159,739 5,497 519,046 227,764 3,361,498	months months 826,393 7,374 1,291,520 249,557 156,765 56,091 - - - 1,852 213,908 105,435 - - 2,488,586 420,309 87,488 - 2,361,964 516,253 159,739 121,865 5,497 16,623 519,046 192,074 227,764 116,763 3,361,498 963,578 99,588 35,406	months months to 1 year 826,393 7,374 13,552 1,291,520 249,557 447,769 156,765 56,091 164,272 - - - - 1,852 - 213,908 105,435 56,540 - - - 2,488,586 420,309 682,133 87,488 - 35,812 2,361,964 516,253 639,419 159,739 121,865 251,034 5,497 16,623 - 519,046 192,074 276,200 227,764 116,763 36,390 3,361,498 963,578 1,238,855 99,588 35,406 86,546	months to 1 year 1 to 3 years 826,393 7,374 13,552 10,920 1,291,520 249,557 447,769 417,228 156,765 56,091 164,272 291,676 - - - 927,704 - 1,852 - 140,199 213,908 105,435 56,540 50,526 - - - - 2,488,586 420,309 682,133 1,838,253 87,488 - 35,812 - 2,361,964 516,253 639,419 210,554 159,739 121,865 251,034 423,025 5,497 16,623 - 54,557 519,046 192,074 276,200 649,172 227,764 116,763 36,390 42,446 3,361,498 963,578 1,238,855 1,379,754 99,588 35,406 86,546 288,470 56,565 4,098 48,923 95,664 <td>months months to 1 year 1 to 3 years Over 3 years 826,393 7,374 13,552 10,920 - 1,291,520 249,557 447,769 417,228 1,803,946 156,765 56,091 164,272 291,676 766,434 - - - - 1,287,085 - - 927,704 77,349 - 1,852 - 140,199 - 213,908 105,435 56,540 50,526 163,460 - - - 232,736 2,488,586 420,309 682,133 1,838,253 4,331,010 87,488 - 35,812 - - 2,361,964 516,253 639,419 210,554 62,680 159,739 121,865 251,034 423,025 108,595 5,497 16,623 - 54,557 54,557 519,046 192,074 276,200 649,172 305,706 227,764<!--</td--></td>	months months to 1 year 1 to 3 years Over 3 years 826,393 7,374 13,552 10,920 - 1,291,520 249,557 447,769 417,228 1,803,946 156,765 56,091 164,272 291,676 766,434 - - - - 1,287,085 - - 927,704 77,349 - 1,852 - 140,199 - 213,908 105,435 56,540 50,526 163,460 - - - 232,736 2,488,586 420,309 682,133 1,838,253 4,331,010 87,488 - 35,812 - - 2,361,964 516,253 639,419 210,554 62,680 159,739 121,865 251,034 423,025 108,595 5,497 16,623 - 54,557 54,557 519,046 192,074 276,200 649,172 305,706 227,764 </td

GFH FINANCIAL GROUP BSC

NOTES TO THE CONSOLIDATED FINANCIAL STATEMENTS for the year ended 31 December 2023

CONCENTRATION OF ASSETS, LIABILITIES AND EQUITY OF INVESTMENT ACC 31

(a) li

a) Industry sector	-
31 December 2023	Banks and financial instit
Assets	Danks and initiation instit
Cash and bank balances	
Treasury portfolio	4,
Financing contracts	
Real estate investments	
Proprietary investment	
Co-investment	
Receivables and prepayments	
Property and equipment	
Asset held for sale	
Total assets	5,
Liabilities	
Client's funds	
Placements from financial institutions	2,
Placements from non-financial institutions and individuals	**
Customer accounts	
Term financing	2,
Payables and accruals	
Liabilities held for sale	
Total liabilities	5,
Fauity of Investment secount helders	
Equity of Investment account holders	
Off-balance sheet items Commitments	
Restricted investment accounts	
Resincted investment accounts	

Notional amount of Derivative

OUNT HOLDERS

utions	Real estate	Others	Total
359,436	13,253	4,195	376,884
071,499	207,677	855,856	5,135,032
90,540	735,117	711,657	1,537,314
5	1,371,932	85	1,371,932
720,208	153,916	170,603	1,044,727
143,140	111,470	10 00	254,610
40,528	125,420	621,692	787,640
4,927	78,683	191,111	274,721
_	338,619	51 = 0	338,619
			,
430,278	3,136,087	2,555,114	11,121,479
203,341	-	2,881	206,222
323,217	5 5	32.T	2,323,217
4,027	×	956,023	960,050
934	9,899	192,864	203,697
110,286	14,021	50 4 0	2,124,307
414,074	A	133,982	548,056
=	P	230,562	230,562
055,879	23,920	1,516,312	6,596,111
348,787	166,159	2,936,060	3,451,006
654	78,463	124,581	203,698
	4,208		4,208
558,500	-		558,500

GFH FINANCIAL GROUP BSC

NOTES TO THE CONSOLIDATED FINANCIAL STATEMENTS for the year ended 31 December 2023

Concentration of assets, liabilities and equity of investment account holders (continued) 31 Industry sector (continued) а

	Banks and fina
31 December 2022	institutions
Assets	
Cash and bank balances	84
Treasury portfolio	3,13
Financing contracts	10
Real estate investments	
Proprietary investment	75
Co-investment	13
Receivables and prepayments	13
Property and equipment	
Total assets	5,11
Liabilities	
Client's funds	1*
Placements from financial institutions	3,79
Placements from non-financial institutions and individuals	~~
Customer accounts	
Term financing	1,92
Payables and accruals	24
Total liabilities	6,09
Equity of Investment account holders	27
Off-balance sheet items	
Commitments	
Restricted investment accounts	

Notional amount of Derivative

US\$ 000's

ancial			
S	Real estate	Others	Total
15,828	11,596	815	858,239
84,903	73,182	1,001,935	4,210,020
7,608	561,420	766,210	1,435,238
3	1,287,085	E	1,287,085
57,834	229,337	17,882	1,005,053
80,833	11,218	E	142,051
89,696	97,951	352,222	589,869
2,189	37,165	193,382	232,736
8,891	2,308,954	2,332,446	9,760,291
19,375	:=	3,925	123,300
90,870	Ξ	Æ	3,790,870
9,821	1,477	1,052,960	1,064,258
4,138	18,735	108,361	131,234
26,760	15,438	-	1,942,198
10,730	50,054	132,579	423,363
1,694	85,704	1,297,825	7,475,223
72,093	51,262	890,319	1,213,674
	SO MANUAL PROPERTY.	AS 20, 93 ASSESS	and other property
=	117,301	88,183	205,484
<u> </u>	4,162	2	4,162
8,500	ie.		58,500



GFH FINANCIAL GROUP BSC

NOTES TO THE CONSOLIDATED FINANCIAL STATEMENTS for the year ended 31 December 2023

31 Concentration of assets, liabilities and equity of investment account holders (continued

•	The second secon	The second secon
b	Geogran	hic region
	Cograp	hic region

	GCC	
31 December 2023	countries	MEI
Assets		
Cash and bank balances	322,098	
Treasury portfolio	3,239,875	4.
Financing contracts	1,489,776	
Real estate investment	1,362,718	
Proprietary investment	1,035,609	
Co-investments	167,221	
Receivables and prepayments	622,346	
Property and equipment	274,721	
Assets held for sale	338,619	
	8,852,983	4
Total assets	300 43	
Liabilities		
Client's funds	203,341	
Placements from financial,	2,323,217	
Placements non-financial institutions and individuals	733,239	2
Customer accounts	149,968	
Financing liabilities	1,629,941	
Payables and accruals	414,283	
Liabilities held for sale	230,562	
		N3_0
Total liabilities	5,684,551	2
	0.000.000	
Equity of investment account holders	3,360,289	
Off-balance sheet items		
Commitments	154,550	
Restricted investment accounts	4,067	
Notional amount of Derivative	<u> </u>	

Concentration by location for assets is measured based on the location of the undinvestment (which is generally based in tax efficient jurisdictions).



)

l .			2	
IA	Asia	North America	Others	Total
361	82	50,188	4,155	376,884
15,603	œ	269,765	1,179,789	5,135,032
8	-	31,514	16,024	1,537,314
-	7,430	1 = 1	1,784	1,371,932
=		1,976	7,142	1,044,727
=	505	28,077	58,807	254,610
22,552	3,520	131,310	7,912	787,640
<u>~</u>	=	-	-	274,721
-		(m.		338,619
8,516	11,537	512,830	1,275,613	11,121,479
=	=	c=0	2,881	206,222
=	Œ.		=	2,323,217
26,487	# 1	=	324	960,050
=	53,729	177	Ā	203,697
=	= 0	1=	494,366	2,124,307
=		82,590	51,183	548,056
=	(-)()	7-	-	230,562
06 407	52 720	82,590	548,754	C 50C 111
26,487	53,729	62,390	546,754	6,596,111
2,329	4,218	i i	84,170	3,451,006
₩	딸	49,147	E .	203,697
=		141	=	4,208
=	=:	558,500	2	558,500

erlying operating assets, and not based on the location of the

GFH FINANCIAL GROUP BSC

NOTES TO THE CONSOLIDATED FINANCIAL STATEMENTS for the year ended 31 December 2022

31 Concentration of assets, liabilities and equity of investment account holders (continue b Geography sector (continued)

	GCC	
31 December 2022	countries	ME
Assets		
Cash and bank balances	691,915	
Treasury portfolio	3,318,666	1
Financing contracts	1,379,761	
Real estate investment	1,037,847	2
Proprietary investment	993,219	
Co-investments	46,780	
Receivables and prepayments	550,502	
Property and equipment	224,358	
Total assets	8,243,048	4
Liabilities		
Client's funds	119,375	
Placements from financial,	3,790,870	
Placements non-financial institutions and individuals	903,367	1
Customer accounts	131,019	
Financing liabilities	773,566	
Payables and accruals	257,100	
Total liabilities	5,975,297	1
Equity of investment account holders	1,191,653	
Off-balance sheet items		
Commitments	142,992	
Restricted investment accounts	4,022	
Notional amount of Derivative	20	
		-

Concentration by location for assets is measured based on the location of the underlying oper (which is generally based in tax efficient jurisdictions).



1)

		North		
NA	Asia	America	Others	Total
0.0000000000000000000000000000000000000	Volved 475	200400000000000000000000000000000000000		
361	40	74,484	91,439	858,239
35,813	=	108,785	646,756	4,210,020
39,526	 0	12	15,939	1,435,238
32,284	7,609	1=0	9,345	1,287,085
=	œ.	970	11,834	1,005,053
=	505	93,028	1,738	142,051
22,387	3,477	9,873	3,630	589,869
=	#6	8,244	134	232,736
30,371	11,631	294,426	780,815	9,760,291
=		:=:	3,925	123,300
-	= 0		=	3,790,870
60,666		225	Ā	1,064,258
-	215	:-	=	131,234
5.	G.	447,647	720,985	1,942,198
6,010	(4 0)	141,637	18,616	423,363
				,
66,676	215	589,509	743,526	7,475,223
			±	
=	21,910	<u>~=</u> :	111	1,213,674
			_	
2	er e	62,492	=	205,484
н.		140	=	4,162
2	140	58,500	2	58,500

ating assets, and not based on the location of the investment



GFH FINANCIAL GROUP BSC

71

NOTES TO THE CONSOLIDATED FINANCIAL STATEMENTS for the year ended 31 December 2023

US\$ 000's

32 OPERATING SEGMENTS

The Group has three distinct operating segments, Real Estate Development, Investment Banking and Commercial Banking, which are the Group's strategic business units. The strategic business units offer different products and services and are managed separately because they require different strategies for management and resource allocation within the Group. For each of the strategic business units, the Group's Board of Directors (chief operating decision makers) review internal management reports on a quarterly basis.

The following summary describes the operations in each of the Group's operating reportable segments:


- Investment Banking: The Banking segment of the Group is focused on private equity and asset management domains. The private equity activities include acquisition of interests in unlisted or listed businesses at prices lower than anticipated values. The asset management unit is responsible for identifying and managing investments in yielding real estate in the target markets of the GCC. The investment banking activities focuses on providing structuring capabilities in Islamic asset-backed and equity capital markets, Islamic financial advisory and mid-sized mergers and acquisition transactions.
- Commercial Banking: These include commercial and corporate banking, retail banking, wealth
 management, structured investment products and project financing facilities of the Group's
 commercial banking subsidiary.
- Proprietary and treasury All common costs and activities treasury and residual investment
 assets, excluding those that are carried independently by the reportable segments which are
 included within the respective segment, are considered as part of the proprietary and treasury
 activities of the Group.

The performance of each operating segment is measured based on segment results and are reviewed by the management committee and the Board of Directors on a quarterly basis. Segment results is used to measure performance as management believes that such information is most relevant in evaluating the results of certain segments relative to other entities that operate within these industries. Inter-segment pricing, if any is determined on an arm's length basis.

The Group classifies directly attributable revenue and cost relating to transactions originating from respective segments as segment revenue and segment expenses respectively. Indirect costs is allocated based on cost drivers/factors that can be identified with the segment and/ or the related activities. The internal management reports are designed to reflect revenue and cost for respective segments which are measured against the budgeted figures. The unallocated revenues, expenses, assets and liabilities related to entity-wide corporate activities and treasury activities at the Group level. Segment revenue and expenses were net-off inter segment revenue and expenses.

The Group has primary operations in Bahrain and the Group does not have any significant independent overseas branches/divisions in the banking business. The geographic concentration of assets and liabilities is disclosed in note 31 (b) to the consolidated financial statements.







32 OPERATING SEGMENTS (continued)

Information regarding the results of each reportable segment is included below:

31 December 2023

Segment revenue

Segment expenses

Impairment allowance

Segment result

Segment assets

Segment liabilities

Equity of investment account holders

Other segment information

Equity accounted investees

Commitments



Investment banking	Commercial banking	Proprietary and Treasury	Total
201,371	67,793	100,363	369,527
(145,620)	(51,106)	(47,115)	(243,841)
; 	(3,896)	(16,563)	(20,459)
55,751	12,791	36,685	105,227
278,056	3,985,192	6,858,231	11,121,479
208,859	2,146,851	4,240,401	6,596,111
\$150	1,420,854	2,030,152	3,451,006
350	8,656	128,734	137,390
49,147	154,550	22	203,697

32 OPERATING SEGMENTS (continued)

31 December 2022

Segment revenue

Segment expenses (including impairment allowances)

Impairment allowance

Segment result

Segment assets

Segment liabilities

Equity of investment account holders

Other segment information

Equity accounted investees

Commitments



73

US\$ 000's

Investment banking	Commercial banking	Proprietary and Treasury	Total
120,503	78,972	98,287	297,762
(69,675)	(50,538)	(76,532)	(196,745)
==	(4,770)	1,460	(3,310)
50,828	23,664	23,215	97,707
201,828	3,785,535	5,772,928	9,760,291
171,359	1,761,879	5,541,985	7,475,223
-	1,189,016	24,658	1,213,674
:-	5,303	98,168	103,471
55,485	142,992	7,007	205,484

74

US\$ 000's

33 FAIR VALUE OF FINANCIAL INSTRUMENTS

Fair value is an amount for which an asset could be exchanged, or a liability settled, between knowledgeable, willing parties in an arm's length transaction. This represents the price that would be received to sell an asset or paid to transfer a liability in an orderly transaction between market participants at the measurement date.

Underlying the definition of fair value is a presumption that an enterprise is a going concern without any intention or need to liquidate, curtail materially the scale of its operations or undertake a transaction on adverse terms.

As at 31 December 2023 and 31 December 2022, the fair value of bank balances, placements with financial institutions, other financial assets, investors' fund, placements from financial and other institutions and other financial liabilities are not expected to be materially different from their carrying values as these are short term in nature and are re-priced frequently to market rates, where applicable. Investment securities carried at fair value through income statement are carried at their fair values determined using quoted market prices and internal valuation models.

The fair value of quoted Sukuk carried at amortised cost (net of impairment allowances) of US\$ 2,448,322 thousand (31 December 2022: US\$ 2,240,360 thousand). There are no material changes in the fair values of the Sukuk's carried at amortised cost subsequent to the reporting date until the date of signing the consolidated financial statements for the year ended 31 December 2023.

Fair value hierarchy

The table below analyses the financial instruments carried at fair value, by valuation method. The different levels have been defined as follows:

- Level 1: quoted prices (unadjusted) in active markets for identical assets and liabilities
- Level 2: inputs other than quoted prices included within Level 1 that are observable for the asset or liability, either directly (i.e. as prices) or indirectly (i.e. derived from prices)
- Level 3: inputs for the asset or liability that are not based on observable market data (unobservable inputs).





NOTES TO THE CONSOLIDATED FINANCIAL STATEMENTS

for the year ended 31 December 2023

US\$ 000's

33 FAIR VALUE OF FINANCIAL INSTRUMENTS (continued)

b) FAIR VALUE HIERARCHY (continued)

31 December 2023

- (i) Proprietary investmentsInvestment securities carried at fair value through:
 - income statement
 - equity

(ii) Treasury portfolio

Investment securities carried at fair value through:

- income statement
- equity

iii) Co-investments

Investment securities carried at fair value through equity

Investment securities carried at fair value through income statement

24	Decer		2022
.51	1 16061	TIL YOU	11111

- (iii) Proprietary investments
 Investment securities carried at fair value through:
 - income statement
 - equity
- (iv) Treasury portfolio

Investment securities carried at fair value through:

- income statement
- equity
- iii) Co-investments

Investment securities carried at fair value through equity

Investment securities carried at fair value through income statement

Level 1	Level 2	Level 3	Total
US\$ 000's	US\$ 000's	US\$ 000's	US\$ 000's
9	22	2	α.
17,194	=	=	17,194
	827,012	64,045	891,057
17,194	827,012	64,045	908,251
	434,133		434,133
817,626	=	- 9	817,626
817,626	434,133	-	1,251,759
	-	247,048	247,048
		4877 1140 220724	Nector interestations
-2	==	9,168	9,168
-	-	256,216	256,216
834,820	1,261,145	320,261	2,416,226

1	1	1	
Level 1	Level 2	Level 3	Total
US\$ 000's	US\$ 000's	US\$ 000's	US\$ 000's
9,480	=	-	9,480
836,251	9	55,893	892,144
845,731		55,893	901,624
-0	374,653		374,653
879,171	2	*	879,171
879,171	374,653	(2)	1,253,824
		131,553	131,553
		-	-
		10,498	10,498
		142,051	142,051
1,724,902	374,653	197,944	2,297,499



76

US\$ 000's

2022

2023

33 FAIR VALUE OF FINANCIAL INSTRUMENTS (continued)

The table below shows the reconciliation of movements in value of investments measured using Level 3 inputs:

At 31 December	320,261	197,944
Fair value changes during the year	(1,135)	(48,398)
Purchases	127,134	37,561
Disposals at carrying value	(3,682)	(54,521)
At 1 January	197,944	263,302

The potential effect of using reasonable possible alternative assumptions for fair valuing certain equity investments classified as level 3 are summarised below:

As on 31 December 2023:

Valuation technique used	Key unobservable inputs	Fair value at 31 December 2023 US\$ '000	Reasonable possible shift +/- (in average input)	Increase I (decrease) in valuation
Market multiples approach	Comparable Companies trading Multiple and Discounted Cashflows	44,905	+/- 5%	2245 / (2,245)
Market multiples approach	Comparable Companies Method	1,700	+/- 5%	85 / (85)
Discounted cash flow	Terminal growth rate	64,475	+/- 5%	3224 / (3,224)
Discounted cash flow	Weighted average cost of capital	10,890	+/- 5%	544 / (544)
Weighted Average	Discounted Cashflows and NAV	18,543	+/- 5%	927 / (927)
Weighted Average	NAV and Comparable Transactions Multiple method	7,600	+/- 5%	380 / (380)
Adjusted Net Asset Value	NAV	172,148	+/- 5%	8,419 / (8,419)
		320,261		

As on 31 December 2022:

Valuation technique used	Key unobservable inputs	Fair value at 31 December 2022	Reasonable possible shift +/- (in average input)	Increase / (decrease) in valuation
Market multiples approach	Price to book	5,609	+/- 5%	280 / (280)
Market multiples approach	Enterprise value to EBITDA	6,151	+/- 5%	308 / (308)
Market multiples approach	Capitalised Earnings Method	2,814	+/- 5%	141 / (141)
Market multiples approach	Comparable Companies trading Multiple and Discounted Cashflows	16,505	+/- 5%	825 / (825)
Discounted cash flow	Terminal growth rate	15,003	+/- 5%	750 / (750)
Discounted cash flow	Weighted average cost of capital	69,085	+/- 5%	3,454 / (3,454)
Adjusted Net Asset Value		82,777	+/- 5%	4,139 / (4,139)
		197,944		
		197,944		

US\$ 000's

34 COMMITMENTS AND CONTINGENCIES

The commitments contracted in the normal course of business of the Group are as follows:

Undrawn commitments to extend finance Financial guarantees Capital commitments for infrastructure development projects Commitment to lend

31 December 2023	31 December 2022		
113,873 40,677 49,147	100,422 49,044 55,485 533		
203,697	205,484		

Performance obligations

During the ordinary course of business, the Group may enter into performance obligations in respect of its infrastructure development projects. It is the usual practice of the Group to pass these performance obligations, wherever possible, on to the companies that own the projects. In the opinion of the management, no liabilities are expected to materialise on the Group as at 31 December 2023 due to the performance of any of its projects.

Litigations and claims

The Group has a number of claims and litigations filed against it in connection with projects promoted by the Bank in the past and with certain transactions. Further, claims against the Bank also have been filed by former employees. Based on the advice of the Bank's external legal counsel, the management is of the opinion that the Bank has strong grounds to successfully defend itself against these claims. Appropriate provision have been made in the books of accounts. No further disclosures regarding contingent liabilities arising from any such claims are being made by the Bank as the directors of the Bank believe that such disclosures may be prejudicial to the Bank's legal position.

35 FINANCIAL RISK MANAGEMENT

Overview

Financial assets of the Group comprise bank balances, placements with financial and other institutions, investment securities and other receivable balances. Financial liabilities of the Group comprise investors' funds, placements from financial and other institutions, term financing and other payable balances. Accounting policies for financial assets and liabilities are set out in note 4.

The Group has exposure to the following risks from its use of financial instruments:

- credit risk;
- liquidity risk;
- market risks; and
- operational risk

This note presents information about the Group's exposure to each of the above risks, the Bank's objectives, policies and processes for measuring and managing risk, and the Group's management of capital. The material subsidiaries consolidated in these financial statements have independent risk management frameworks which is monitored by the respective Board of Directors of the subsidiaries. Accordingly, such risk management policies, procedures and practices are not included in these consolidated financial statements.

Risk management framework

The key element of our risk management philosophy is for the Risk Management Department ('RMD') to provide independent monitoring and control while working closely with the business units which ultimately own the risks. The Head of Risk Management reports to the Board Audit and Risk Committee.

78

US\$ 000's

35 FINANCIAL RISK MANAGEMENT (continued)

The Board of Directors has overall responsibility for establishing our risk culture and ensuring that an effective risk management framework is in place. The Board has delegated its authority to the Board Audit and Risk Committee (ARC), which is responsible for implementing risk management policies, guidelines and limits and ensuring that monitoring processes are in place. The RMD, together with the Internal Audit and Compliance Departments, provide independent assurance that all types of risk are being measured and managed in accordance with the policies and guidelines set by the Board of Directors.

The RMD submits a quarterly Risk Overview Report along with a detailed Liquidity Risk Report to the Board of Directors. The Risk Overview Report describes the potential issues for a wide range of risk factors and classifies the risk factors from low to high. The Liquidity Risk Report measure the Group's liquidity risk profile against policy guidelines and regulatory benchmarks. An additional report is prepared by the respective investment units that give updated status and impairment assessment of each investment, a description of significant developments on projects or issues as well as an update on the strategy and exit plan for each project.

a) Credit risk

Credit risk is the risk of financial loss to the Group if a customer or counterparty to a financial instrument fails to meet its contractual obligations, and arises principally from the Group's, placements with financial institutions, Financing contracts and other receivables from project companies. For risk management reporting purposes, the Group considers and consolidates all elements of credit risk exposure (such as individual obligor default risk, country, sector risk and sector concentration risk, related party exposure, etc.).

The Group had updated its inputs and assumptions for computation of ECL (refer note 4 p).

Management of investment and credit risk

The Board of Directors has delegated responsibility for the management of credit risk to its Board Investment Committee (BIC). This committee establishes operating guidelines and reviews and endorses the Management Investment and Credit Committee recommendations for investment strategies, products and services. Its actions are in accordance with the investment policies adopted by the Board of Directors.

The RMD is responsible for oversight of the Group's credit risk, including:

- Ensuring that the Group has in place investment and credit policies, covering credit
 assessment, risk reporting, documentary and legal procedures, whilst the Compliance
 Department is responsible for ensuring compliance with regulatory and statutory
 requirements.
- Overseeing the establishment of the authorisation structure for the approval and renewal of investment and credit facilities. Authorisation limits are governed by the Board approved Delegated Authority Limits (DAL) Matrix.
- Reviewing and assessing credit risk. Risk Management department assesses all investment and credit exposures in excess of designated limits, prior to investments / facilities being committed. Renewals and reviews of investments / facilities are subject to the same review process.



US\$ 000's

79

35 FINANCIAL RISK MANAGEMENT (continued)

- a) Credit risk (continued)
 - Ongoing review of credit exposures. The credit review of the commercial banking exposure is managed and governed by the Board of Directors of KHCB and is consistent with the practices appropriate for retail banks. The risk assessment approach is used by the Parent Bank in determining where impairment provisions may be required against specific investment / credit exposures at its board. The current risk assessment process classifies credit exposures into two broad categories "Unimpaired" and "Impaired", reflecting risk of default and the availability of collateral or other credit risk mitigation. Risk is assessed on an individual basis for each investment / receivable and is reviewed at least once a year. The Group does not perform a collective assessment of impairment for its credit exposures as the credit characteristics of each exposure is considered to be different. Risk profile of exposures are subject to regular reviews.
 - Reviewing compliance of business units with agreed exposure limits, including those for selected industries, country risk and product types. Providing advice, guidance and specialist skills to business units to promote best practice throughout the Group in the management of investment / credit risk.

The Risk Management Department works alongside the Investment Department at all stages of the deal cycle, from pre-investment due diligence to exit, and provides an independent review of every transaction. A fair evaluation of investments takes place periodically with inputs from the Investment department. Quarterly updates of investments are presented to the Board of Directors or their respective committees. Regular audits of business units and Group credit processes are undertaken by Internal Audit.



80

US\$ 000's

35 FINANCIAL RISK MANAGEMENT (continued)

a) Credit risk (continued)

Exposures subject to credit risk

31 December 2023	Stage 1	Stage 2	Stage 3	Total
Balances with banks and placements with financial institutions				
Grade 1 -6 Low-Fair Risk	1,834,947	361		1,835,308
Gross carrying amount	1,834,947	361		1,835,308
Less expected credit losses	(50)	(2)		(52)
Net carrying amount	1,834,897	359		1,835,256
Financing contracts				
Grade 8 -10 Impaired	-	-	126,743	126,743
Past due but not impaired				
Grade 1-6 Low-Fair Risk	51,387	129,006		180,393
Grade 7 Watch list	3,472	28,905		32,377
Past due comprises:				X3x
Up to 30 days	51,422	51,310		102,732
30-60 days	2,681	62,491		65,172
60-90 days	756	67,610		68,366
Neither past due nor impaired				
Grade 1-6 Low-Fair Risk	1,143,064	98,987		1,242,051
Grade 7 Watch list	204	4,027	120	4,231
Gross carrying amount	1,198,127	284,425	126,743	1,609,295
Less expected credit losses	(5,002)	(25,798)	(41,183)	(71,983)
Net carrying amount	1,193,125	258,627	85,560	1,537,312

81

NOTES TO THE CONSOLIDATED FINANCIAL STATEMENTS

for the year ended 31 December 2023

US\$ 000's

35 FINANCIAL RISK MANAGEMENT (continued)

a) Credit risk (continued)

31 December 2023	Stage 1	Stage 2	Stage 3	Total
Investment in Sukuk				
Grade 8 -10 Impaired		-	3,496	3,496
Grade 1-6 Low-Fair Risk	2,936,026	329,087	×.	3,265,113
Gross carrying amount	2,936,026	329,087	3,496	3,268,609
Less: expected credit losses	(4,317)	(18,265)	(3,496)	(26,078)
Net carrying amount	2,931,709	310,822		3,242,531
Commitments and financial guarantees				
Grade 8 -10 Impaired	121	-	121	:=
Grade 1-6 Low-Fair Risk	198,705	5,072	16	203,792
Grade 7 Watch list	121	-	(=)	3±
Gross carrying amount (note 35)	198,705	5,072	16	203,792
Less: expected credit losses	:=:	(95)	:=:	(95)
Net carrying amount	198,705	4,977	16	203,697
Total net carrying amount	6,158,436	574,785	85,576	6,818,796

82

NOTES TO THE CONSOLIDATED FINANCIAL STATEMENTS

for the year ended 31 December 2023

US\$ 000's

35 FINANCIAL RISK MANAGEMENT (continued)

a) Credit risk (continued)

31 December 2022	Stage 1	Stage 2	Stage 3	Total
Balances with banks and placements with financial institutions				
Grade 1 -6 Low-Fair Risk	1,587,198 -	361 -		1,587,559 -
Gross carrying amount	1,587,198	361	-	1,587,559
Less expected credit losses	(27)	(2)	-	(29)
Net carrying amount	1,587,171	359	-	1,587,530
Financing facilities				
Grade 8 -10 Impaired	-	-	69,565	69,565
Past due but not impaired				
Grade 1-6 Low-Fair Risk	254,167	73,411	141	327,578
Grade 7 Watch list	194	37,319	12)	37,513
Past due comprises:				
55Up to 30 days	106,111	50,417	(목)	156,528
30-60 days	25,652	8,430	12)	34,082
60-90 days	122,600	51,883	×	174,483
Neither past due nor impaired				
Grade 1-6 Low-Fair Risk	1,002,997	39,393	-	1,042,390
Grade 7 Watch list	213	22,348	127	22,561
Gross carrying amount	1,257,573	172,471	69,565	1,499,609
Less expected credit losses	(18,047)	(12,810)	(33,514)	(64,371)
Net carrying amount	1,239,526	159,661	36,051	1,435,238

NOTES TO THE CONSOLIDATED FINANCIAL STATEMENTS

for the year ended 31 December 2023

US\$ 000's

83

35 FINANCIAL RISK MANAGEMENT (continued)

a) Credit risk (continued)

31 December 2022	Stage 1	Stage 2	Stage 3	Total
Gross carrying amount	423,885	58,171	17,809	499,865
Less expected credit losses	2,205	2,655	7,851	12,711
Net carrying amount	421,680	55,516	9,958	487,154
Investment in Sukuk				
Grade 8 -10 Impaired	· ·	-	3,496	3,496
Grade 1-6 Low-Fair Risk	2,930,803	156,004		3,086,807
Gross carrying amount	2,930,803	156,004	3,496	3,090,303
Less: expected credit losses	4,940	8,796	3,496	17,232
Net carrying amount	2,925,863	147,208	-	3,073,071
Commitments and financial guarantees				
Grade 8 -10 Impaired				
Grade 1-6 Low-Fair Risk	204,189	939	16	205,144
Grade 7 Watch list		342	-	342
Gross carrying amount (note 35)	204,189	1,281	16	205,486
Less: expected credit losses	-	3	-	3
Net carrying amount	204,189	1,278	16	205,483
Total net carrying amount	5,956,746	308,508	36,067	6,301,321

Significant increase in credit risk

When determining whether the risk of default on an exposure subject to credit risk has increased significantly since initial recognition, the Bank considers reasonable and supportable information that is relevant and available without undue cost or effort. This includes both quantitative and qualitative information and analysis, based on the Bank's historical experience and expert credit assessment and including forward-looking information.

In determining whether credit risk has increased significantly since initial recognition, the following criteria are considered:

- Downgrade in risk rating according to the approved ECL policy;
- Facilities restructured during previous twelve months;
- Qualitative indicators; and
- Facilities overdue by 30 days as at the reporting date subject to rebuttal in deserving circumstances.

Credit risk grades

The Group allocates each exposure to credit risk grade based on a variety of data that is determined to be predictive of the risk of default and applying experienced credit judgement. Credit risk grades are defined using qualitative and quantitative factors that are indicative of risk of default. These factors vary depending on the nature of the exposure and the type of borrower.

Credit risk grades are defined and calibrated such that the risk of default occurring increases exponentially as the credit risk deteriorates so, for example, the difference in risk of default between credit risk grades 1 and 2 is smaller than the difference between credit risk grades 2 and 3.

Each exposure is allocated to a credit risk grade at initial recognition based on available information about the borrower. Exposures are subject to ongoing monitoring, which may result in an exposure being moved to a different credit risk grade. Exposers are rated 1 to 10 with 1 to being good and 7 being watch list and 8, 9 and 10 default grades. The monitoring typically involves use of the following data.

84

US\$ 000's

35 FINANCIAL RISK MANAGEMENT (continued)

Corporate exposures

- Information obtained during periodic review of customer files- e.g. audited financial statements, management accounts, budgets and projections. Examples of areas of particular focus are: gross profit margins, financial leverage ratios, debt service coverage, compliance with covenants, quality of management, senior management changes
- Data from credit reference agencies, press articles, changes in external credit ratings
- Quoted bond and credit default swap (CDS) prices for the borrower where available
- Actual and expected significant changes in the political, regulatory and technological environment of the borrower or in its business activities

Retail exposures

- Internally collected data on customer behaviour -e.g. utilisation of credit card facilities
- · Affordability metrics
- External data from credit reference agencies including industry-standard credit scores

All exposures

- Payment record this includes overdue status as well as a range of variables about payment ratios
- Utilisation of the granted limit
- · Requests for and granting of forbearance
- Existing and forecast changes in business, financial and economic conditions

Generating the term structure of PD

Credit risk grades are a primary input into the determination of the term structure of PD for exposures. The Group collects performance and default information about its credit risk exposures analyzed by jurisdiction or region and by type of product and borrower as well as by credit risk grading.

The Group employs statistical models to analyze the data collected and generate estimates of the remaining lifetime PD of exposures and how these are expected to change as a result of the passage of time.

This analysis includes the identification and calibration of relationships between changes in default rates and changes in key macro-economic factors as well as in-depth analysis of the impact of certain other factors (e.g. forbearance experience) on the risk of default. For most exposures, key macro-economic indicators include: GDP growth, benchmark profit rates and oil price. For exposures to specific industries and/or regions. The analysis may extend to relevant commodity and/or real estate prices.

Based on advice from the Group Market Risk Committee and economic experts and consideration of a variety of external actual and forecast information, the Group formulates a 'base case' view of the future direction of relevant economic variables as well as a representative range of other possible forecast scenarios (see discussion below on incorporation of forward-looking information). The Group then uses these forecasts to adjust its estimates of PDs.



US\$ 000's

85

35 FINANCIAL RISK MANAGEMENT (continued)

Determining whether credit risk has increased significantly.

The criteria for determining whether credit risk has increased significantly vary by portfolio and include quantitative changes in PDs and qualitative factors, including a backstop based on delinquency. Using its expert credit judgement and, where possible, relevant historical experience, the Group may determine that an exposure has undergone a significant increase in credit risk based on particular qualitative indicators that it considers are indicative of such and whose effect may not otherwise be fully reflected in its quantitative analysis on a timely basis.

Qualitative indicators, including different criteria used for different portfolios credit cards, commercial real estate etc.

As a backstop, the Group considers that a significant increase in credit risk occurs no later than when an asset is more than 30 days past due. Days past due are determined by counting the number of days since the earliest elapsed due date in respect of which full payment has not been received. Due dates are determined without considering any grace period that might be available to the borrower. For the purpose of calculating ECL for the year ended 31 December 2023, the Bank has applied the backstop of 74 days as against 30 days, in line with the CBB concessionary measures.

The Group monitors the effectiveness of the criteria used to identify significant increases in credit risk by regular reviews to confirm that:

- the criteria are capable of identifying significant increases in credit risk before an exposure is in default;
- the criteria do not align with the point in time when an asset becomes 30 days past due;
 and
- there is no unwarranted volatility in loss allowance from transfers between 12-month PD (stage 1) and lifetime PD (stage 2).

Definition of default

The Group considers an exposure subject to credit risk to be in default when:

- the borrower is unlikely to pay its credit obligations to the Group in full, without recourse by the Group to actions such as realising security (if any is held);
- the borrower is more than 90 days past due on any material obligation to the Group; or
- It is becoming probable that the borrower will restructure the asset as a result of bankruptcy
 due to the borrower's inability to pay its credit obligation.

In assessing whether the borrower is in default, the Group considers qualitative and quantitative indicators. The definition of default aligns with that applied by the Group for regulatory capital purposes.

Incorporation of forward-looking information

The Group incorporates forward-looking information into both its assessment of whether the credit risk of an instrument has increased significantly since its initial recognition and its measurement of ECL. Based on advice from the Group Market Risk Committee and economic experts and consideration of a variety of external actual and forecast information. The Group formulates a 'base case' view of the future direction of relevant economic variables as well as a representative range of other possible forecast scenarios. This process involves developing two or more additional economic scenarios and considering the relative probabilities of each outcome.



86

US\$ 000's

35 FINANCIAL RISK MANAGEMENT (continued)

External information includes economic data and forecasts published by governmental bodies and monetary authorities in the countries where the Group operates, supranational organisations such as the OECD and the International Monetary Fund, and selected private-sector and academic forecasters.

The base case represents a most-likely outcome and is aligned with information used by the Group for other purposes such as strategic planning and budgeting. The other scenarios represent more optimistic and more pessimistic outcomes. Periodically, the Group carries out stress testing of more extreme shocks to calibrate its determination of these other representative scenarios.

The Group has identified and documented key drivers of credit risk and credit losses for each portfolio of financial instruments and, using an analysis of historical data, has estimated relationships between macro-economic variables and credit risk and credit losses. The economic scenarios used as at 31 December 2023 included the key indicators for the selected countries such as the unemployment rates, profit rates and the GDP growth.

Modified exposures subject to credit risk

The contractual terms of an exposure subject to credit risk may be modified for a number of reasons, including changing market conditions, customer retention and other factors not related to a current or potential credit deterioration of the customer.

When the terms of a financial asset are modified and the modification does not result in derecognition, the determination of whether the asset's credit risk has increased significantly reflects comparison of:

- · Its remaining lifetime PD at the reporting date based on the modified terms; with
- The remaining lifetime PD estimated based on data at initial recognition and the original contractual terms.

The Group renegotiates financing to customers in financial difficulties (referred to as 'forbearance activities') to maximise collection opportunities and minimise the risk of default. Under the Group's forbearance policy, forbearance of Financing contracts is granted on a selective basis if the debtor is currently in default on its debt or if there is a high risk of default, there is evidence that the debtor made all reasonable efforts to pay under the original contractual terms and the debtor is expected to be able to meet the revised terms.

The revised terms usually include extending the maturity, changing the timing of profit payments and amending the terms of loan covenants. Both retail and corporate loans are subject to the forbearance policy.

Generally, forbearance is a qualitative indicator of a significant increase in credit risk and an expectation of forbearance may constitute evidence that an exposure is credit-impaired / in default (refer note 4). A customer needs to demonstrate consistently good payment behaviour over a period of time (12 months) before the exposure is no longer considered to be credit-impaired/ in default or the PD is considered to have decreased such that the loss allowance reverts to being measured at an amount equal to 12-month ECL.

87

US\$ 000's

35 FINANCIAL RISK MANAGEMENT (continued)

Measurement of ECLs

ECLs are a probability-weighted estimate of credit losses. Credit losses are measured as the present value of all cash shortfalls (i.e. the difference between the cash flows due to the entity in accordance with the contract and the cash flows that the Group expects to receive). ECLs are discounted at the effective profit rate of the exposure subject to credit risk.

The key inputs into the measurement of ECL are the term structure of the following variables:

- probability of default (PD);
- loss given default (LGD); and
- exposure at default (EAD).

These parameters are generally derived from internally developed statistical models and other historical data. They are adjusted to reflect forward-looking information as described above.

PD estimates are estimates at a certain date, which are calculated based on statistical rating models, and assessed using rating tools tailored to the various categories of counterparties and exposures. These statistical models are based on internally compiled data comprising both quantitative and qualitative factors. Where it is available, market data may also be used to derive the PD for large corporate counterparties. If a counterparty or exposure migrates between rating classes, then this will lead to a change in the estimate of the associated PD.

LGD is the magnitude of the likely loss if there is a default. The Group estimates LGD parameters based on the history of recovery rates of claims against defaulted counterparties. The LGD models consider the structure, collateral, seniority of the claim, counterparty industry and recovery costs of any collateral that is integral to the financial asset. For Financing contracts secured by retail property, LTV ratios are a key parameter in determining LGD. They are calculated on a discounted cash flow basis using the effective profit rate as the discounting factor.

EAD represents the expected exposure in the event of a default. The Group derives the EAD from the current exposure to the counterparty and potential changes to the current amount allowed under the contract including amortisation. The EAD of a financial asset is its gross carrying amount. For lending commitments and financial guarantees, the EAD includes the amount drawn, as well as potential future amounts that may be drawn under the contract, which are estimated based on historical observations.

The following tables show reconciliations from the opening to the closing balance of the loss allowance: 12-month ECL, lifetime ECL and credit-impaired.



for the year ended 31 December 2023

US\$ 000's

35 FINANCIAL RISK MANAGEMENT (continued)

2023	12month ECL (Stage1)	Lifetime ECL not credit impaired (Stage2)	Lifetime ECL Credit impaired (Stage3)	Total 2023
Balance at 1 January	33,243	20,785	36,855	90,883
Transfer to 12-month ECL	(1,554)	2,429	(875)	-
Transfer to lifetime ECL non- credit-impaired Transfer to lifetime ECL credit-	(4,562)	4,711	(149)	-
impaired	(2,313)	(602)	2,915	-
Write-off	-	-	(2,596)	(2,596)
Charge for the period	(6,577)	16,877	10,159	20,459
Balance at 31 December	18,237	44,200	46,309	108,746

Break down of ECL by category of assets in the consolidated statement of financial position and off-balance sheet commitments:

2023	12 month ECL (Stage 1)	Lifetime ECL not credit impaired (Stage 2)	Lifetime ECL credit impaired (Stage 3)	Total 2023
Balances with banks Treasury portfolio Financing contracts Other financial receivables Investment securities Financing commitments and financial guarantees	18 4,300 4,788 7,945 912	21 18,265 25,804 13 -	3,513 41,390 - 1,606 (200)	39 26,078 71,982 7,958 2,518
Balance at 31 December	18,237	44,200	46,309	108,746

2022	12month ECL (Stage1)	Lifetime ECL not credit impaired (Stage2)	Lifetime ECL Credit impaired (Stage3)	Total 2022
Balance at 1 January	27,656	10,632	63,297	101,585
Transfer to 12-month ECL Transfer to lifetime ECL non- credit-impaired	3,128 6,417	(2,056) 1,738	(1,072) (8,155)	-
Transfer to lifetime ECL credit- impaired	(149)	(34)	183	-
Write-off	-	-	(14,012)	(14,012)
Charge for the period	(3,809)	10,505	(3,386)	3,310
Balance at 31 December	33,243	20,785	36,855	90,883

NOTES TO THE CONSOLIDATED FINANCIAL STATEMENTS

for the year ended 31 December 2023

US\$ 000's

89

35 FINANCIAL RISK MANAGEMENT (continued)

2022	12month ECL (Stage 1)	Lifetime ECL not credit impaired (Stage 2)	Lifetime ECL credit impaired (Stage 3)	Total 2022
Balances with banks Treasury portfolio Financing contracts Other financial receivables Investment securities Financing commitments and financial guarantees	11 5,482 18,130 9,240 42	2 8,796 11,911 76 -	2,684 34,332 - - (161)	13 16,962 64,373 9,316 42
Balance at 31 December 2022	33,243	20,785	36,855	90,883

Break down of ECL by category of assets in the consolidated statement of financial position and off-balance sheet commitments:

Renegotiated facilities

During the year, facilities of BD 31,733 thousand (2022: BD 2,559 thousand) were renegotiated, out of which BD 18,076 thousand (2022: BD 920 thousand) are classified as neither past due nor impaired as of 31 December 2023. The renegotiated terms usually require settlement of profits accrued till date on the facility and/or part payment of the principal and/or obtaining of additional collateral coverage. The renegotiated facilities are subject to revised credit assessments and independent review by the RMD. Of the total past due facilities of BD 107,870 thousand (2022: BD 126,815 thousand) only instalments of BD 6,294 thousand (2022: BD 78,729 thousand) are past due as at 31 December 2023.

Allowances for impairment

The Group makes provisions for impairment on individual assets classified under grades 8,9 and 10. This is done on the basis of the present value of projected future cash flows from the assets themselves and consideration of the value of the collateral securities available. On a collective basis, the Bank has provided for impairment losses based on management's judgment of the extent of losses incurred but not identified based on the current economic and credit conditions.

Non-accrual basis

The Group classifies financing facility/Sukuk as non-accrual status, if the facility/Sukuk is past due greater than 90 days or there is reasonable doubt about the collectability of the receivable amount. The profits on such facilities are not recognized in the income statement until there are repayments from the borrower or the exposure is upgraded to regular status.

Write-off policy

The gross carrying amount of a financial asset is written off when the Group has no reasonable expectations of recovering a financial asset in its entirety or a portion thereof. The Group expects no significant recovery from the amount written off. However, financial assets that are written off could still be subject to enforcement activities in order to comply with the Group's procedures for recovery of amounts due. During the year, the Group has written off financing facilities amounting to BD 90 thousand (2022: BD 4,129 thousand) which were fully impaired. The Group has recovered BD 3,199 thousand from a financing facility written off in previous years (2022: BD 1,808 thousand).



US\$ 000's

90

35 FINANCIAL RISK MANAGEMENT (continued)

Collaterals

The Group holds collateral against Financing contracts and receivables from assets acquired for leasing in the form of mortgage/ pledge over property, listed securities, other assets and guarantees. Estimates of fair value are based on the value of collateral assessed at the time of borrowing. Valuation of collateral is updated when the loan is put on a watch list and the loan is monitored more closely. Collateral generally is not held against exposure to other banks and financial institutions. An estimate of the fair value of collateral and other security enhancements held against financial assets is shown below. This includes the value of financial guarantees from banks, but not corporate and personal guarantees as the values thereof are not readily quantifiable. The collateral values considered for disclosure are restricted to the extent of the outstanding exposures.

	31	December 20	23	31 December 2022			
	Financing contracts	Assets acquired for leasing (including lease rentals receivable)	Total	Financing contracts	Assets acquired for leasing (including lease rentals receivable)	Total	
Against impaired Property Other	11,408 1,973	21,716	33,124 1,973	47,292 5,987	50,594	97,886 5,987	
Against past due but not impaired Property Other	157,111 13,897	36,719 -	193,830 13,897	81,939 1,053	37,589	119,528 1,053	
Against neither past due nor impaired Property Other	347,817 22,499	373,714 -	721,531 22,499	1,038,080 117,048	804,483	1,842,563 117,048	
Total	554,705	432,149	986,854	1,291,399	892,666	2,184,065	

The average collateral coverage ratio on secured facilities is 147.47% at 31 December 2023 (31 December 2022: 149.71%).

Concentration risk

The geographical and industry wise distribution of assets and liabilities are set out in notes 31 (a) and (b).

Concentration risk arises when a number of counterparties are engaged in similar economic activities or activities in the same geographic region or have similar economic features that would cause their ability to meet contractual obligations to be similarly affected by changes in economic, political or other conditions. The Group seeks to manage its concentration risk by establishing and constantly monitoring geographic and industry wise concentration limits.

GFH FINANCIAL GROUP BSC NOTES TO THE CONSOLIDATED FINANCIAL STATEMENTS

91

US\$ 000's

for the year ended 31 December 2023

35 FINANCIAL RISK MANAGEMENT (continued)

An analysis of concentrations of credit risk of Financing contracts of the Group's business at the reporting date is shown below:

Concentration by
Sector
Banking and finance
J
Real estate
Construction
Trading
Manufacturing
Others
Total carrying amount

31 December 2023					
Financing contracts	Assets acquired for leasing	Total			
7,568		7,568			
187,324	478,212	665,536			
152,557		152,557			
159,735		159,735			
27,658		27,658			
454,282	69,979	524,261			
989,124	548,191	1,537,315			

31	31 December 2022						
Financing	Assets	Total					
contracts	acquired for						
	leasing						
9,247		9,247					
292,944	415,849	708,793					
138,886	æ	138,886					
133,706	7 <u>=</u> 1	133,706					
144,143	3.5	144,143					
229,158	71,305	300,463					
948,084	487,154	1,435,238					

b) Liquidity risk

Liquidity risk is defined as the risk that an entity will encounter difficulty in meeting obligations associated with financial liabilities that are settled by delivering cash or another financial asset.

Management of liquidity risk

The Group's approach to managing liquidity is to ensure, as far as possible, that it will always have sufficient liquidity to meet its liabilities when due, under both normal and stressed conditions, without incurring unacceptable losses or risking damage to the Group's reputation.

Treasury receives information from other business units regarding the liquidity profile of their financial assets and liabilities and details of other projected cash flows arising from projected future business. Treasury then aims to maintain a portfolio of short-term liquid assets, largely made up of short-term placements with financial and other institutions and other inter-bank facilities, to ensure that sufficient liquidity is maintained within the Group as a whole.

92

US\$ 000's

35 FINANCIAL RISK MANAGEMENT (continued)

The liquidity requirements of business units are met through treasury to cover any short-term fluctuations and longer-term funding to address any structural liquidity requirements.

The daily liquidity position is monitored, and regular liquidity stress testing is conducted under a variety of scenarios covering both normal and more severe market conditions. All liquidity policies and procedures are subject to review and approval by the Board of Directors. Daily reports cover the liquidity position of the Bank and is circulated to Management Committee (MANCOM). Moreover, quarterly reports are submitted to the Board of Directors on the liquidity position by RMD.

The table below shows the undiscounted cash flows on the Group's financial liabilities, including issued financial guarantee contracts, and unrecognised financing commitments on the basis of their earliest possible contractual maturity. For issued financial guarantee contracts, the maximum amount of the guarantee is allocated to the earliest period in which the guarantee could be called. The Group's expected cash flows on these instruments vary significantly from this analysis. Refer note 31 for the expected maturity profile of assets and liabilities.

93

US\$ 000's

35 FINANCIAL RISK MANAGEMENT (continued)

for the year ended 31 December 2023

		Gros	s undiscou	nted cash fl	ows		
			6				
31 December 2023	Up to 3	3 to 6	months	1 to 3	Over 3		Carrying
	months	months	to 1 year	years	years	Total	amount
Financial liabilities			~		~		
Clients' funds	145,221	120	61,001	2	=	206,222	206,222
Placements from financial							
institutions	1,512,670	302,464	311,295	160,780	36,008	2,323,217	2,323,217
Placements from non-	a a	22	20	20	2	a a	
financial institutions and							
individuals	209,243	86,071	243,599	121,703	299,434	960,050	960,050
Current accounts	11,517	25,408	0.50	13,902	152,870	203,697	203,697
Term financing	606,741	149,239	1,095	1,089,757	277,475	2,124,307	2,124,307
Payables and accruals	206,271	137,068	14,519	85,524	104,671	548,053	548,056
Liability held for sale	230,562	121	7 <u>~</u>	<u> </u>	-	230,562	230,562
Total liabilities	2,922,225	700,250	631,509	1,471,666	870,458	6,365,546	6,596,111
Equity of investment							
account holders	2,775,736	272,393	656,972	395,218	94,489	4,194,808	3,451,006
Commitment and							
contingencies	92,593	18,366	33,483	59,232	138	203,812	-

To manage the liquidity risk arising from financial liabilities, the Group aims to hold liquid assets comprising cash and cash equivalents, investment in managed funds and treasury shares for which there is an active and liquid market. These assets can be readily sold to meet liquidity requirements. Further, the Group is focussed on developing a pipeline of steady revenues and has undertaken cost reduction exercises that would improve its operating cash flows.

		Gro	ss undiscour	nted cash flo	ws		
	Up to 3	3 to 6	6 months	1 to 3	Over 3		Carrying
31 December 2022	months	months	to 1 year	years	years	Total	amount
Financial liabilities							
Clients' funds	87,488	181	35,812	14	e	123,300	123,300
Placements from financial							
institutions	2,361,964	516,253	639,419	210,554	62,680	3,790,870	3,790,870
Placements from non-	a a	8	0.	554	<i>a</i>	g. 35	20 20
financial institutions and							
individuals	159,739	121,865	251,034	423,025	108,595	1,064,258	1,064,258
Current accounts	5,497	16,623		54,557	54,557	131,234	131,234
Term financing	519,046	192,074	276,200	649,172	305,706	1,942,198	1,942,198
Payables and accruals	227,764	116,763	36,390	42,446	-	423,363	423,363
Total liabilities	3,361,498	963,578	1,238,855	1,379,754	531,538	7,475,223	7,475,223
					,		
Equity of investment							
account holders	843,389	35,406	86,546	288,470	703,664	1,957,475	1,213,674
Commitment and	- The Control of the	0	<i>a.</i>	EP	,5	- SE	Ar
contingencies	56,679	4,098	48,923	95,664	234	205,598	205,484

GFH FINANCIAL GROUP BSC NOTES TO THE CONSOLIDATED FINANCIAL STATEMENTS

for the year ended 31 December 2023

94

US\$ 000's

35 FINANCIAL RISK MANAGEMENT (continued)

Measures of liquidity

Liquidity is managed at an entity level and is not a Group wide measure. The Bank follows certain internal measures of liquidity. These metrics are intended to better reflect the liquidity position from a cash flow perspective and provide a target for the Group. These are liquidity coverage ratio, net stable funding ratio and stock of liquid assets.

For this purpose, the liquidity coverage ratio is based on an internally defined management criteria which identifies the amount of liquid assets (including inter- bank placements) the Bank holds that can be used to offset the net cash outflows for 30, 60 and 90 days time horizon. The net stable funding ratio measures the amount of long-term, stable sources of funding employed by an institution relative to the liquidity profiles of the assets funded and the potential for contingent calls on funding liquidity arising from off-balance sheet commitments and obligations.

Details of the ratio of liquid assets to total assets at the reporting date and during the year were as follows:

At 31 December Average for the year Maximum for the year Minimum for the year

Liquid asset / Total asset					
2023 2022					
49.56%	51.93%				
47.57%	48.04%				
49.56%	51.93%				
46.16%	45.65%				

LCR has been developed to promote short-term resilience of a bank's liquidity risk profile. The LCR requirements aim to ensure that a bank has an adequate stock of unencumbered high quality liquidity assets (HQLA) that consists of assets that can be converted into cash immediately to meet its liquidity needs for a 30 calendar day stressed liquidity period. The stock of unencumbered HQLA should enable the Bank to survive until day 30 of the stress scenario, by which time appropriate corrective actions would have been taken by management to find the necessary solutions to the liquidity crisis.

LCR is computed as a ratio of Stock of HQLA over the Net cash outflows over the next 30 calendar days. As of 31 December 2023, the Bank had an consolidated average LCR ratio for the year is 233%.

	Average balance for the year		
	31 December 31 Decem		
	2023	2022	
Stock of HQLA Net cashflows LCR %	444,865 196,313 233%	272,429 213,055 134%	
Minimum required by CBB	100%	100%	

NSFR is to promote the resilience of banks' liquidity risk profiles and to incentivise a more resilient banking sector over a longer time horizon. The NSFR will require banks to maintain a stable funding profile in relation to the composition of their assets and off-balance sheet activities. A sustainable funding structure is intended to reduce the likelihood that disruptions to a bank's regular sources of funding will erode its liquidity position in a way that would increase the risk of its failure and potentially lead to broader systemic stress. The NSFR limits overreliance on short-term wholesale funding, encourages better assessment of funding risk across all on-balance sheet and off-balance sheet items, and promotes funding stability.

GFH FINANCIAL GROUP BSC NOTES TO THE CONSOLIDATED FINANCIAL STATEMENTS

95

US\$ 000's

35 FINANCIAL RISK MANAGEMENT (continued)

for the year ended 31 December 2023

NSFR as a percentage is calculated as "Available stable funding" divided by "Required stable funding". As of 31 December 2023, the Bank had an consolidated NSFR ratio of 148%.

As at 31 December 2023

No.	Item	No Specified Maturity	Less than 6 months	More than 6 months and less than one year	Over one year	Total weighted value
Avai	lable Stable Funding (ASF):				
1	Capital:					
2	Regulatory Capital	1,023,275		н	64,133	1,087,409
3	Other Capital Instruments					
4	Retail deposits and deposits from small business customers:					
5	Stable deposits		159,304	36,446	3,763	189,725
6	Less stable deposits		1,964,119	518,381	503,663	2,737,913
7	Wholesale funding:					
8	Operational deposits					
9	Other Wholesale funding		4,157,571	544,672	1,438,472	5,452,622
10	Other liabilities:					
11	NSFR Shari'a-compliant hedging contract liabilities		-	-	-	
12	All other liabilities not included in the above categories	-	481,509	-	36,139	36,139
13	Total ASF					9,503,808
Requ	uired Stable Funding (RSF	·):				
14	Total NSFR high-quality liquid assets (HQLA)					97,918
15	Depsoits held at other financial institutions for opetational purposes					.,
16	Performing financing and sukuk/ securities:	-	1,841,985	=	791,830	949,354
17	Performing financial to financial institutions by level 1 HQLA	-	-	_	_	-

96

NOTES TO THE CONSOLIDATED FINANCIAL STATEMENTS for the year ended 31 December 2023

	S TO THE CONSOLIDATE e year ended 31 Decembe		STATEMENT	s		US\$ 000's
	Performing financing to financial institutions secured by non-level 1 HQLA and unsecured performing financing to					
18	financial institutions	-	19,610	934	1,041,445	895,500
	Performing financing to non- financial corporate clients, financing to retail and small business customers, and financing to sovereigns, central banks and PSEs, of		,			
19	which:	-	254,059	76,796	364,685	402,473
20	With a risk weight of less than or equal to 35% as per the CBB Capital Adequacy Ratio guidelines	_	_	_	_	_
	Performing residential					
21	mortgages, of which:	-	-	-	-	-
22	With a risk weight of less than or equal to 35% under the CBB Capital Adequacy Ratio Guidelines	_	_	_	_	_
23	Securities/sukuk that are not in default and do not qualify as HQLA, including exchange-traded equities	_	1,048,701	25,995	578,308	1,115,656
24	Other assets:					
25	Physical traded commodities, including gold	-				-
26	Assets posted as initial margin for Shari'a-compliant hedging contracts contracts and contributions to default funds of CCPs			_	_	-
07	NSFR Shari'a-compliant					0.405
27	hedging assets NSFR Shari'a-compliant hedging contract liabilities before deduction of variation		-	-	-	2,195
28	margin posted All other assets not		÷	H	÷	-
29	included in the above categories	2,908,175	_		_	2,908,175
	OBS items	2,000,170	-	-	-	1
30	Total RSF		-	-	-	62,381
31			3,164,354	103,726	2,776,269	6,433,652
32	NSFR(%)					148%

GFH FINANCIAL GROUP BSC NOTES TO THE CONSOLIDATED FINANCIAL STATEMENTS for the year ended 31 December 2023 36 FINANCIAL RISK MANAGEMENT (continued)

97

US\$ 000's

As at 31 December 2022

No.	ltem	No Specified Maturity	Less than 6 months	More than 6 months and less than one year	Over one year	Total weighted value
Availa	able Stable Funding (ASF):					
1	Capital:					
2	Regulatory Capital	1,004,974	-	-	53,171	1,058,145
	Other Capital					
3	Instruments		-		-	-
4	Retail deposits and deposits from small business customers:					
5	Stable deposits		158.056	15.076	26.054	190,530
6	Less stable deposits	-	1,684,867	423,803	328,355	2,226,158
7	Wholesale funding:		1,004,007	423,003	320,333	2,220,100
8						
9	Operational deposits Other Wholesale funding		3,548,055	931,464	1,303,542	2,656,368
10	Other liabilities:		3,346,033	931,404	1,303,342	2,000,000
11	NSFR Shari'a-compliant hedging contract liabilities					
	All other liabilities not included in the above		(0.11.071)			10.001
12	categories		311,371		43,201	43,201
13	Total ASF					
				Re	quired Stable	Funding (RSF):
	Total NSFR high-quality					
14		1,761,766				87,048
15	Deposits held at other financial institutions for operational purposes					
10	Performing financing and					
16			1,576,916		790.425	908,398
	Performing financial to financial institutions by		.,,			
17		v		~	-	-
	Performing financing to financial institutions secured by non-level 1 HQLA and unsecured					
18	performing financing to financial institutions		_ [94.704	1.050,345	940,145
10	Tillanciai institutions			94,704	1,030,343	840,143

US\$ 000's

36 FINANCIAL RISK MANAGEMENT (continued)

No.	ltem	No Specified Maturity	Less than 6 months	More than 6 months and less than one year	Over one year	Total weighted value
	Performing financing to non- financial corporate clients, financing to retail and small business customers, and financing to sovereigns, central					
19	banks and PSEs, of which:		294,926	102,548	279,352	380,316
19	With a risk weight of less		294,926	102,548	279,352	360,316
20	than or equal to 35% as per the CBB Capital Adequacy Ratio guidelines	_	-	: -	-	-
21	Performing residential mortgages, of which:				_	_
	With a risk weight of less		_			
22	than or equal to 35% under the CBB Capital Adequacy Ratio Guidelines	-	Ω.	ų.	-	ш
23	Securities/sukuk that are not in default and do not qualify as HQLA, including exchange- traded equities		945,435	388,631	426,531	1,093,564
24	Other assets:		-	300,031	- 420,001	1,000,004
25	Physical traded commodities, including gold	-				-
26	Assets posted as initial margin for Shari'a-compliant hedging contracts and contributions to default funds of CCPs			_	-	_
	NSFR Shari'a-compliant			2		
27	hedging assets		=	7=	=	-
28	NSFR Shari'a-compliant hedging contract liabilities before deduction of variation					
20	margin posted All other assets not		7		-	-
200	included in the above	2 000 005				2 000 205
29 30	categories OBS items	2,090,285	2	(PE)	=	2,090,285 43,344
31	Total RSF		2,817,278	585,882	2,546,653	5,543,102
32	NSFR(%)		2,017,270	300,002	2,070,000	111%

99

US\$ 000's

35 FINANCIAL RISK MANAGEMENT (continued)

c) Market risks

Market risk is the risk that changes in market prices, such as profit rate, equity prices, foreign exchange rates and credit spreads (not relating to changes in the obligor's / issuer's credit standing) will affect the Group's income, future cash flows or the value of its holdings of financial instruments. The objective of market risk management is to manage and control market risk exposures within acceptable parameters, while optimising the return on risk.

Management of market risks

As a matter of general policy, the Group shall not assume trading positions on its assets and liabilities, and hence the entire balance sheet is a non-trading portfolio. All foreign exchange risk within the Group is transferred to Treasury. The Group seeks to manage currency risk by continually monitoring exchange rates. Profit rate risk is managed principally through monitoring profit rate gaps and by having pre-approved limits for repricing bands. Overall authority for market risk is vested in the Board Audit and Risk Committee ('BARC'). RMD is responsible for the development of detailed risk management policies (subject to review and approval of the BARC).

Exposure to profit rate risk

Annual General Assembly Meetings

The principal risk to which non-trading portfolios are exposed is the risk of loss from fluctuations in the future cash flows or fair values of financial instrument because of a change in market profit rates. Majority of the Group's profit based asset and liabilities are short term in nature, except for certain long term liabilities which have been utilised to fund the Group's strategic investments in its associates.

100

US\$ 000's

35 FINANCIAL RISK MANAGEMENT (continued)

A summary of the Group's profit rate gap position on non-trading portfolios is as follows:

31 December 2023	Up to 3 months	3 to 6 months	6 months to 1 year	1 to 3 years	Over 3 years	Total
Assets			10 . you.	y c ure	y s ans	10101
Treasury portfolio	2,490,581	68,210	62,469	787,230	1,726,542	5,135,032
Financing contracts	183,833	48,429	185,568	315,080	804,404	1,537,314
Thanong contracts	100,000	10,120	100,000	010,000	001,101	1,001,011
Total assets	2,674,414	116,639	248,037	1,102,310	2,530,946	6,672,346
Liabilities						
Client's fund	145,221	1=1	61,001	-	-	206,222
Placements from financial institutions	1,512,670	302,464	311,295	160,780	36,008	2,323,217
Placements from non-financial	1,512,070	302,404	311,293	100,700	30,000	2,020,217
institutions and individuals	209,240	86,071	243,599	121,703	299,437	960,050
Term financing	606,741	149,239	1,095	1,089,757	277,475	2,124,307
Total liabilities	2,473,872	537,774	616,990	1,372,240	612,920	5,613,796
Equity of investment account holders	2,031,934	272,393	656,972	395,218	94,489	3,451,006
liolders	2,031,934	212,333	636,912	393,216	34,403	3,431,006
Profit rate sensitivity gap	(1,831,392)	(693,528)	(1,025,925)	(665,148)	1,823,537	(2,392,456)
			T		I	
31 December 2022	Up to 3 months	3 to 6 months	6 months to 1 year	1 to 3 years	Over 3 years	Total
Assets	months	montris	to i year	years	years	Total
Treasury portfolio	1,291,520	249,557	447,769	417,228	1,803,946	4 240 020
Financing contracts	NAMES OF STREET SHEETS AND ADDRESS OF THE STREET	240,007				
	156 765	56 001	10- 1-001 -0.000	1000 -000000000000000000000000000000000	-11.0111.0110.0110.0110.0110.011	4,210,020 1,435,238
G	156,765	56,091	164,272	291,676	766,434	1,435,238
Total assets	156,765 1,448,285	56,091 305,648	10- 1-001 -0.000	1000 -000000000000000000000000000000000	-11.0111.0110.0110.0110.0110.011	40.800.00000000000000000000000000000000
	VALUE OF STREET		164,272	291,676	766,434	1,435,238
Total assets Liabilities Client's fund	VALUE OF STREET		164,272	291,676	766,434	1,435,238
Total assets Liabilities Client's fund Placements from financial	1,448,285 87,488	305,648	164,272 612,041 35,812	291,676 708,904	766,434 2,570,380	1,435,238 5,645,258 123,300
Total assets Liabilities Client's fund Placements from financial institutions	1,448,285		164,272 612,041	291,676	766,434	1,435,238 5,645,258
Total assets Liabilities Client's fund Placements from financial	1,448,285 87,488	305,648	164,272 612,041 35,812	291,676 708,904	766,434 2,570,380	1,435,238 5,645,258 123,300
Total assets Liabilities Client's fund Placements from financial institutions Placements from non-financial	1,448,285 87,488 2,361,964 159,739	305,648 - 516,253 121,865	164,272 612,041 35,812 639,419 251,034	291,676 708,904 - 210,554 423,025	766,434 2,570,380 - 62,680 108,595	1,435,238 5,645,258 123,300 3,790,870 1,064,258
Total assets Liabilities Client's fund Placements from financial institutions Placements from non-financial institutions and individuals	1,448,285 87,488 2,361,964	305,648 - 516,253	164,272 612,041 35,812 639,419	291,676 708,904 - 210,554	766,434 2,570,380 - 62,680	1,435,238 5,645,258 123,300 3,790,870
Total assets Liabilities Client's fund Placements from financial institutions Placements from non-financial institutions and individuals	1,448,285 87,488 2,361,964 159,739	305,648 - 516,253 121,865	164,272 612,041 35,812 639,419 251,034	291,676 708,904 - 210,554 423,025	766,434 2,570,380 - 62,680 108,595	1,435,238 5,645,258 123,300 3,790,870 1,064,258
Total assets Liabilities Client's fund Placements from financial institutions Placements from non-financial institutions and individuals Term financing	1,448,285 87,488 2,361,964 159,739 519,046	305,648 - 516,253 121,865 192,074	164,272 612,041 35,812 639,419 251,034 276,200	291,676 708,904 - 210,554 423,025 649,172	766,434 2,570,380 - 62,680 108,595 305,706	1,435,238 5,645,258 123,300 3,790,870 1,064,258 1,942,198
Total assets Liabilities Client's fund Placements from financial institutions Placements from non-financial institutions and individuals Term financing Total liabilities Equity of investment account	1,448,285 87,488 2,361,964 159,739 519,046 3,128,237	305,648 - 516,253 121,865 192,074 830,192	164,272 612,041 35,812 639,419 251,034 276,200 1,202,465	291,676 708,904 - 210,554 423,025 649,172 1,282,751	766,434 2,570,380 - 62,680 108,595 305,706 476,981	1,435,238 5,645,258 123,300 3,790,870 1,064,258 1,942,198 6,920,626
Total assets Liabilities Client's fund Placements from financial institutions Placements from non-financial institutions and individuals Term financing Total liabilities	1,448,285 87,488 2,361,964 159,739 519,046	305,648 - 516,253 121,865 192,074	164,272 612,041 35,812 639,419 251,034 276,200	291,676 708,904 - 210,554 423,025 649,172	766,434 2,570,380 - 62,680 108,595 305,706	1,435,238 5,645,258 123,300 3,790,870 1,064,258 1,942,198
Total assets Liabilities Client's fund Placements from financial institutions Placements from non-financial institutions and individuals Term financing Total liabilities Equity of investment account	1,448,285 87,488 2,361,964 159,739 519,046 3,128,237	305,648 - 516,253 121,865 192,074 830,192	164,272 612,041 35,812 639,419 251,034 276,200 1,202,465	291,676 708,904 - 210,554 423,025 649,172 1,282,751	766,434 2,570,380 - 62,680 108,595 305,706 476,981	1,435,238 5,645,258 123,300 3,790,870 1,064,258 1,942,198 6,920,626

The management of profit rate risk against profit rate gap limits is supplemented by monitoring the sensitivity of the Group's financial assets and liabilities to various standard and non-standard profit rate scenarios. Standard scenarios that are considered include a 100 basis point (bp) parallel fall or rise in all yield curves worldwide. An analysis of the Group's sensitivity to an increase or decrease in market profit rates (assuming no asymmetrical movement in yield curves and a constant statement of financial position) is as follows:

NOTES TO THE CONSOLIDATED FINANCIAL STATEMENTS

for the year ended 31 December 2023

US\$ 000's

2022

101

35 FINANCIAL RISK MANAGEMENT (continued)

100 bps parallel increase / (decrease)	2023	2022
At 31 December	± 14,324	±24,890
Average for the year	± 15,798	±20,580
Maximum for the year	±20,633	±24,890
Minimum for the year	+7.971	+16 532

Overall, profit rate risk positions are managed by Treasury, which uses placements from / with financial institutions to manage the overall position arising from the Group's activities.

The effective average profit rates on the financial assets, liabilities and unrestricted investment accounts are as follows:

2023

Placements with financial institutions Financing contracts	3.80% 7.04%	3.46% 6.89%
Debt type investments Sukuk Placements from financial institutions, other entities and individuals	5.77% 4.13%	6.18% 4.53%
Term financing Equity of investment account holders	5.81% 4.64%	5.43% 3.28%

Derivatives held for risk management.

(i) The following table describes the fair values of derivatives held for risk management purposes by type of risk exposure.

	2023		2	022		
	US\$	US\$ '000		US\$ '000		\$ '000
	Asset	Liability				
Profit rate						
Designated in fair value hedges	58,500	н	8	H		
Designated in cash flow hedges	-	500,000		-		
Total profit rate derivatives	58,500	500,000	_	_		

(ii) The amounts relating to items designated as hedging instruments at 31 December 2023 were as follows.

		2023	
	Us	3\$ '000	
	Nominal amount	Carrying	gamount
Profit rate		Assets	Liabilities
Profit rate swaps – debt type investments	58,500	2,195	-
Profit rate swaps - Murabaha financing	500,000		3,213
	558,500	56,269	496,787

102

US\$ 000's

2022

35 FINANCIAL RISK MANAGEMENT (continued)

The amounts relating to items designated as hedging instruments at 31 December 2022 were US\$ Nil.

Exposure to foreign exchange risk

Currency risk is the risk that the value of a financial instrument will fluctuate due to changes in foreign exchange rates. The Groups major exposure is in GCC currencies, which are primarily pegged to the US Dollar. The Group had the following significant net exposures denominated in foreign currency as of 31 December from its financial instruments:

	US\$ '000 Equivalent	US\$ '000 Equivalent
Sterling Pounds	24,759	5,720
Euro	(625)	9,569
Australian Dollars	=	11,963
Kuwaiti Dinar	10,735	7,922
Turkish Lira	30,000	_
	**	
Other GCC Currencies (*)	(4,340,584)	(3,510,244)

2023

The management of foreign exchange risk against net exposure limits is supplemented by monitoring the sensitivity of the Group's financial assets and liabilities to various foreign exchange scenarios. Standard scenarios that are considered include a 5% plus / minus increase in exchange rates, other than GCC pegged currencies. An analysis of the Group's sensitivity to an increase or decrease in foreign exchange rates (assuming all other variables, primarily profit rates, remain constant) is as follows:

^(*) These currencies are pegged to the US Dollar.

103

US\$ 000's

35 FINANCIAL RISK MANAGEMENT (continued)

Sterling Pounds
Euros
Australian dollar
Kuwaiti dinar
Turkish Lira

2023 US\$ '000	2022 US\$ '000
Equivalent	Equivalent
±1,238	±286
±31	±478
₩.	±598
±537	±396
±1,500	-

Exposure to other market risks

Equity price risk on quoted investments is subject to regular monitoring by the Group. The price risk on managed funds is monitored using specified limits (stop loss limit, stop loss trigger and overall stop loss limit cap) set within the portfolio management contract for fund managers. The Group's equity type instruments carried at cost are exposed to risk of changes in equity values.

The significant estimates and judgements in relation to impairment assessment of fair value through equity investments carried at cost are included in note 5b(ii). The Group manages exposure to other price risks by actively monitoring the performance of the equity securities.

d) Operational risk

Operational risk is the risk of loss arising from systems and control failures, fraud and human errors, which can result in financial and reputation loss, and legal and regulatory consequences. The Group manages operational risk through appropriate controls, instituting segregation of duties and internal checks and balances, including internal audit and compliance. The Risk Management Department facilitates the management of Operational Risk by way of assisting in the identification of, monitoring and managing of operational risk in the Group.

During 2023, the Group did not have any significant issues relating to operational risks.

104

US\$ 000's

36 CAPITAL MANAGEMENT

The Group's regulator Central Bank of Bahrain (CBB) sets and monitors capital requirements for the Group as a whole. In implementing current capital requirements CBB requires the Group to maintain a prescribed ratio of total capital to total risk-weighted assets. The total regulatory capital base is net of prudential deductions for large exposures based on specific limits agreed with the regulator. Banking operations are categorised as either trading book or banking book, and risk-weighted assets are determined according to specified requirements that seek to reflect the varying levels of risk attached to assets and off-balance sheet exposures. The Group does not have a trading book.

The Group aims to maintain strong capital base so as to maintain investor, creditor and market confidence and to sustain the future development of the business.

The CBB sets and monitors capital requirements for the Bank as a whole. In implementing current capital requirements CBB requires the Bank to maintain a prescribed ratio of total capital to total risk-weighted assets. Capital adequacy regulations of CBB is based on the principles of Basel III and the IFSB guidelines.

The Bank's regulatory capital is analysed into two tiers:

Tier 1 capital: includes CET1 and AT1.

CET1 comprise of ordinary share capital that meet the classification as common shares for regulatory purposes, disclosed reserves including share premium, general reserves, legal / statutory reserve, common shares issued by consolidated banking subsidiaries of the Bank and held by third parties, retained earnings after regulatory adjustments relating to goodwill and items that are included in equity which are treated differently for capital adequacy purposes.

AT1 comprise of instruments that meet the criteria for inclusion in AT1, instruments issued by consolidated banking subsidiaries of the Bank held by third parties which meet the criteria of AT1, and regulatory adjustments applied in calculation of AT1.

Tier 2 capital

This includes instruments issued by the Bank that meet the criteria for inclusion in Tier 2 capital, stock surplus resulting from issue of Tier 2 capital, instruments issued by consolidated banking subsidiaries of the Bank held by third parties that meet the criteria for inclusion in Tier 2, general provisions held against unidentified losses on financing and qualify for inclusion within Tier 2, asset revaluation reserve from revaluation of fixed assets and instruments purposes and regulatory adjustments applied in the calculation of Tier 2 capital

The regulatory adjustments are subject to limits prescribed by the CBB requirements, these deductions would be effective in a phased manner through transitional arrangements from 2015 to 2018. The regulations prescribe higher risk weights for certain exposures that exceeds materiality thresholds. These regulatory adjustments required for certain items such as goodwill on mortgage service right, deferred tax assets, cash flow hedge reserve, gain on sale of related securitization transactions, defined benefit pension fund assets and liabilities, investment in own shares and reciprocal cross holdings in the capital of Banking and financial entities, investment in the capital of Banking and financial entities that are outside the scope of regulatory consolidation and where the Bank does not own more than 10% of issued common shares capital of the entity and significant

GFH FINANCIAL GROUP BSC NOTES TO THE CONSOLIDATED FINANCIAL STATEMENTS for the year ended 31 December 2023

105

US\$ 000's

36 CAPITAL MANAGEMENT (continued)

To combined the effect of COVID-19, the CBB has allowed the aggregate of modification loss and incremental ECL provision for stage 1 and stage 2 for the period from March to December 2020 to be added back to Tier 1 capital for the two years ending 31 December 2020 and 31 December 2021 and to deduct this amount proportionately from Tier 1 capital on an annual basis for three years ended 31 December 2022, and ending 31 December 2023 and 31 December 2024.

The Bank's regulatory capital position was as follows:

	31 December 2023	31 December 2022
CET 1 Capital before regulatory adjustments Less: regulatory adjustments	1,023,275	1,020,249
CET 1 Capital after regulatory adjustments T 2 Capital adjustments	1,023,275 64,133	1,020,249 52,628
Regulatory Capital	1,087,409	1,072,877
Risk weighted exposure:		
Credit Risk Weighted Assets	4,585,950	6,799,081
Market Risk Weighted Assets Operational Risk Weighted Assets	90,135 506,408	54,624 431,784
Total Regulatory Risk Weighted Assets	5,182,493	7,285,489
Investment risk reserve (30% only)	2	2
Profit equalization reserve (30% only)	3	3
Total Adjusted Risk Weighted Exposures	5,182,488	7,285,484
Capital Adequacy Ratio	20.98%	14.73%
Tier 1 Capital Adequacy Ratio	19.74%	14.00%
Minimum required by CBB	12.50%	12.50%

The allocation of capital between specific operations and activities is primarily driven by regulatory requirements. The Group's capital management policy seeks to maximise return on risk adjusted capital while satisfying all the regulatory requirements. The Group's policy on capital allocation is subject to regular review by the Board of Directors. The Group has complied with the externally imposed capital requirements set by the regulator for its consolidated capital adequacy ratio throughout the year.



US\$ 000's

37 ASSETS AND LIABILITIES HELD FOR SALE

Assets Liabilities Non-controlling interests


31 December 2023					
338,619 230,562 16,470					

31 Decembe 2022	r
	-
	1
	-

Assets and related liabilities held-for-sale represents the assets and liabilities of certain real estate investment and project entities within the group. The Group has an active plan approved by the Board, to sell its stake in these entities, and accordingly, the asset, liabilities and non-controlling interests acquired are classified as held-for-sale in the consolidated statement of financial position.

38 PRIOR PERIOD ADJUSTMENT

During the year, the Bank rectified the cumulative impact of certain operational incidents identified in its treasury portfolio bookings that related to prior periods through the opening retained earnings. These amounts would be recognized in future years as finance income as part of the amortized cost accounting of the yield in the treasury portfolio. It was considered impracticable to perform profit attribution for prior periods due to these assets being part of the jointly financed asset pools and accordingly the cumulative impact has been recognized in opening retained earnings as of 1 January 2023.



To approve the Board of Directors' recommendation to allocate the net profit of the year 2023 as follows:

- To transfer an amount of US\$ 10,522,700 to the statutory reserve.
- To allocate an amount of US\$ 2,000,000 to charity activities and civil society organizations;
- To distribute cash dividends of 6.2% of the nominal value of all the ordinary shares, net of treasury shares, of approximately US\$ 61 million, equivalent to US\$ 0.0164, BD 0.0062, UAE dirhams 0.0603 per share;
- To transfer the remaining amount of approximately \$29,340,300 as retained earnings for next year.

Event	Date
Cum-Dividend Date (Last day of trading with entitlement to dividends)	25 th March 2024
Ex-Dividend Date (First day of trading without entitlement to dividends)	26 th March 2024
Record Date for shares listed on Bahrain Bourse, Dubai Financial Market, and Abu Dhabi Securities Exchange (The day on which all shareholders whose names are on the share register will be entitled to dividends)	27 th March 2024
Record Date for Boursa Kuwait listed shares (The Day on which all shareholders whose names are on the share register will be entitled to dividends)	28 th March 2024

9th April 2024

Payment Date (The Day on which the dividends will be paid to the entitled shareholders)



To approve the Board's recommendation to allocate an amount of US\$1.9 million as remuneration for members of the Board of Directors.

To discuss and approve the corporate governance report for the financial year ended 31 December 2023, and the Group's compliance with all the governance requirements issued by the Central Bank of Bahrain.

GFH Financial Group B.S.C. Corporate Governance Report FY-2023

GFH Financial Group BSC ("GFH" or the "Bank") is an Islamic Wholesale bank that was established in 1999 in the Kingdom of Bahrain. GFH's business activities are carried in accordance with the principles of Islamic Sharia which include financial services, investment and commercial transactions, negotiable financial instruments, in addition to structured finance, securities and liquidity management designed to achieve profitable returns for investors.

In 2004, GFH Financial Group was converted from a closed shareholding company to a public shareholding company. Its shares are currently listed on the Bahrain Bourse, Boursa Kuwait, Dubai Financial Market, and Abu Dhabi Securities Exchange. Since its transformation into a public shareholding company, GFH has not only listed its shares on all four major stock exchanges in the GCC, but also strategically expanded its investment portfolio across the globe. In recent years, the Group has grown to manage over US\$21 billion in assets, with pivotal expansions including the establishment and acquisition of its subsidiaries GFH Partners and GFH Capital. This growth underlines the Group's commitment to diversifying investments and maximizing returns in alignment with Islamic Sharia principles. GFH's issuance of Sukuk listed on the London Stock Exchange and NASDAQ Dubai in 2020 further exemplifies its innovative approach to Islamic financial services.

GFH's innovative strategies have garnered international acclaim, securing its position as one of Middle East's Top 30 Biggest Asset Managers by Forbes in both 2021 and 2022. Additionally, Euromoney recognized it as Bahrain's Investment Banking Market Leader for 2022 and 2023. Further testament to its leadership, in 2022, Forbes ranked Hisham Alrayes as one of the "Top 100 CEOs in the Middle East". Furthermore, Hisham Alrayes was honored as the Financial Services' CEO of the Year by Arabian Business consecutively in 2021, 2022, and 2023, highlighting GFH's prominent role in shaping the financial services landscape.

In 2022, GFH spun out legacy real estate and infrastructure investments through the creation of Infracorp, and within the same year Infracorp issued \$900 million green sukuk on the London Stock Exchange – the first-ever green sukuk issued by a Bahraini entity – for which GFH Financial Group was the Sole Lead Manager.

Furthermore, GFH joined long term strategic partnership with both FII and the World Economic Forum in the year 2023 and the Bank expanded its regional portfolio to acquire logistics and healthcare assets in the GCC – amid favorable regional economic transformation policies. In 2023, GFH continues to Intensify its commitment to sustainable development by significantly increasing its investments in sustainable infrastructure, aligning its portfolio more closely with global sustainability goals and contributing to the transition towards a greener economy.

As a Public Shareholding Company, GFH's corporate governance framework is based on the guidelines issued by Ministry of Industry, Commerce (MOIC) under the Commercial Companies Law promulgated by Decree No. (21) for the year 2001 ("Companies Law") and the amendments thereto, the regulations of MOIC's Corporate Governance Code of 2018 promulgated by Decree No. (19) for 2018 and Ministerial Decree No. (91) of 2022 concerning the amendments to certain provisions of the Corporate Governance Code, the High-Level Controls Module ("HC Module") issued by the Central Bank of Bahrain (CBB) under its Rulebook - Volumes 2 and 6 and the amendments thereto and the Listing Rules approved by the Board of Directors of Bahrain Bourse in its meeting (4/2019) dated 08/10/2019 and the amendments thereto.

GFH's Corporate Governance Philosophy

The corporate governance framework is focused on assisting GFH to successfully meet its strategic objectives and maintain steady growth whilst remaining fully cognizant of our stakeholders and shareholders' interests.

GFH believes that compliance with corporate governance principles enhances its value through providing a suitable framework for the Board, Board Committees and Management to perform their duties in a manner that serves the interests of the bank and its shareholders. For this reason, GFH strives to achieve the highest levels of transparency and accountability by adopting and executing strategies, goals and policies which are aimed to comply with the regulatory requirements.

The Board of Directors are accountable to shareholders for the creation and delivery of strong sustainable financial performance and long-term shareholder value. To achieve this, the Board implements and monitors the Bank's strategy and performance, within a framework of sound corporate governance. The Chairman of the Board is responsible for leading the Board, ensuring its effectiveness, monitoring the performance of the CEO, and maintaining a dialogue with the bank's stakeholders. The control functions such as Internal Audit, Risk Management and Compliance & AML report directly to the Board Audit and Risk Committee ("ARC").



Compliance with Regulations (High Level Control Module - CBB Rulebook, Volume 6)

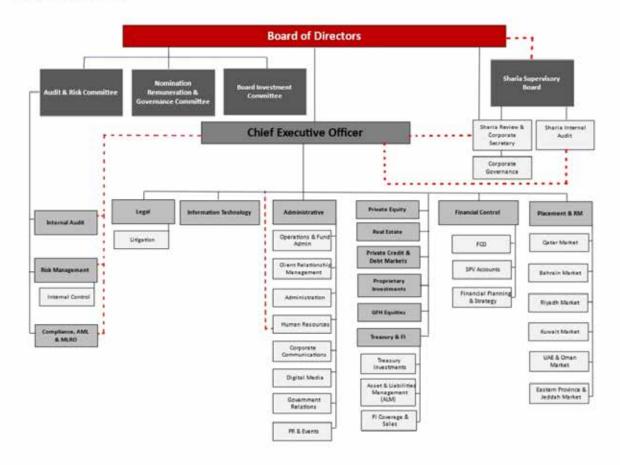
In 2023, GFH continued the implementation of the Corporate Governance rules and the requirements of 'High Level Control Module of the CBB Rulebook Volume 6 (HCModule)'.

As per rule HC-A.1.12 of the HC Module with reference to the disclosure of the rule must be complied with by those to whom the content is addressed and non-compliance events (Comply or Explain Principle) which stipulates the need to elucidate the non-compliance cases and provide clarification on the same in event non-compliance with the rules and guidelines of the HC Module, GFH wishes to disclose the following:

- The Nomination, Remuneration and Governance Committee does not include a Sharia Scholar (a member of Sharia Supervisory Board) as recommended under guidance note HC-9.2.4 (b).
- Contrary to guidance note HC-7.4.2 which recommends all Board of Directors to attend the shareholders' meeting, the shareholders'
 meetings held on 26th March 2023 were attended by three Board of Directors only due to unforeseen circumstances.

Organizational Structure

As of 31st December 2023



GFH's Corporate Governance framework:

GFH's Corporate Governance framework remains in line with the applicable regulatory requirements and is comprised of GFH's Board of Directors' Charter, Code of Conduct for the Directors, Conflict of Interest Policy, Gift Policy, Whistle Blowing Policy, Public Disclosures & Communication Policy, Client Charter, and Code of Business Ethics & Conduct for the Management & staff members.

Furthermore, the Mechanism of Performance Evaluation of the Board, Board Committees, and Individual Board of Directors, as well as the other internal policies of the Bank are in line with the regulations and guidelines issued by the CBB and international best practices.



As part of the disclosure requirements indicated in HC Module, GFH presents the following facts:

A. Ownership of shares

A.1. Distribution of shareholdings according to nationality

As of 31st December 2023, the shareholders register shows that there are 8,650 shareholders who own 3,832,593,838 shares at a nominal value of US\$ 0.265 per share, as follows:

Nationality	No. of Shareholders	No. of Shares	% of outstanding shares
Emirati	2,012	1,238,217,688	32.31%
Kuwaiti	3,846	1,072,833,211	27.99%
Bahraini	663	733,483,739	19.14%
Saudi	268	225,284,683	5.88%
American	31	136,755,301	3.57%
Jordanian	377	54,873,755	1.43%
Qatari	73	54,730,037	1.43%
Omani	39	12,880,902	0.34%
Others	1,341	303,534,522	7.92%
Total	8,650	3,832,593,838	100%

A.2. Distribution of ownership according to the percentage of shareholding

The below table shows the distribution of ownership according to the percentage of shareholding as of 31st December 2023:

Particulars	No. of Shareholders	No. of Shares	% of outstanding shares
Less than 1%	8632	2,344,580,087	61.174%
1% to less than 5%	17	1,239,114,234	32.330%
5% to less than 10%	1	248,899,517	6.494%
10% to less than 20%	0	0	0%
20% to less than 50%	0	0	0%
Total	8650	3,832,593,838	100%

A.3. Names of shareholders who own 5% or more

As of 31st December 2023, the following shareholders owned more than 5% of the Group's shares:

1. GFH Employee Benefit Trust

B. GFH Board of Directors and the Executive Management

B.1. Formation of the Board of Directors

The Board of GFH is composed of eight (8) Directors as of 31st December 2023. The current Board of GFH will complete its term in March 2024.

 Mr. Ghazi Al Hajeri Chairman (Independent Director) ii. Mr. Edris Alrafi Vice Chairman (Independent Director) iii. Mr. Hisham Ahmed Alrayes Member (Executive Director) iv. Mr. Rashid Al Kaabi Member (Non-Executive Director) v. Mr. Ali Murad Member (Independent Director) vi. Mr. Fawaz Al Tamimi Member (Independent Director) vii. Mr. Darwish Al Ketbi Member (Independent Director) viii. Mr. Yusuf Taqi Member (Independent Director)

In compliance with the CBB requirements, which mandates at least one third of the members of the Board of Directors to be Independent Directors; as of 31st December 2023, the Board was comprised of six Independent Directors which includes the Chairman of the Audit and Risk Committee and the Chairman of the Nomination, Remuneration and Governance Committee.



B.2. Separation between the position of Chairman/Deputy Chairman and Chief ExecutiveOfficer

In compliance with the CBB requirements, the position of the Chairman/Deputy Chairman and that of the Chief Executive Officer are segregated and there is no amalgamation of responsibilities in these two positions.

B.3. Function of Board and responsibilities of the Board of Directors

The Articles of Association of GFH Financial Group stipulate the responsibilities of the Chairman and members of the Board of Directors as well as the guidelines of corporate governance with respect to the distribution of responsibilities between the Board of Directors and executive management. The BOD oversees all the business activities in consultation with the executive management team. The BOD also discusses and agrees with GFH Financial Group's business strategy. Additionally, the BOD is responsible for risk management and the preparation of consolidated financial statements in accordance with AAOIFI standards as modified by the CBB and corporate governance issues. The matters which require the approval of the Board include long term strategic and annual business plan, matters pertaining to corporate governance, acquisition, and disposal of investments, exit of projects. This is along with the main role of the Board which is to ensure adherence to the values of GFH Financial Group, including the values set forth in its internal regulations.

When appointed, the Board of Directors are provided with the necessary detailed information to enable them to effectively perform their main role of overseeing the strategic, operational, financial, and compliance affairs as well as corporate governance controls in GFH Financial Group. The corporate governance framework allows a member of the Board of Directors to seek independent advice when necessary.

With respect to the channels of communication between the BOD and executive management, the Board of Directors can always contact and request information from the executive management.

B.4. Independence of Board of Directors

Independent Directors represent the majority of the Board of Directors. To ensure the independence of members, all Board of Directors are required to inform the Board about any changes that may occur in their capacity which may affect the assessment of their independence by the Board of Directors. They should also ensure that their membership of the Board is not in conflict with any of their other interests and enables them to devote their time and attention to the Board. Before starting any Board meeting, the Chairman instructs the Board of Directors to abstain from voting on any resolution that pose a conflict of interest; this is in addition to the annual disclosure submitted to the Board of Directors in compliance with the conflict-of-interest policy applicable in GFH.

The Nomination, Remuneration and Governance Committee is responsible, along with its role in the identification, assessment, and selection of candidates for membership of the Board of Directors, for the verification of the independence of members through the controls established by the regulations in this regard. In the selection process, the Committee ensures that the executive and non-executive candidates have a wide expertise in different fields of business and supportservices. Independent Directors are chosen from different sectors to ensure diversified views and expertise within the Board, as the current independent Directors come from financial, commercial and government sectors.

The following table shows the classification of members of the Board of Directors as of 31st December 2023:

Classification of members	No.	% of Representation
Independent	6	75%
Non-Executive	1	12.5%
Executive	1	12.5%
Total	8	100%

The following table shows the percentage of women and men on the Board during the year in compliance with CBB Rulebook Volume 6 HC-8.3.3:

Representation	No. (as of 1 January 2023)	% of Representation (as of 1 January 2023)	No. (as of 31st December 2023)	% of Representation (as of 31st December 2023)
Women	0	0%	0	0%
Men	8	100%	8	100%
Total	8	100%	8	100%



B.5. Letter of Appointment of Board of Directors

Upon appointment, the Directors are required to sign a written agreement (letter of appointment) with GFH. The agreement contains details of the responsibilities and powers of the Directors as well as the information required by the regulations. Upon appointment, the Board of Directors is presented with a comprehensive official introduction specifically designed for this purpose. It includes, among other things, review of the Board's role in general and the duties and roles of the Board of Directors in particular, in addition to meeting with the executive management, presentation of GFH's strategy, financial performance, risks and legal issues and other related matters.

During the term of membership, a member of the Board of Directors must be fully aware of all aspects of the business, including the Bank's policies relating to corporate governance.

B.6. The Right of Shareholders to appoint Directors of the Board

Under Article 175 of the Commercial Companies Law of 2001 (CCL-2001) and the amendments thereto and Article 27 of GFH's Amended and Restated Articles of Association (AOA) of the Bank, each shareholder who owns 10% or more of the capital is entitled to appoint his representative in the BOD in proportion to the number of Directors of the Board.

B.7. System for Election and Termination of Directors

The system for the election and termination of Directors is governed by Article 176 - 179 of the CCL-2001 and the amendments thereto and Articles 24 - 28 of AOA.

As per the contract signed with the Directors, GFH may terminate the Director's appointment with immediate effect if the Director has:

- committed any serious or repeated breach or non-observance of his obligations to GFH (which includes an obligation not to breach any fiduciary duties) including those arising under this agreement; or
- 2) been guilty of any fraud or dishonesty or acted in any manner which, in the opinion of GFH, brings or is likely to bring the Director or GFH into disrepute or is materially averse to the interests of GFH;or
- 3) been declared bankrupt or have arranged with or for the benefit of his creditors, or any similar or analogous act or event; or
- been disqualified from acting as a director for any reason; or
- 5) been absent without a valid reason for more than four (4) consecutive board meetings; or

Furthermore, in line with the Article 179 of CCL-2001 and Articles 29 and 31 of AOA, in case of vacancy for one or more Board of Directors, the Board shall elect by a secret ballot or otherwise, a substitute amongst certain number of candidates, proposed by at least two Board of Directors until the first General Meeting isheld.

B.8. GFH Board of Directors and their other memberships

The table below shows the composition of the Board of Directors, the other memberships of the Directors and membership of the committees as of 31st December 2023:

Board of Directors	Date offirst appointment in BOD/ Re- appointment	Independent / Non- Executive / Executive	Representation	Number of memberships in other boards of Directors	Number of memberships in other boards of Directors in Bahrain	Number of memberships in other boards of Directors of banks in Bahrain	Number of memberships in Board Committees
Ghazi Al Hajeri	Mar 2017 / Sep 2020	Independent	NA	2	-	-	1
Edris Alrafi	Sep 2020	Independent	NA	1			1
Hisham AlRayes	April 2016 / Sep 2020	Executive	NA	28	14	1	1
Rashid Al Kaabi	Mar 2017 / Sep 2020	Non-Executive	NA	7		-	1
Ali Murad	March 2020 / Sep 2020	Independent	NA	6	-	-	1
Fawaz Al Tamimi	Sep 2020	Independent	NA	2	-	-	1
Darwish Al Ketbi	April 2022	Independent	NA	2			1
Yusuf Taqi	June 2022	Independent	NA	0	3	0	1



B.9. Ownership of the Members of the Board in GFH shares

The table below shows the change in the ownership of members of the Board of Directors of the shares of GFH Financial Group, as of 31st December 2023 compared to that of 31st December 2022:

Board of Directors	Shares owned as of 31st December 2022	Shares owned as of 31st December 2023	Percentage of ownership as of 31st December 2023
Hisham AlRayes	148,267,546	171,027,448	4.46%
Rashid Al Kaabi	-	-	-
Ghazi Al Hajeri	-	-	-
Ali Murad	161,167,124	161,167,124	4.21%
Fawaz Al Tamimi			
Edris Alrafi	-	-	-
Darwish Al Ketbi			
Yusuf Taqi	-	-	-

B.10. Directors' and Senior Managers' trading of the Bank's shares and distribution of ownership on an individual basis during the year 2023

	Total no. of shares held		Transactions - within the period 1st Jan - 31st Dec 2023		Total no. of shares held		
Board of Directors	as of 31st Dec 2022	Sold	Transferred for settlement #	Additional Position	as of 31st Dec 2023	% of ownership	
Hisham Alrayes	148,267,546	-	29,539,424	52,299,326	171,027,448	4.46%	
Rashid Al Kaabi	-	-	-	-	-	-	
Ghazi Al Hajeri		-		-	-		
Ali Murad	161,167,124	-	-	-	161,167,124	4.21%	
Fawaz Al Tamimi		-		-	-	-	
Edris Al-Rafi	-	-	-	-	-	-	
Darwish Al Ketbi				-	-		
Yusuf Taqi	-	-	-	-	-	-	



		Trans	sactions - within the p	eriod	
Name of Management	Total no. of shares held as of 31st Dec		1st Jan - 31st Dec 2023	3	Net total no. of shares held as of
& Approved Persons	2022	Sold	Transferred for settlement #	Additional Position*	31st Dec 2023
Hisham Alrayes	148,267,546	-	29,539,424	52,299,326	171,027,448
Salah Sharif	4,972,531	-	1,390,001	3,097,589	6,680,119
Baha Al Marzooq	1,024,801	648,084	115,975	626,979	887,721
Hammad Younus	2,572,412	1,697,351	347,925	2,250,038	2,777,174
Nael Al Kujok	1,443,059	1,133,057	1,831,305	3,231,333	1,710,030
Suryanarayanan Hariharan	3,098,464	600,000	1,147,191	2,721,133	4,072,406
Razi Al Merbati	10,070,982	-	1,344,294	3,583,915	12,310,603
Pietro de Libero	-	-	-	615,157	615,157
Dr. Mohamed Abdulsalam	1,082,524	667,326	115,975	750,011	1,049,234
Muneera Isa	867,573	631,844	385,226	1,118,329	968,832
Ahmed Jamsheer	2,927,033	1,842,590	347,925	2,003,974	2,740,492
Osama Janahi	911,913	-	-	-	911,913
Osama Nasr		-	-	-	-
Mariam Jowhary	554,913	454,831	678,310	1,142,156	563,928
Bhaskar Mehta	-	-		369,094	369,094
Salem Patel	5,165,036	-	1,018,823	2,094,150	6,240,363
Mohammed Mattar		-	-	-	-
Mohammed AlHusaini		-	-	-	-
Total	182,958,787	7,675,083	38,262,374	75,903,184	212,924,514

[#] Certain of the banks share schemes include a leverage component, and any settlement within the Group share scheme policies are reduced from employee holdings.
* Includes the shares bought directly from market or/and the shares awarded/ vested under Employee Share Schemes or/and the stock dividend on

such shares received during the year.

B.11. Meetings of the Board of Director during the year 2023

The meetings of the Board of Directors and the Board committees are held whenever the need arises, but under the regulations, the BOD should meet at least four times during a single fiscal year. The BOD held five (5) meetings during 2023. The shareholder's meeting was held on 26th March 2023.

In addition to official meetings, several urgent resolutions were also passed by circulation in 2023 via e-mail to the Board of Directors.

As for the agenda of the meetings of the Board of Directors, it is sent to the Directors at a suitable time before the date of the meeting, to provide them with the necessary information, reports and documents for their information and review. The Board of Directors is notified of all topics and key events that arise and may require their approval. The executive management is responsible for informing the Board of Directors of the performance of GFH at each meeting.

Dates of Board meetings held during the fiscal year 2023 are as follows:

- 9th February 2023
- 11th May 2023
- iii. 10th August 2023
- iv. 29th October 2023
- v. 13th November 2023

Date & location of meeting	Names of Directors present	Names of Directors who participated by phone/ video link	Names of Directors not present
Date: 9th February 2023 1st Meeting GFH Group Headquarters - Kingdom of Bahrain	1. Mr. Ghazi Al Hajeri 2. Mr. Edris Al-Rafi 3. Mr. Ali Murad 4. Mr. Yousuf Taqi 5. Mr. Darwish Al Ketbi 6. Mr. Hisham Alrayes	7. Mr. Rashid Al Kaabi 8. Mr. Fawaz Al Tamimi	
Date: 11 th May 2023 2 nd Meeting GFH Group Headquarters - Kingdom of Bahrain	Mr. Ali Murad Mr. Yousuf Taqi Mr. Fawaz Al Tamimi Mr. Darwish Al Ketbi Mr. Hisham Alrayes	6. Mr. Ghazi Al Hajeri 7. Mr. Edris Al-Rafi 8. Mr. Rashid Al Kaabi	
Date: 10 th August 2023 3 rd Meeting Via Conference Call		1. Mr. Ghazi Al Hajeri 2. Mr. Edris Al-Rafi 3. Mr. Ali Murad 4. Mr. Rashid Al Kaabi 5. Mr. Yousuf Taqi 6. Mr. Darwish Al Ketbi 7. Mr. Hisham Alrayes	8. Mr. Fawaz Al Tamimi
Date: 29th October 2023 4th Meeting The Four-Seasons Hotel - Kingdom of Bahrain	1. Mr. Ghazi Al Hajeri 2. Mr. Edris Al-Rafi 3. Mr. Ali Murad 4. Mr. Yousuf Taqi 5. Mr. Darwish Al Ketbi 6. Mr. Hisham Alrayes	7. Mr. Rashid Al Kaabi 8. Mr. Fawaz Al Tamimi	
Date: 13 th November 2023 5 th Meeting GFH Group Headquarters – Kingdom of Bahrain	1. Mr. Ghazi Al Hajeri 2. Mr. Edris Al-Rafi 3. Mr. Hisham Alrayes 4. Mr. Ali Murad 5. Mr. Yousuf Taqi 6. Mr. Fawaz Al Tamimi	7. Mr. Rashid Al Kaabi 8. Mr. Darwish Al Ketbi	



B.12. Quorum required for adoption of Board resolutions.

The required quorum for the meetings of the Board of Directors and Annual General Meeting shall be in accordance with the provisions of the Articles of Association of GFH. The Board of Directors may pass its resolutions via post, e-mail, fax, conference call, video call or any other means of audio or video communication pursuant to the provisions of Article 33-e of the Articles of Association of the Bank.

C. Board Committees

The Board of Directors has established two subordinate committees and has delegated specific powers to each committee as follows:

C.1. The Audit and Risk Committee

The Audit and Risk Committee (ARC) is responsible for following up on the internal and external audit, risk management as well as compliance and anti-money laundering matters.

During the fiscal year 2023, the Committee held Four meetings, as detailed below:

ARC meeting date & Location	ARC members present	ARC members who participated by phone/ video link	ARC members not present
Date: 10th May 2023 1st Meeting GFH Group Headquarters - Kingdom of Bahrain	1. Mr. Yousuf Taqi	Mr. Darwish Al Ketbi Mr. Edris Alrafi	
Date: 9 th August 2023 2 nd Meeting GFH Group Headquarters - Kingdom of Bahrain	1. Mr. Yousuf Taqi	Mr. Darwish Al Ketbi Mr. Edris Alrafi	
Date: 12 th November 2023 3 rd Meeting GFH Group Headquarters - Kingdom of Bahrain	Mr. Yousuf Taqi Mr. Edris Alrafi		3. Mr. Darwish Al Ketbi
Date: 6 th December 2023 4 th Meeting GFH Group Headquarters - Kingdom of Bahrain	1.Mr. Yousuf Taqi 2. Mr. Edris Al-Rafi 3. Mr. Darwish Al Ketbi		

C.2. Nomination, Remuneration & Governance Committee

The Nomination, Remuneration & Governance Committee ("NRGC") is responsible for recruitment, rewards, incentive compensation of employees and the preparation of internal policies to manage human resources and other administrative matters. It is also responsible for overseeing the governance framework of GFH Financial Group.

The Committee met two times during the fiscal year 2023, as detailed below:

NRGC Meeting date & location	NRGC members present	NRGC members who participated by phone/ video link	NRGC members not present
Date: 9th February 2023 Video Conference Call		Mr. Ghazi Al Hajeri Mr. Rashed Al Kaabi Mr. Fawaz Al Tamimi	
Date: 30th November 2023 Video Call Conference		Mr. Ghazi Al Hajeri Mr. Rashed Al Kaabi Mr. Fawaz Al Tamimi	



Audit fees and other services provided by the external auditor

During the Annual General Meeting held on 26th March 2023, the shareholders approved the re-appointment of KPMG as external auditors for the year ending 31st December 2023 and authorized the Board of Directors to determine their remuneration, accordingly KPMG and its network firms has provided GFH Financial Group and its subsidiaries with the following services:

	Categories of services	Fees in BD (in thousands)	Main type of services included in each category
(a)	Audit of the group consolidated financial statements	526.14	 Audit of GFH Group consolidated financial statements for the year ended 31 December 2023. Audit of the statutory financial statements of GFH Group's subsidiaries.
			 Review of condensed consolidated interim financial statements of GFH Group and its subsidiaries for the period ended 31 March, 30 June, 30 Sep 2023.
(b)	Services other than Audit Audit Related Tax Advisory	275.27 32.65 253.31	Audit related services. Agreed Upon Procedures (AUPs) related to compliance requirements of CBB, MOIC and Capital Market for GFH Group and its subsidiaries. Consolidation accounting opinions as per requirements of CBB. Work related to share-based schemes, co-investment / carry schemes and other HR related matters. Review of raffle draws for commercial banking subsidiary. Assistance in review of translation of consolidated financial statements in arabic. Tax related services. Tax compliance services and corporate tax advisory to GFH Group and its subsidiaries. Other non-audit services (advisory). Buy- side due diligence services to GFH Group and its subsidiaries. Assistance for ICAAP and stress testing.

The assessment of conflict and independence is subject to review by the Audit Committee of the Group and / or its subdiaries, as applicable.

E. Other topics

E.1 Remuneration of the Board of Directors and Executive Management

Remuneration of the Board of Directors is recommended to the Board of Directors by the Nomination, Remuneration & Governance Committee and the Board of Directors then makes the recommendation to the shareholders at the annual general meeting.

The Board of Directors' remuneration takes into consideration the performance of the Bank as well as an assessment of compliance of individual members with their performance agreement and individual responsibilities. During the year 2023, the Board was paid fees as stated in the Chairman's Report accompanying the consolidated financial statements.

Executive Management is entitled to a fixed remuneration as per their contractual agreements, and any other performance- related incentives/bonuses must be approved by the Board.

Also, during 2023, the total remuneration paid to Sharia Supervisory Board was US\$400,000.

E.2 Continuous development of the Board and Board Committees

The Charter of the Board of Directors serves as a reference point for the Board activities. The Charter outlines the demarcation of the roles, functions, responsibilities and powers of the Board, various Board committees of GFH and matters reserved for final decision—making or preapproval by the Board and the policies and practices of the Board in respect of matters such as conflicts of interest and convening of Board meetings. The Board Charter sets up a detailed Board Training guide which provides a framework for induction/orientation of new Board of Directors. The new Board of Directors are provided with a presentation pack containing overview/highlights of GFH.

All the members of the Board at the time of appointment should sign a Directors contract, which contains the terms of the appointment, duties and responsibilities of the members, membership and time commitment, conflicts of interest, resignation and termination, confidentiality of information, requirement for the completion of professional development trainings and other details which the Board of Directors must abide by during their tenure.



Furthermore, the Board of Directors are required to attend a minimum of fifteen (15) hours of professional development training per annum in line with the requirements of the Training and Competency Module of the CBB Rulebook Volume 2.

E.3 Board's Performance Evaluation

At GFH, a comprehensive Board Performance Evaluation Pack (framework for the annual self-assessment process by the Board, the Board Committees, and Individual Directors) is in place which is in line with the CBB guidelines (HC Module).

The evaluation is to be used to assess Board effectiveness and support in identifying the need for:

- A revised mix of skills/experience on the Board.
- Board training and/or professional support.
- Replacement of Individual Directors whose contribution is deemedinadequate.

The Board Performance Evaluation Framework is based on the following - Principles:

- The Board shall, through the Nomination, Remuneration and Governance Committee (NRGC), undertake a formal and rigorous annual evaluation of its own performance and that of its Committees and Individual Directors.
- The Chairman will act on the results of the performance evaluation by recognizing the strengths and addressing the weaknesses of the Board.
 The Chairman of the NRGC will be responsible for the performance evaluation of the Chairman, considering the views of other Board of Directors.
- The evaluation process will be used constructively as a mechanism to improve Board effectiveness, maximize strengths, and tackle weaknesses.
- The results of Board evaluation will be shared with the Board as a whole, while the results of individual assessments will remain confidential between the Chairman and the concerned Director.
- Key results indicators, derived from the strategic plans and objectives, should be used to measure the Board's performance.

The Board Performance Evaluation Framework is based on the following - Methodology:

- 1) Each Director is required to complete the 'Board Performance Evaluation Form' and the "Individual Director's Self Evaluation Form".
- The Chairman of the Board will also individually evaluate each of the Directors.
- NRGC will collate the ratings of the Board (Board Performance Evaluation Form) completed by each Director; accordingly, to reach the final result.
- 4) Each Committee Member will also perform rating of their respective committee(s).
- 5) Similarly, NRGC will collate the ratings of each Committee (NRGC/BIC/ARC); to reach the results of that given committee.

E.4. Transactions Requiring Board Approval

As part of their central leadership and designated authority, the Board of Directors discuss and approve matters pertaining to Strategic Planning, Business Plan, Policies and Procedures, Annual Report, Financial Statements, Appointment of External Auditors and Strategic Partnerships. Furthermore, other matters such as strategic decisions, investment fund proposals, provisions and write-off limits or credit and exposure limits may require the Board's approval as per the internal designated authority limits.

E.5. Transactions with Related Parties

Details of transactions with related parties are indicated in detail in Note 24 of the consolidated financial statements for the fiscal year ended 31st December 2023. All related party transactions are approved by the Board of Directors and disclosed to the shareholders in the Annual General Meeting.

E.6. Approval process for Connected Counterparty Transactions

All connected counterparty exposures (within the CBB defined limits) will be approved by the appropriate approving authority as per the Delegate Authority Limit (DAL). Where the approving authority as per DAL is connected/interested, the approval authority shall move to the next level.

In determining whether to approve a Connected Counterparty Transaction, the requesting and approving authority will consider, among other factors, the following factors to the extent relevant to the Connected Counterparty Transaction:

- Exposures to connected counterparties may be justified only when undertaken for the clear commercial advantage of the bank, when
 negotiated and agreed on an arm's length basis, and when included in the policy statement agreed with the Central Bank.
- No Islamic facilities provided by a bank to its own external auditors shall be permitted (External auditors include firm/ partnership, the partners, the directors, and managers of the audit firm). In addition, unless provided for in the contract, off-balance sheet restricted investment accounts will not be permitted to participate in on-balance sheet corporate funding and vice versa and movement within restricted investment accounts is not permitted unless specifically permitted under a valid contract between the bank and the relevant client.
- Whether the terms of the Connected Counterparty Transaction are fair to the Bank and on the same basis as would apply if the transaction





did not involve a Connected Counterparty.

- Whether there are business reasons for the Bank to enter the Connected CounterpartyTransaction.
- Whether the Connected Counterparty Transaction would impair the independence of an outside director and;
- Whether the Connected Counterparty Transaction would present an improper conflict of interests for any director or executive officer of the
 Bank, taking into account the size of the transaction, the overall financial position of the director, executive officer or Connected Counter Party,
 the direct or indirect nature of the director's, executive officer's or Connected Party's interest in the transaction and the ongoing nature of
 any proposed relationship, and any other factors the ARC deems relevant.
- The bank must not undertake exposure to controllers as defined under Chapter GR-5 or to subsidiaries of such, however, smaller shareholders will be subject to normal exposure limits outlined under CM-4.4.5. Directors who are also controllers (or the appointed board representatives of such controllers) are subject to a 0% limit.
- The Central Bank's prior written consent should be obtained for any credit facilities provided to an employee where the amount of such facility, either singly or when added to an existing facility/existing facility outstanding to that employee at that date, would be equal to or more than BD 100,000 (Bahrain Dinars One Hundred Thousand), or its equivalent in foreign currency. Banks must notify the Central Bank in writing of any senior employee who fails to discharge his repayment obligations.
- Reciprocal crossholdings of capital between a bank and its "controllers", which artificially inflate the capital of licensee concerned, are not
 permitted. Any crossholdings that occur due to acquisitions or takeovers must be deducted from the concerned bank's capital. Any member
 of the Board who has an interest in the transaction under discussion will abstain from voting on the approval of the Connected Counterparty
 Transaction.

E.7. Ownership of shares by Government entities

Authority Name	Government	Shares Owned	% of Shares Owned
General Pension and Social Security Auth	Bahrain	31,386,606	0.82%
CALIFORNIA PUBLIC EMPLOYEES' RETIREMENT	USA	6,018,635	0.16%
UTAH STATE RETIREMENT SYSTEM	USA	145,375	0.0%
Beit Alquran	Bahrain	8,516	0.0%

E.8. Review of internal control and processes

Internal control is a process affected by the Board of Directors, senior management, and all levels of personnel. It is not solely a procedure or policy that is performed at a certain point in time, but rather it is continually operating at all levels within the Bank. The Board of Directors and senior management are responsible for establishing the appropriate culture to facilitate an effective internal control process and for monitoring its effectiveness on an ongoing basis; however, everyone within an organization must participate in the process.

The main objectives of the internal control process can be categorized as follows:

- Efficiency and effectiveness of activities (performanceobjectives).
- 2. Reliability, completeness, and timeliness of financial and management information (information objectives); and
- 3. Compliance with applicable laws and regulations (complianceobjectives).

Also, the internal control system of the Bank consists of five (5) interrelated elements:

- Management oversight and control culture.
- ii. Risk recognition and assessment.
- iii. Control activities and segregation of duties.
- iv. Information and communication; and
- Monitoring activities and correcting deficiencies.

E.9. GFH's Client Charter

In line with the CBB requirements, GFH has developed a client's charter which outlines the commitments made by GFH in respect of the quality of services and products delivered to its clients and shareholders. The client's charter, which is available on the bank's website, is an assurance that services provided by the Bank will comply with quality standards. Generally, quality standards are standards that will fulfill clients' and shareholders' needs and expectations.

The client charter also incorporates GFH's Complaints handling procedures and encourages the clients and its shareholders to report any alleged wrongful conduct, malpractice, or improper/unethical behavior of an employee of the bank.



E.9.1 Dealing with Complaints

GFH is committed to providing its clients with the highest standard of service. However, should a client complain because he/she feels GFH has failed to deliver what it has promised, GFH will do everything possible to ensure that such a complaint is dealt with fairly, promptly, and effectively. The information provided here will show you how to:

- Make a complaint.
- ii. Escalate if you are not satisfied with the response provided by GFH in response to your complaint.
- Take further action if you are still dissatisfied with theoutcome.

· Mechanism for submitting Complaints:

The complaint must be in writing and should be addressed to the Investors' Relations Department and must be marked to the GFH's Compliance Department.

In compliance with the directives of the Central Bank of Bahrain, GFH has appointed a Complaints Handling Officer, who is responsible for ensuring that the client complaint is acknowledged, properly investigated, and that the Bank's response is adequately communicated to the client.

· Options for submitting Complaint:

- a) Hand delivery to GFH's Office (reception) Second Floor, GFH House, Bahrain Financial Harbour, Manama
- b) Via Fax to the following number +973 17 540006
- c) Courier or post to the following address: Complaint Handling Officer GFH Financial Group B.S.C. Second Floor, GFH House, Bahrain Financial Harbour PO Box 10006 Manama, Kingdom of Bahrain
- d) Or scan and email the written complaint to:complaint@gfh.com

· What happens once your complaint is submitted?

- a) Once a client complaint has been submitted, we will acknowledge it within five (5) working days.
- b) The client complaint will be referred to the concerned person/department which will investigate it thoroughly and a written response detailing the outcome of our investigation and our decision shall be provided within four (4) weeks of receiving the complaint.
- c) In the unlikely event that the complaint is not answered within the timeframe mentioned in point (b), we will write the reasons why there has been a delay and the additional action that we will take including when we anticipate having concluded our investigation.
- d) After receiving the final response to the complaint, and if the client is still not satisfied, he/she can write directly to the Consumer Protection Unit of the Central Bank of Bahrain or he/she can submit the case through the "Complaint form" available on the Central Bank of Bahrain website www.cbb.gov.bh, within 30 calendar days from the date of receipt of our final response.
- e) All correspondence in relation to the complaint and records must be retained by GFH for a period of five (5) years from the date of receipt of the complaint.

E.9.2. Whistle-blowing.

Report an Incident

Whistleblowers are encouraged to report any observed wrongful conduct, malpractice, or an improper/unethical behavior to the Bank through the following means:

Report to 'Head of Compliance' or 'Head of Internal Audit' by sending an email at whistleblow@gfh.com; alternatively, send a letter by post at the belowaddress:

Head of Compliance / Head of Internal Audit

GFH Financial Group B.S.C, 30th Floor, East Tower Bahrain Financial Harbour, P.O. Box 10006, Manama, Kingdom of Bahrain

Protection Rights for Whistleblowers

- a) GFH is committed to the protection of Whistleblowers against any possible retaliation or reprisals, whether actual or threatened because of their whistleblowing.
- b) The Whistleblower's identity, the nature of the report, and the suspected person's identity are strictly confidential.
- c) Retaliation against an individual, who in good faith, had made a complaint, disclosed information relating to a complaint or otherwise participated in an investigation relating to a complaint is prohibited regardless of the outcome of the investigation.
- d) The Board Audit & Risk Committee of the bank will be responsible for assessing the incident reported and will decide the course of action.

E.10. Details of penalties paid

In 2023, due to a delay in submitting the list of Bank's insiders, GFH Financial Group incurred a penalty and paid a total of KWD22,000 to Capital Market Authorities (CMA).



E.11. Systems and controls for compliance with Sharia and AAOIFIstandards

In pursuance with the provisions of its Articles of Association, GFH Financial Group has always carried out its banking activities in compliance with Islamic Sharia principles that constitute an integral part of the entire policies of the Bank. Tasks managed by Sharia Department of GFH include the followings:

- Ensuring that the necessary approvals of the SSB have been obtained for each project.
- 2. Ensuring compliance of projects with the Sharia provisions indicated in the Prospectus and the approved structure of the project.
- 3. Reviewing the financial statements and other issues related to the projects and ensuring that they are incompliance with the Sharia principles.
- 4. Ensuring that the projects are in compliance with Fatwas and recommendations of the SSB of GFH and the other Sharia Boards, if any,
- Ensuring that the approval of the SSB is obtained for each financial instrument (such as sale transactions, financing, currency conversion, Sukuks, deposits, etc.), including the approved and concluded contracts and agreements.
- Reviewing the financial statement to ensure full compliance with the Sharia principles and the requirements and provisions of the Accounting & Auditing Organisation for Islamic Financial Institutions (AAOIFI) as modified by the CBB.
- Ensuring that all the products and the structures thereof are compliant with AAOIFI's standards.

For earnings prohibited by Sharia, please refer to note 28 of the consolidated financial statements for the fiscal year ended 31th December 2023.

E.12. Board Code of Conduct

The Board has approved a code of conduct for all staff of the Bank and the Board of Directors. The Code includes guidance on dealing with conflict of interests, insider trading, key person dealing, receiving gifts, system & controls framework, confidentiality etc. It also binds the Directors, Executive Management, and staff to the highest standard of professionalism and diligence in discharging their duties. All Board of Directors and senior management of the Bank have affirmed compliance with the Code of Conduct. The Board of Directors are excluded from dealings in matters related to an external entity where they hold a position. Any breach of the code is reported to the Board NRGC by the Corporate Secretary, Head of Compliance, or the Head of Human Resources. The Board NRGC is responsible to take the necessary action.

E.13. Board Conflict of Interest

Any conflict of interest that might arise from the Board of Directors is governed by the Board Conflict of Interest Policy. Each Director is required to annually disclose any potential conflict of interest that might arise during the term of their membership. Any transaction that has occurred during their term as a Director must be disclosed to the Board through the Conflict-of-Interest Reporting Form. Any conflict of interest arising from any Director must be ratified by the Board, and the respective Director will be refrained from voting on that matter.

E.14. Employment of Relatives

The Group maintains Employment of Relatives policy to prevent any potential for favoritism and conflict of interest in decision-making due to factors of kinship in relationships among employees within the Group regardless of difference in department and reporting line. The Group does not permit the employment of relatives (direct family of the employee up to fourth degree and up to the second degree for the employee's spouse) of current Employees. This restriction is not limited to recruitment and selection only but is also applicable to existing employees of the group in case he/she marries another employee of the group.

All Departmental Head are required to promptly report to Head of Human Resource any changes in status of their respective team-members. Also, all employees are urged, if in doubt, to consult with their respective supervisors and the Human Resource department.

E.15. Remuneration strategy

It is GFH's basic compensation philosophy to provide a competitive level of total compensation to attract and retain qualified and competent employees. GFH's variable remuneration policy will be driven primarily by a performance- based culture that aligns employee interests with those of the shareholders of GFH. The variable remuneration policy helps ensure effective alignment of remuneration with prudent risk-taking by senior management in the conduct of business.

A robust and effective governance framework ensures that GFH operates within clear parameters of its compensation strategy and policy. All compensation matters, and overall compliance with regulatory requirements, are overseen by the CEO and the Nomination and Remuneration Committee of the Board (NRGC).

The quality and long-term commitment of all our employees is fundamental to our success. We therefore aim to attract, retain, and motivate the very best people who are committed to maintaining a career with GFH, and who will perform their role in the long-term interests of our shareholders. GFH's reward package is comprised of the following key elements:

- Fixed pay;
- Benefits.
- Annual performance bonus;



- Commission for sales staff.
- Co-investment plans-
- 6. Remuneration for senior management from participation in boards of investee entities; and
- The long-term performance incentive plan

GFH's remuneration policy considers the role of each employee and has set guidance on whether an employee is a Material Risk Taker and/or an Approved Person in a business line, control, or support function. An Approved Person is an employee whose appointment requires prior regulatory approval because of the significance of the role within GFH and an employee is considered a Material Risk Taker if they are the Head of a significant business line or any individuals within their control who has a material impact on GFH's risk profile.

To ensure alignment between what we pay our people and our business strategy, we assess individual performance against annual and long-term financial and non-financial objectives summarized in our performance management system. This assessment also considers adherence to GFH's values, risks, and compliance measures and above all integrity. Altogether, performance is therefore judged not only on what is achieved over the short and long term but also importantly on how it is achieved, as the NRGC believes the latter contributes to the long-term sustainability of the business.

NRGC role and focus

The NRGC has oversight of all reward policies for GFH's employees. The NRGC is the supervisory and governing body for compensation policy, practices, and plans. It is responsible for determining, reviewing, and proposing variable remuneration policy for approval by the Board. It is responsible for setting the principles and governance framework for all compensation decisions. The NRGC ensures that all persons must be remunerated fairly and responsibly. The remuneration policy is reviewed on a periodic basis to reflect changes in market practices, compliance with regulations, the business plan, long-term objectives, and risk profile of GFH.

The responsibilities of the NRGC with regards to GFH's variable remuneration policy, as stated in its mandate, include but are not limited to, the following:

- Review, monitor and approve the remuneration policies for the approved persons and material risk-takers, which must be consistent with GFH's corporate values and strategy to ensure that they operate as intended.
- a) The committee should be responsible for retaining and overseeing outside consultants or firms for the purpose of reviewing the remuneration of approved persons and material risk-takers, administering remuneration plans, or related matters.
- b) Ensure that the remuneration of approved persons and material risk-takers is sufficient to attract and retain persons of the quality needed to run GFH successfully, and the bank avoids paying more than is necessary for that purpose.
- c) Approve the individual remuneration amounts, packages and total compensation for each approved person and material risk-taker and make recommendations to the Board of the total variable remuneration (bonus pool) to be distributed, taking account the total remuneration, including salaries, fees, expenses, bonuses, and other employee benefits.
- Evaluate the performance of approved persons and material risk-takers considering GFH's corporate goals, agreed strategy, objectives, and businessplans.
- e) The committee shall be responsible to the Board for the overview of any employee benefit trust (EBT) or similar arrangements adopted for the purpose of administering the deferred incentive arrangements (including share schemes) of GFH.
- f) Ensure that variable remuneration for material risk-takers forms a substantial part of the total remuneration of approved persons and material risk-takers (other than the risk management, internal audit, operations, financial controls, internal Shari'a review/audit, AML, and compliance functionspersonnel.
- g) Ensure that for approved persons in risk management, internal audit, operations, financial controls, internal Shari'a review/audit, AML and compliance functions the mix of fixed and variable remuneration is weighted in favour of fixed remuneration.
- Ensure that the system includes effective controls including stress testing and back testing results of the remuneration policy and that the system's practical operation is regularly reviewed for compliance with regulations, internal policies, and bank procedures.
- Review remuneration outcomes, risk measurements and risk outcomes regularly for consistency with the Board's approved risk appetite, for submission for the Boardfor its review.
- j) Review cases where any ex-ante risk adjustments are to be used to consider severe but plausible scenarios to the variable remuneration as per GFH's variable remuneration policy.
- k) Review cases where the bonus is diminished by exercise of Malus and Clawback adjustments.
- Question payouts for income that cannot be realized or whose likelihood of realization remains uncertain at the time of payout.
- m) Ensure appropriate compliance mechanisms are in place to ensure that employees commit themselves to not using personal hedging strategies or remuneration-and liability-related insurance to undermine the risk alignment affects embedded in their remuneration arrangements.



Use of consultants:

GFH engaged external consultants to benchmark pay and grading structure to bring it in line with market practices. A consultant was also engaged to develop and update the framework for issuances of long-termIncentive Plan (LTIP) which has been discussed and approved by the Board's NRCG committee and the Board of Directors.

Scope of application of the remuneration policy

The principles of this remuneration policy apply on a group-wide basis. However, application of deferral requirements and issue of non-cash instruments for each subsidiary of GFH will be determined by applicable local regulations and market norms. Currently, deferral arrangements are applicable only to Bahrain domiciled banking entities within the Group.

Board remuneration

GFH will determine board remuneration in line with the provisions of Article 188 of the Commercial Companies Law, 2001. The Board of Directors' remuneration will be capped so that variable remuneration in any financial year (sitting fees is not part of variable remuneration) does not exceed 10% of GFH's net profit, after all required deductions outlined in Article 188 have been made. Remuneration of non-executive directors will not include performance-related elements such as grants of shares, share options or other deferred stock-related incentive schemes, bonuses, or pension benefits. Board remuneration is subject to approval of the shareholders in the annual general meeting.

Variable remuneration for staff

Variable remuneration is performance related and consists primarily of the annual performance bonus award. As part of our staff's variable remuneration, the annual bonus rewards delivery of operational and financial targets set each year, the individual performance of the employees in achieving those targets, and their contribution to delivering GFH's strategic objectives.

GFH has adopted a Board approved framework to develop a transparent link between variable remuneration and performance. The framework is designed based on meeting both satisfactory financial performance targets and the achievement of other non-financial factors, that will, all other things being equal, deliver a target bonus pool for employees, prior to consideration of any allocation to business lines and employees individually. In the framework adopted for determining the variable remuneration pool, the NRGC aims to balance the distribution of GFH's profits between shareholders and employees.

Key performance metrics at GFH level include a combination of short-term and long-term measures and include profitability, solvency, liquidity, risk diversification, strategy implementation and growth indicators. The performance management process ensures that all goals are appropriately cascaded down to respective business units and employees.

In determining the quantum of variable remuneration, GFH has implemented a hybrid model by defining a Top Down (profit based) bonus pool funding for its staff. The total bonus pool is capped at a percentage of profit before being assessed for risk. This approach is a starting position and the NRGC may choose to implement a discretionary award for a given year based on affordability for GFH and its assessment of GFH's current and future resource requirements. The bonus pool is adjusted to take account of risk via the use of risk-adjusted measures (including forward-looking considerations), subject to the final discretion of the NRGC. In addition to the annual bonus plan, the Board from time-to-time approves LTIP awards with performance and service conditions to retain key management and incentive achievement of long-term performance and strategic measures. These awards vest ratably on an annual basis and can be accelerated or cancelled based on the extent of achievement of targets set for each year.

Under the variable remuneration policy of GFH, placement fees, sales commission or incentives for sales staff is not considered to be part of the variable remuneration (subject to deferral) as it is an integral part of the overall pay structure of the sales and placement staff. Further, these payments are not considered variable remuneration as they are not directly or indirectly linked to GFH-wide performance and are considered activity-basedpayments.

The NRGC carefully evaluates practices by which remuneration is paid for potential future revenues whose timing and likelihood remain uncertain. NRGC demonstrates that its decisions are consistent with an assessment of GFH's financial condition and prospects. A special pool is also considered for recoveries made against any legacy investments and legal cases and is approved on a case-by-case basis by the Board of Directors.

GFH uses a formalized and transparent process to adjust the bonus pool for quality of earnings. If the quality of earnings is not strong, the profit base could be adjusted based on the discretion of the NRGC.

For the overall Bank to have any funding for distribution of a bonus pool, threshold financial targets must be achieved. The performance measures ensure that total variable remuneration is generally considerably contracted where subdued or negative financial performance of GFH occurs. Furthermore, the target bonus pool as determined above is subject to risk adjustments in line with the risk assessment and linkage framework.



Remuneration of control and support functions

The remuneration level of staff in the control and support functions allows GFH to employ qualified and experienced personnel in these functions. GFH ensures that the mix of fixed and variable remuneration for control and support function personnel is weighted in favor of fixed remuneration. In exceptional cases, the approval of the NRGC shall be obtained. The variable remuneration of control functions is to be based on function-specific objectives and is not determined by the financial performance of the business areas theymonitor to avoids conflict of interests related to the business unit they are overseeing.

GFH's performance management system plays a major role in deciding the performance of the support and control units based on the objectives set for them. Such objectives are more focused on non-financial targets that include risk, control, compliance, and ethical considerations as well as the market and regulatory environment apart from value added tasks which are specific to each unit.

Variable compensation for business units

The variable remuneration of the business units is primarily determined by key performance objectives set through the performance management system of GFH. Such objectives contain financial and non-financial targets, including risk control, compliance, and ethical considerations as well as market and regulatory requirements. The consideration of risk assessments in the performance evaluation of individuals ensures that any two employees who generate the same short- run profits but take different amounts of risk on behalf of GFH are treated differently by the remuneration system.

Risk assessment framework

The purpose of risk linkages to the reward framework is to align variable remuneration to the risk profile of GFH. In its endeavor to do so, GFH considers both quantitative measures and qualitative measures in the risk assessment process. Both quantitative measures and human judgment play a role in determining any risk adjustments. The risk assessment process encompasses the need to ensure that the remuneration policy as designed reduces employees' incentives to take excessive and undue risks, is symmetrical with risk outcomes and delivers an appropriate mix of remuneration that is risk aligned.

GFH's NRGC considers whether the variable remuneration policy is in line with GFH's risk profile and ensures that through GFH's ex-ante and expost risk assessment framework and processes, remuneration practices where potential future revenues whose timing and likelihood remain uncertain are carefully evaluated.

Risk adjustments consider all types of risk, including intangible and other risks such as reputation risk, liquidity risk, the cost of capital and strategic measures. GFH undertakes risk assessments to review financial and operational performance against business strategy and risk performance prior to distribution of the annual bonus. GFH ensures that total variable remuneration does not limit its ability to strengthen its capital base.

The bonus pool considers the performance of GFH which is considered within the context of GFH's risk management framework. This ensures that the variable pay pool is shaped by risk considerations and Bank-wide notable events. The size of the variable remuneration pool and its allocation within GFH considers the full range of current and potential risks, including:

- The cost and quantity of capital required to support the riskstaken;
- b) The cost and quantity of the liquidity risk assumed in the conduct of business; and
- Consistency with the timing and likelihood of potential future revenues incorporated into current earnings.

The NRGC keeps itself abreast of GFH's performance against the risk management framework. The NRGC will use this information when considering remuneration to ensure returns, risks and remuneration are aligned. Since 2021 has been an unusual year after the effects of the global pandemic and consequential market impact, the NRGC has adopted a more qualitative approach in their assessment of performance and rewards.

Risk adjustments

GFH has an ex-post risk assessment framework which is a qualitative assessment to back-test actual performance against prior risk assumptions.

In years where GFH suffers material losses in its financial performance, the risk adjustment framework will consider the following:

- Need for a considerable contraction of GFH's total variable remuneration.
- At an individual level, poor performance by GFH will mean individual KPIs are not met and hence employee performance ratings may be lower.
- Reduction in the distribution of amounts previously earned, through increased deferred compensation, which may be paid once GFH's
 performance improves.
- Reduction in the value of deferred shares orawards.
- Possible changes in vesting periods and additional deferral applied to unvested rewards.
- Lastly, if the qualitative and quantitative impact of a loss incident is considered significant, a malus or clawback of previous variable awards may be considered.



The NRGC, with the Board's approval, can rationalize and make the following discretionary decisions:

- Take no action.
- Increase/reduce the ex-ante adjustment.
- Consider additional deferrals or an increase in the quantum of non-cashawards.
- Recovery through malus and clawbackarrangements.

Malus and Clawback framework

GFH's malus and clawback provisions allow GFH's Board of Directors to determine that, if appropriate, unvested elements under the deferred bonus plan can be forfeited/ adjusted or the delivered variable remuneration recovered in certain situations. The intention is to allow GFH to respond appropriately if the performance factors on which reward decisions were based turn out not to reflect the corresponding performance in the longer term. All deferred compensation awards contain provisions that enable GFH to reduce or cancel the awards of employees whose individual behavior has had a materially detrimental impact on GFH during the concerned performance year.

Any decision to take back an individual's awards can only be taken by GFH's NRGC. GFH's NRGC considers the advice of the CEO, Risk, Finance and HR Departments as appropriate.

GFH's malus and clawback provisions allow GFH's Board to determine that, if appropriate, vested/unvested elements under the deferred bonus plan can be adjusted/cancelled in certain situations. These events include, but not limited to, the following:

- Reasonable evidence of misbehavior or material error by the employee causing harm to GFH's reputation or where his/her/their actions have amounted to misconduct, incompetence, or negligence.
- The employees' business unit suffers a material downturn in its financial performance or a material restatement of the financial statements of GFH.
- The employee's business unit suffers a material risk management failure.
- An employee deliberately misled the market and/or shareholders in relation to the financial performance of GFH.
- A significant deterioration in the financial health of GFH.

Clawback can be used if the malus adjustment on the unvested portion is insufficient given the nature and magnitude of the issue.

Macro-economic impacts (such as COVID-19 related disruptions) that are specific or idiosyncratic to GFH are not considered as basis for malus or clawback.

Components of Variable remuneration

GFH's variable remuneration framework provides for the following key components:

Upfront cash	The portion of the variable compensation that is awarded and paid out in cash on conclusion of the performance evaluation process for each year.
Deferred Cash	The portion of variable compensation that is awarded and paid in cash on a pro-rata basis over a period of minimum three years.
Upfront share awards	The portion of variable compensation that is awarded and issued in the form of shares on conclusion of the performance evaluation process for each year but released after a retention period of six months.
Deferred annual bonus (DAB) share awards	The portion of variable compensation that is awarded and paid in the form of shares on a pro-rata basis over a period of minimum three years and an additional retention period of six months once vested. DAB shares are not subject to any additional performance conditions.

The portion of variable compensation which is awarded to selected employees for future performance conditions. The awards are contingent on the delivery of set performance targets for GFH as well as service conditions for part of the employees. These awards comprise individually or a combination of the following:

Long-term Incentive Plan (LTIP) Shares, where the employees are compensated in the form of shares as a percentage on achievement of some pre-determined performance conditions.

Profit share, where the employees are compensated based on a specified percentage of targeted profit for a transaction, distributable on achievement of targeted return.

Carried Interest, where the employees are compensated a specified percentage of fair value gain on investments once it achieves a specified hurdle rate onrealization.

Co-investment, wherein a portion of variable remuneration is awarded in the form of an investment made by GFH which is encashable by employee on Bank's exit from the investment.

Sales/recovery incentive, where the employee or a team is compensated based on a specified percentage of the sales value of an investment on successful exit or recovery of an asset.

Employee Share Ownership Loan Scheme

GFH may also implement an employee share ownership loan scheme (ESOL Scheme) from time to time to be implemented under any of the Share Incentive Scheme it develops. Such ESOL Scheme, if implemented, shall allow employees to increase their participation in GFHShares through the utilization of financing advanced by GFH and the right to acquire GFH shares at the pricing determined in accordance with the applicable ESOL Scheme. The ESOL Scheme is designed to enable eligible participants to increase their holdings of GFH shares on favorable terms but under the funding of the participants themselves. The existing LTIP plans include embedded leverage options.

Establishment of the Trust Instrument

GFH has established a GFH Employee Benefit Trust instrument to hold and manage its deferred staff benefits related to the Variable Remuneration policy. The Trustees shall undertake all the duties set out in the Bahrain Trust Law and the Trust Instrument.

Deferred compensation


All approved persons and material risk-takers earning over BHD 100,000 in total compensation are subject to deferral of variable remuneration as follows:

Element of variable remuneration	CEO, his deputies and other 5 most highly paid business line employees	Other covered staff	Deferral period	Retention	Malus	Clawback
Upfront cash	40%	50%	immediate	-		Yes
Upfront shares	-	0%-10%	immediate	6 months	Yes	Yes
Deferred cash	0%-10%	-	Over 3 years	-	Yes	Yes
Deferred share awards	0%-50%	0%-50%	Over 3 years	6 months	Yes	Yes
Other Non-Cash Awards or FPA	0%-60%	0%-50%	Performance linked	6 months	Yes	Yes

The NRGC, based on its assessment of role profile and risk taken by an employee, could increase the coverage of employees that will be subject to deferral arrangements. For calculation of benefits, the value of employee benefit on date of the issuance of the award (and to be recognized in the P&L) is considered for the purposes of calculation of total variable compensation and all other measures under the variable remuneration policy.

All deferred and future performance awards are subject to malus provisions. All share awards and related dividends are released to the benefit of the employee after a six-month retention period from the date of vesting. The number of equities share awards is linked to GFH's share price as per the rules of GFH's Share Incentive Scheme.







Disclosing and approving any transactions concluded during the ended year with any related parties or major shareholders of the Group, as indicated in Note 24 of the financial statements for the year 2023 and the Board of Directors' Report, pursuant to the provisions of Article (189) of Bahrain's Commercial Companies Law.

In accordance with Article No. 189 of Law No. (1) of 2018 of the Bahrain Companies Law, the Board has resolved the transactions with related parties. Transactions as follows:

Related Party Transaction - FY ended 31st December 2023

Transaction Number 1:

Murabaha financing agreement between GFH and Esterad Investment Co. B.S.C. of US \$ 150mn @ profit rate of %6) %8.5 cash profit – paid annually and %2.5 payment in kind) payable at maturity or prepayment for a tenure of 7 years. The collaterals for these transactions are share pledge over blue sky company along with Corporate guarantee from Esterad Investment Co BSC, share pledge over Estarad's ownership in Hospitality (Land in Reef Island Bahrain) and promissory report.


Transaction Number 2:

Al Saraiya's Investment of US\$ 5mn in GCC Logistic project (GFH product).



To release the members of the Board from liability in respect of their acts for the financial year ended 31 December 2023.

To approve the appointment/ reappointment of the external auditors of the Group for the year ended 31 December 2024 and authorize the Board of Directors to fix their fees, subject to obtaining the CBB's approval.





To approve to buy back group shares (treasury shares) not exceeding 10% of the total shares issued for the following purposes, subject to obtaining the CBB's approval:

- Attracting Strategic shareholders.
- Maintaining the stability of the group's share price.
- Staff incentives.

Electing the Group's Board of Directors for the next three years (2024-2027), consisting of ten seats, subject to the approval of the Central Bank of Bahrain.



Mr. Ghazi Faisal Al Hajeri

Nationality	Kuwaiti	
Qualification	Bachelor's degrees in business administration from University of Denver - USA	
Experience	Over 23 years of experience in the field of financial investments. He held various positions such as: • Wafra International Investment Company in Kuwait - CEO (2024 - 2019) • Touristic Enterprises Company - Deputy CEO (2019 - 2017) • Wafra InterVest Corporation in Kuwait - Manager Director (2017 - 2007) • Wafra Investment Advisory Group in Kuwait - portfolio Manager (2006 - 2001) • Merrill Lynch - Assistant Financial Consultant (2001 - 2000)	
Board membership	 GFH Financial B.S.C Chairman Pure Harvest Smart Farms - Board Member 	
Nomination Committee & Board Recommendations	Recommended	
Independency Status	Independent/ Non-executive	
Attendance Percentage (for re-election)	Attended 100% of Board of Directors' meetings last year	





Mr. Edris Mohammad Alrafi

Nationality	Emirati	
Qualification	Higher Diploma degree in accounting from Higher Colleges of technology in Dubai.	
Experience	 Currently the Head of Middle East & Africa at Aberdeen Standard Investments (since 2018) Served as: Dubai Holding LLC - CEO (2018 - 2016) Meraas Holding - Chief Commercial Officer (2016 - 2014) Goldman Sachs - Head of Client Coverage (2013 - 2008) First Gulf Bank - General Manager (2008 - 2006) 	
Board membership	 GFH Financial B.S.C Vice Chairman Aberdeen Standard Investments - Board Member Invest Bank - Vice Chairman 	
Nomination Committee & Board Recommendations	Recommended	
Independency Status	Independent/ Non-executive	
Attendance Percentage (for re-election)	Attended 100% of Board of Directors' meetings last year	





Mr. Hisham Ahmed Alrayes

Nationality	Bahraini	
Nationality		
Qualification	 Master's degrees in business administration-University of DePaul, Chicago (USA) Bachelor's degrees in engineering - University of Bahrain 	
Experience	 Currently the CEO of GFH Financial Group (Since 2012) Over 25 years of experience in investment and Islamic Banking. He held various positions such as: GFH Financial Group - Chief Investment Officer (2012 - 2007) INVITA Co General Manager at (2007 - 2005) Bank of Bahrain & Kuwait - Executive Manager (2005 - 1999) 	
Board membership	 GFH Financial Group - Board Member Esterad Investment Company B.S.C Chairman Khaleeji Bank B.S.C - Chairman GFH Partners Limited - Chairman GBCorp - Chairman University of Technology Bahrain W.L.L Chairman Infracorp B.S.C - Chairman Al Areen Hospitality Company W.L.L - Chairman Raffles Al Areen Palace W.L.L - Chairman Marshal Equipment & Trading Co. LLC - Board Member Britus Education Bahrain W.L.L - Board Member 	
Nomination Committee & Board Recommendations	Recommended	
Independency Status	Executive	
Attendance Percentage (for re-election)	Attended 100% of Board of Directors' meetings last year	





Mr. Ali Murad Ali

Nationality	Bahraini
Qualification	Bachelor's degree in science & business administration in Marketing from Suffolk University – Sawyer School of management
Experience	 Currently the Managing Director of Pinnacle W.L.L. (since 2010) Over 19 years of experience in investment placement and financial services in the banking sector. He held various positions such as: First Energy Bank - Director (2010 - 2008) Unicorn Investment Bank - Assistant Regional Director (2008 - 2007)
Board membership	 GFH Financial Group B.S.C Board Member PINNACLE W.L.L- Board Member Khaleeji Bank - Board Member Al Areen Holding Company- Board Member GFH Capital SA - Board Member GFH Partners Limited Dubai- Board Member
Nomination Committee & Board Recommendations	Recommended
Independency Status	Independent/ Non-executive
Attendance Percentage (for re-election)	Attended 100% of Board of Directors' meetings last year





Mr. Rashid Nasser Al Kaabi

Nationality	Qatari
Qualification	Bachelor's degree in law from Beirut Arab University
Experience	Over 25 years of experience in leading investments such as Industrial, Hotels, hospitality real estate, funding, Trading and insurance.
Board membership	 GFH Financial Group - Board member Al Sraiya Holding Group - Vice Chairman and Shareholder Arab - Belgian - Luxembourg Chamber of Commerce "ABLCC" - Board member Bank Audi Qatar - Board member "QIIB" - Vice chairman Inma Holding - Chairman Musheireb Properties Real Estate - Board member Qatar Islamic Insurance Company "QIIC" - Board member Qatar Chamber of Commerce & Industry - Board member Union of Arab Chambers "UAC" - Board member Q Invest - Board member
Nomination Committee & Board Recommendations	Recommended
Independency Status	Non-executive
Attendance Percentage (for re-election)	Attended 100% of Board of Directors' meetings last year





Mr. Darwish Abdulla Alketbi

Nationality	Emirati
Qualification	Bachelor of Science Degree in Finance - Zayed University in Abu Dhabi, UAE.
Experience	 Currently Investment & Portfolio Manager at Darwish Ahmed & Sons Co. L.L.C in Abu Dhabi, UAE. Vast experience in managing investments, real estate, corporate finance and treasury
Board membership	 GFH Financial Group- Board member Union Properties PJSC- Board Member
Nomination Committee & Board Recommendations	Recommended
Independency Status	Independent/ Non-executive
Attendance Percentage (for re-election)	Attended 100% of Board of Directors' meetings last year





Mr. Yousif Abdulla Taqi

Nationality	Bahraini
Qualification	Bachelor's degrees in accounting from Husson University, USA
Experience	Over 35 years of experience in Banking Sector, Auditing, and Advisory. He held various positions such as: • Al Salam Bank Bahrain - CEO (2018 - 2006) • Kuwait Finance House - Deputy General Manager (2006 - 2003) • Ernst & Young Bahrain - Partner (2003 - 1983)
Board membership	 GFH Financial Group B.S.C Board Member BAPCO Refining - Board Member Osool Assets Management B.S.C Board Member
Nomination Committee & Board Recommendations	Recommended
Independency Status	Independent/ Non-executive
Attendance Percentage (for re-election)	Attended 100% of Board of Directors' meetings last year





Mr. Fawaz Talal Al Tamimi

Nationality	Saudi
Qualification	Bachelor's degrees in business administration, California State university in Los Angeles, USA.
Experience	Over 24 years of experience Building and construction trading manufacturing operations maintenance and retail
Board membership	 GFH Financial Group - Board member Tamimi Market - Chairman Tamimi Energy - Chairman Kingdom Holding - Board Member NTT Data Saudi Arabia Board Member Gulf Islamic Investment LLC - Board Member Specialized Industrial Casting Company - Board Member TAFGA Contracting - Chairman
Nomination Committee & Board Recommendations	Recommended
Independency Status	Independent/ Non-executive
Attendance Percentage (for re-election)	Attended 80% of Board of Directors' meetings last year





Mr. Abdulaziz Abdulhamid Al Bassam

Nationality	Saudi
Qualification	 Bachelor's in Economic and Business Administration from Northeastern University – Boston, Massachusetts Master's degree in business administration, Harvard Business School, USA Chartered financial analyst
Experience	 Currently the CEO and Chief Investment Officer of Al Jomaih Holding Co. (Since 2023) and Co-founder & CEO of Oasis Capital (Since 2016). Over 17 years of experience in Investment and Business Management Sector. He held various position such us: AIMS Investments - CEO (2023 - 2019) Oasis Capital - CEO (2019 - 2017) Jadwa Advisory - Investment Advisor (2019 - 2018) Aramco - Portfolio Manager - (2015 - 2007)
Board membership	 Beech Holding Investments - Board Member ANB Capital - Board Member Al Lujain Company - Board Member Al Jomaih Energy and Water Co. Ltd Board Member Pergola Investments - Board Member
Nomination Committee & Board Recommendations	Recommended
Independency Status	Independent/ Non-executive





Mr. Abdulla Jehad Al Zain

Nationality	Bahraini
Qualification	Bachelor's in Business Administration from Hult International Business School - UK
Experience	 Currently CEO of Infinity Capital (Since 2010) and the General Director of The Office of His Majesty's Representative for Humanitarian Works and Youth Affairs, Bahrain (Since 2020). Over 20 years of experience in wealth and Business Management
Board membership	 Bapco Refining - Chairman Bapco Energies - Board Member Infinity Capital W.L.L Board Member Al Sorouh Management Company W.L.L Board Member Victorious W.L.L Board Member Forever W.L.L Board Member Avilly W.L.L Board Member Vandik W.L.L Board Member
Nomination Committee & Board Recommendations	Recommended
Independency Status	Independent/ Non-executive





H.H. Shaikha Minwa Bint Ali Bin Khalifa Al Khalifa

Nationality	Bahraini
Qualification	Bachelor's degree of Arts, Business Management (Marketing) from the University of Westminster.
Experience	 Founder of Saynario Company. Over 9 years of experience in the Content Creator Sector.
Board membership	Global Express Company – Vice Chairman
Nomination Committee & Board Recommendations	Recommended
Independency Status	Independent/ Non-executive





Dr. Dhafer Rashed Al-Jalahma

Nationality	Bahraini
Qualification	 Ph.D. in Management of Technology, Vanderbilt University USA Master's degrees in system engineering from Naval Postgraduate School, USA Master's degrees in electronic engineering from Naval Postgraduate School, USA Bachelor's degree in electrical & electronic engineering from Plymouth university, England
Experience	 Over 38 years of experience in Oil & Gas Sector, Military Sector, Housing, and Business Administration Advisory. He held various positions such us: Nogaholding - Chief Operating Officer (2021 - 2019) Nogaholding - Acting Chief Executive (2019 - 2016) Nogaholding - Advisor (2016 - 2011) Ministry of Housing - Undersecretary (2010 - 2008) Gulf International Bank "GIB" - Vice President, Policy and Staff Development (2008 - 2007) Gulf Aluminum Rolling Mill Company («GARMCO») - Director, Business Development (2007 - 2005)
Board membership	-
Nomination Committee & Board Recommendations	Recommended
Independency Status	Independent/ Non-executive





Mrs. Shaima Tohami Abdulmutaleb

Nationality	Bahraini
Qualification	 Master's degrees in business administration from University of Bahrain Bachelor's degrees in Accounting from University of Bahrain.
Experience	Over 25 years of experience in Banking sector. She held various position such us: Bank ABC - Head of Credit Support (2021 - 2017) Bank ABC - Remedial Loans Manager (2016 - 1998)
Board membership	-
Nomination Committee & Board Recommendations	Recommended
Independency Status	Independent/ Non-executive





Dr. Nasser Salah Boresli

Nationality	Kuwaiti
Qualification	 Ph.D in Islamic Banking and Finance from International Islamic University Malaysia Masters Degrees in Business Adminstration from Gulf University for Science and Technology from Kuwait Bachelors degrees in Islamic Finance from Kuwait university
Experience	 Currently Advisor for Insurance Regulatory Unit and Advisory for Reconnaissance Research Institute Over 15 years of experience in Compliance and Governance in the Banking Sector. He held various positions such us: Kuwait Investment Authority – Advisor (April 2023 - July 2023) AL Imtiaz Investment Group - Head of Compliance & AMML – Assistant Vice President (September 2021 - October 2021) Kuwait Finance House – Compliance Assistant Manager (2021 - 2019) Warba Bank – Compliance Manager (2019 - 2016) Central Bank of Kuwait - Banking Supervisor (2016 - 2009)
Board membership	 Etoile company for perfumes and cosmetics – Board Member International Governance & Supervision Center - Board Member
Nomination Committee & Board Recommendations	Recommended
Independency Status	Independent/ Non-executive





Mr. Sushil Kumar Rajmal Jain

Nationality	Indian
Qualification	Bachelor's degrees in commerce – from the University of Rajasthan, India
Experience	 Currently Managing Director at Greenfield Consultants (Since 2020) Over 23 of experience in advisory, reinsurance, accounting, Islamic investment, finance, real estate and property management. He held various positions such as: Bin Faqeeh Real Estate Group - Director Finance and Administration (2016 2020 -) Greenarchers LLC - Advisor to the Board of Directors and Chief Financial Officer (2016 - 2012) Inovest BSC - Investments and Chief Financial Officer (2012 - 2008) TAIB Bank - Chief Financial Officer (2008 - 2007) International Investment Bank Bahrain - Head of Risk Management (2004 2007 -) Arab Financial Services "AFS" - Head of Finance and Investments (- 1999 2004) Arab Insurance Group "ARIG" - Manager Corporate Finance (1999 - 1997)
Board membership	-
Nomination Committee & Board Recommendations	Recommended
Independency Status	Independent/ Non-executive





Mr. Khalid Abdulla Hashim

Nationality	Bahraini
Qualification	Bachelor's degree in business management - International Business, university of Queensland in Australia
Experience	 Currently the CEO of Life Global W.L.L. (Since 2015) Over 10 years of experience in overseeing operations in design and construction, food & beverage, hospitality, industry, education and sports & entertainment sectors
Board membership	-
Nomination Committee & Board Recommendations	Recommended
Independency Status	Independent/ Non-executive





Mr. Mahmood Abdulameer Radhi

Nationality	Bahraini
Qualification	 Master's degrees in business administration from University of South Wales – UK. Bachelor's degrees in business management from University of Bahrain
Experience	 Currently the Managing Director of Bahrain & G at Beacon FinTrain (Since 2022) Over 10 years of experience in the fields of training, consulting, Islamic banking, and investment banks (treasury department)
Board membership	-
Nomination Committee & Board Recommendations	Recommended
Independency Status	Independent/ Non-executive





Ms. Muneera Salem AlBuainain

Nationality	Bahraini
Qualification	 Master of Business Administration in eCommerce from AMA International University Bachelor's degree in computer science, AMA International University
Experience	 Currently is the Head of Land Transport at the Ministry of Transport and Communications Over 10 years of experience in the fields of education and government transportation at the Ministry of Transport and Communications
Board membership	-
Nomination Committee & Board Recommendations	Recommended
Independency Status	Independent/ Non-executive




Mr. Abdulmohsen Rashed Abdulrahman Alrashed

Nationality	Saudi
Qualification	Bachelor's degrees in business administration from Seattle University - USA
Experience	 Currently the Managing Partner of Alrashed Group (Since 1982) Over 40 year of experience in the field of real estate and Investments
Board membership	 Rashed Al-Rashed & Sons Company - Board member. Mada Alsharqiah Real Estate Development Co - Chairman. Alyamama Investment and Real Estate Development Co - Chairman. Al Shifa Medical Company - Chairman. Synthomer Middle East - Chairman. Jenan Real Estate Company - Chairman. Siyaha International Company - Chairman
Nomination Committee & Board Recommendations	Recommended
Independency Status	Independent/ Non-executive



Any recent issues in accordance with Article (207) of the Commercial Companies Law.





GFH Financial Group B.S.C.

P.O.Box: 10006. Manama. Kingdom of Bahrain

(T)·+973 17538538

(F): +973 17540006

Fmail info@gfh.com

Website: www.gfh.com